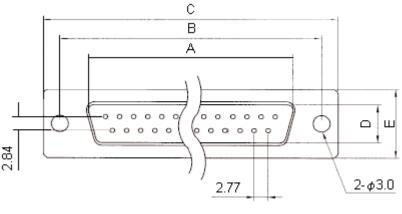
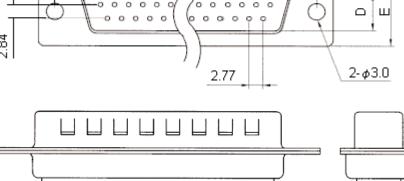



PART NO.

5502 Series

REVISIONS								
ECN #	REV	DESCRIPTION	DRAWN	DATE	CHECKD	DATE	APPRVD	DATE
-	Α	RELEASED	Sahana	31/5/05	shashi	31/5/05	NK	14/6/05







50 Positions

Specifications:

Electrical Data:

Voltage Rating : 350V ac. **Current Rating** : 5A.

Dielectric Withstanding Voltage : 500V ac (RMS) for 1 minute. Insulation Resistance : Over $1000M\Omega$ Minimum. Contact Resistance : $5M\Omega$ Maximum at 1A. **Operating Temperature** : -40°C to +100°C.

Material:

: PBT +30% Glass Fibre. Insulator

Pin Contacts : Brass gold plated.

Shell : Steel, SPCC Nickel Plated or Tin Plated.

Specification Table

Number of Ways	Α	В	C ±0.5	D	E	Туре	Part Number		
9	16.92	24.99	30.81				5502-09PA-01		
15	25.25	33.32	39.14	0.20	12.50	Plug	5502-15PA-01		
25	38.96	47.04	53.04	8.38			5502-25PA-01		
37	55.42	63.50	69.32	32					
50	52.81	61.11	66.93	11.07	15.37		5502-50PA-01		

Order Multiple = 10

Dimensions: Millimetres

This data sheet and its contents (the "Information") belong to the Premier Farnell Group (the "Group") or are licensed to it. No licence is granted for the use of it other than for information purposes in connection with the products to which it relates. No licence of any intellectual property rights is granted. The Information is subject to change without notice and replaces all data sheets previously supplied. The Information supplied is believed to be accurate but the Group assumes no responsibility for its accuracy or completeness, any error in or omission from it or for any use made of it. Users of this data sheet should check for themselves the Information and the suitability of the products for their purpose and not make any assumptions based on information included or omitted. Liability for loss or damage resulting from any reliance on the Information or use of it (including liability resulting from negligence or where the Group was aware of the possibility of such loss or damage arising) is excluded. This will not operate to limit or restrict the Group's liability for death or personal injury resulting from its negligence. MULTICOMP is the registered trademark of the Group. © Premier Famell plc 2004.

TOLERANCES:

UNLESS OTHERWISE SPECIFIED, **DIMENSIONS ARE** FOR REFERENCE PURPOSES ONLY.

DRAWN BY:	DATE:
Sahana	31/05/05
CHECKED BY:	DATE:
shashi	31/05/05
APPROVED BY:	DATE:
NK	14/06/05

DRAWING TITLE:

D-Sub Standard DIP PCB Machine PIN - Connectors

SIZE A	DWG NO.	M100000018		TRONIC FIL 65_DWG	.E		REV	,
SCAL	E: NTS	U.O.M.: mm	•	SHEET:	1	OF	2	



PART NO.

5502 Series

REVISIONS				·	·			
ECN #	REV	DESCRIPTION	DRAWN	DATE	CHECKD	DATE	APPRVD	DATE
-	Α	RELEASED	Sahana	31/5/05	shashi	31/5/05	NK	14/6/05

Notes:

International Sales Offices:

AUSTRALIA - Farnell InOne

Tel No: ++ 61 2 9645 8888

AUSTRIA - Farnell InOne

Tel No: ++ 43 662 2180 680

Fax No: ++ 43 662 2180 670

Fax No: ++ 61 2 9644 7898

HONG KONG -

GERMANY - Farnell InOne

Fax No: ++ 49 89 613 59 01

Tel No: ++ 353 1 830 9277

Fax No: ++ 353 1 830 9016

Tel No: ++ 39 02 93 995 200

Fax No: ++ 39 02 93 995 300

Tel No: ++ 60 3 7873 8000

Fax No: ++ 60 3 7873 7000

NETHERLANDS - Farnell InOne

NEW ZEALAND - Farnell InOne

Tel No: ++ 31 30 241 7373

Fax No: ++ 31 30 241 7333

NORWAY - Farnell InOne Tel No: ++ 45 44 53 66 66

Fax No: ++ 45 44 53 66 02

PORTUGAL - Farnell InOne

ITALY - Farnell InOne

Farnell-Newark InOne

MALAYSIA -

Tel No: ++ 49 89 61 39 39 39

Farnell-Newark InOne Tel No: ++ 852 2268 9888 Fax No: ++ 852 2268 9899

BELGIUM - Farnell InOne IRELAND - Farnell InOne

Tel No: ++ 32 3 475 2810 Fax No: ++ 32 3 227 3648

BRAZIL - Farnell-Newark InOne Tel No: ++ 55 11 4066 9400

Fax No: ++ 55 11 4066 9410

CHINA - Farnell-Newark InOne Tel No: ++86 10 6238 5152

Fax No: ++86 10 6238 5022

DENMARK - Farnell InOne Tel No: ++ 45 44 53 66 44 Fax No: ++ 45 44 53 66 06

ESTONIA - Farnell InOne

Tel No: ++ 358 9 560 7780 Fax No: ++ 358 9 345 5411

FINLAND - Farnell InOne Tel No: ++ 358 9 560 7780 Fax No: ++ 358 9 345 5411

FRANCE - Farnell InOne Tel No: ++ 33 474 68 99 99 Fax No: ++ 33 474 68 99 90

> EXPORT - Farnell InOne Tel No: ++ 44 8701 200 208 Fax No: ++ 44 8701 200 209

> > U.O.M.: mm

For enquiries from all other markets

SINGAPORE -

Farnell-Newark InOne Tel No: ++ 65 6788 0200 Fax No: ++ 65 6788 0300

SPAIN - Farnell InOne

Tel No: ++ 34 93 475 8805 Fax No: ++ 34 93 474 5107

SWEDEN - Farnell InOne

Tel No: ++ 46 8 730 50 00 Fax No: ++ 46 8 83 52 62

SWITZERLAND - Farnell InOne

Tel No: ++ 41 1 204 64 64 Fax No: ++ 41 1 204 64 54

UK - Farnell InOne

Tel No: ++ 44 8701 200 200 Fax No: ++ 44 8701 200 201

UK - BuckHickman InOne

++ 44 8450 510 150 ++ 44 8450 510 130

UK-CPC

Tel No: ++ 64 9 357 0646 ++ 44 8701 202 530 Fax No: ++ 64 9 357 0656 ++ 44 8701 202 531

Tel No: ++ 34 93 475 8804 Fax No: ++ 34 93 474 5288

http://www.farnellinone.com

http://www.buckhickmaninone.com

http://www.cpc.co.uk

This data sheet and its contents (the "Information") belong to the Premier Farnell Group (the "Group") or are licensed to it. No licence is granted for the use of it other than for information purposes in connection with the products to which it relates. No licence of any intellectual property rights is granted. The Information is subject to change with out notice and replaces all data sheets previously supplied. The Information supplied is believed to be accurate but the Group assumes no responsibility for its accuracy or completeness, any error in or omission from it or for any use made of it. Users of this data sheet should check for themselves the Information and the suitability of the products for their purpose and not make any assumptions based on information included or omitted. Liability for loss or damage resulting from any reliance on the Information or use of it (including liability resulting from negligence or where the Group was aware of the possibility of such loss or damage arising) is excluded. This will not operate to limit or restrict the Group's liability for death or personal injury resulting from its negligence.

MULTICOMP is the registered trademark of the Group. © Premier Farnell plc 2004.

UNLESS OTHERWISE SPECIFIED, **DIMENSIONS ARE** FOR REFERENCE PURPOSES ONLY.

TOLERANCES:

DRAWN BY:	DATE:
Sahana	31/05/05
CHECKED BY:	DATE:
shashi	31/05/05
APPROVED BY:	DATE:
NK	14/06/05

DRAWING TITLE:

SCALE: NTS

D-Sub Standard DIP PCB Machine PIN

SIZE DWG NO. M100000018 ELECTRONIC FILE 33065 DWG

> SHEET: 2 OF 2

REV