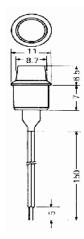


# **Model 101 Modular Assembly**

Model 101 Indicator Light assemblies are a modular concept that provides low cost and great versatility. These lights mount by means of a rubber bushing snapped into a 9 mm diameter panel cutout. There is no need for nuts or washers. Incandescent, neon, green glow, and LED light sources are available. All fit directly into the bushing. All color selections of lens assemblies are slipped in from the top. The 100 model's great advantage is that the lens assembly may be mounted independently from the light source and mated in the final assembly stage. Lens' colors or light sources may be interchanged at any time.

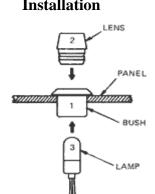
### **Package Dimensions**

#### Installation

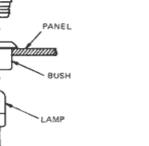


Model 101

## **Light Sources**



9 mm panel hole





101-R

# Lens / Bushing

101 series – Top Hat Style
101-B Blue
101-C Clear
101-G Green
101-R Red
101-W White
101-Y Yellow

Lamp No.	Туре	Voltage	Max Current mA	Avg. Life Hours	Lead Colors
F606	Incandescent	5-6.3V	50	20,000	White/White
F614	Incandescent	12-14V	80	30,000	Red/White
F628	Incandescent	24-28V	40	30,000	Brown/White
G5115	Green Glow	100-120VAC	1.5	10,000	Green/Green
G5240	Green Glow	220-240VAC	1.5	10,000	Blue/Blue
L617GL	Green LED	1.9 TYP	10		Red - anode Black-cathode
L617RL	Red LED	2.0 TYP	10		
L617YL	Yellow LED	1.9 TYP	10		
N5115	Neon	100-120VAC	1.5	10,000	Gray/Gray
N5240	Neon	220-240VAC	1.5	10,000	Blue/Blue

