SERIES 62C

Concentric Shaft

FEATURES

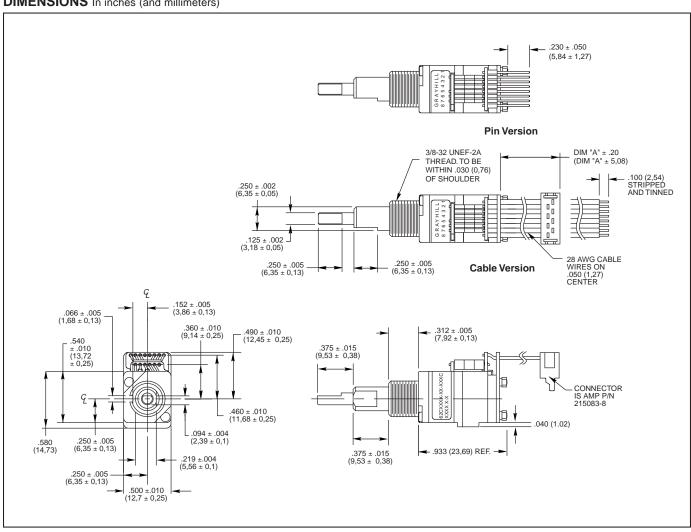
- Economical Size
- Combined Functionality
- Optically Coupled for More than a Million Cycles of Operations
- Optional Integral Pushbutton
- Compatible with CMOS, TTL, and HCMOS
- Available with 12, 16, 24, and 32 Detent Positions for Each Code Section
- Choices of Cable Length and Terminations
- Available in 3.3 Volt Input. (Contact Grayhill for details)



• Used to Set Radio Frequency, Drill Depth, RPM, Menu Selection, Parameter Selection for Patient Monitoring Devices, etc.

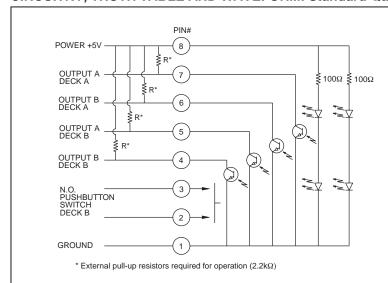


DIMENSIONS In inches (and millimeters)



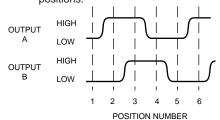


CIRCUITRY, TRUTH TABLE AND WAVEFORM: Standard Quadrature 2-Bit Code



Г	Clockwise Rotation		
	Position	Output A	Output B
Г	1		
	2	•	
Γ	3	•	•
	4		•

Indicates logic high; blank indicates logic low. Code repeats every 4 positions.



SPECIFICATIONS

Pushbutton Switch Ratings

Rating: 5 Vdc, 10 mA, resistive

Contact Resistance: less than 10 ohms (TTL

or CMOS compatible)

Voltage Breakdown: 250 Vac between mutually

insulated parts

Contact Bounce: less than 4 mS at make, less

than 10 mS at break

Actuation Life: 3,000,000 operations Actuation Force: 1000 ± 300 grams

Encoder Ratings

Coding: 2-bit quadrature coded output

Operating Voltage: 5 ± .25 Vdc

Supply Current: 50 mA maximum at 5 Vdc

Logic High: 3.8V minimum Logic Low: 0.8V maximum

Logic Rise and Fall Times: less than 30 mS

Operating Torque: 2.0 in-oz \pm 1.4 in-oz

initially

Rotational Life: more than 1,000,000 cycles of operation (1 cycle = 360° rotation and return)

Shaft Push Out Force: 45 lbs minimum Mounting Torque: 15 in-lbs maximum Operating Speed: 100 RPM maximum Axial Shaft Play: .010 maximum for each

shaft

Environmental Ratings

Operating Temperature Range: -40°C to 85°C Storage Temperature Range: -55°C to 100°C Relative Humidity: 90-95% at 40°C for 96

hours

Vibration Resistance: Harmonic motion with amplitude of 15g, within a varied 10 to 2000 Hz frequency for 12 hours per MIL-STD-202,

Method 204

Shock Resistance: Test 1: Tested at 100g for 6 mS, half sine, 12.3 ft/s Test 2: 100g for

6 mS, sawtooth, 9.7 ft/s

Materials and Finishes

Bushing: Zinc casting Shaft: Aluminum

Shaft Retaining Ring: Stainless steel

Detent Spring: Stainless steel Printed Circuit Board: NEMA grade FR-4

Terminals: Brass, tin-plated

Mounting Hardware: One brass, nickel-plated nut and lockwasher supplied with each switch. (Nut is 0.094 inches thick by 0.562 inches

across flats)

Rotor: Thermoplastic

Code Housing: Reinforced thermoplastic Pushbutton Dome: Stainless steel Pushbutton Housing: Thermoplastic Pushbutton Contact: Brass, nickel-plated Dome Retaining Disk: Thermoplastic

Strain Relief: Stainless steel

Cable: 28 AWG, stranded/top coated wire,

PVC coated on .050 centers

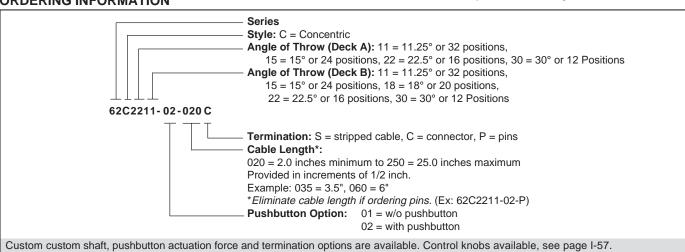
(cable version only)

Header Pins: Phosphor bronze, tin-plated

Insulator: Glass-filled polyester

Spacer: Zinc casting

ORDERING INFORMATION



Available from your local Grayhill Distributor. For prices and discounts, contact a local Sales Office, an authorized local Distributor or Grayhill.

Grayhill, Inc. • 561 Hillgrove Avenue • LaGrange, Illinois 60525-5997 • USA • Phone: 708-354-1040 • Fax: 708-354-2820 • www.grayhill.com