V Series Power & Line Voltage Select Slide Switches

Features/Benefits

- Ratings up to 10 AMPS
- Snap-in panel and PC mounting
- · Actuators with screwdriver slot
- Quick connect terminals available
- RoHS compliant

Typical Applications

Appliances







Specifications

CONTACT RATING: 10.1 AMPS @ 125 V AC; 4 AMPS @ 28 V DC; 5 AMPS @ 250 V AC (UL/CSA). 2.0 (0.5) AMPS @ 250 V AC, T85 (VDE).

ELECTRICAL LIFE: 10,000 make-and-break cycles at full load.

CONTACT RESISTANCE: Below 10 m Ω typ. initial

@ 2-4 V DC, 100 mA.

INSULATION RESISTANCE: $10^9 \Omega$ min.

DIELECTRIC STRENGTH: 1,000 Vrms min. @ sea level.

OPERATING TEMPERATURE: -30°C to +85°C.

NOTE: Any models supplied with Q, B or G contact material are RoHS compliant.

NOTE: Specifications and materials listed above are for switches with standard options For information on specific and custom switches, consult Customer Service Center.

Materials

HOUSING: 6/6 nylon (UL94V-2), black. TOP PLATE: 6/6 nylon (UL94V-2), black.

ACTUATOR: Glass filled polyester (UL94V-0), '01 and 02' styles, black (standard); '12, 13 and 14' styles, red (standard).

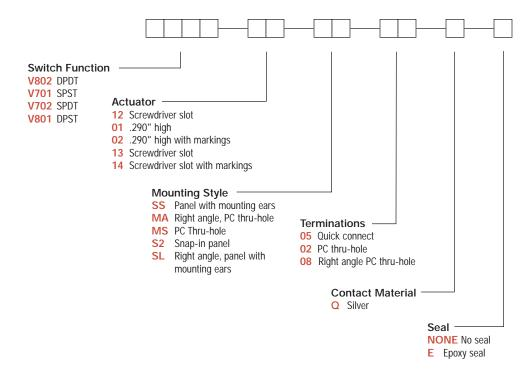
CONTACTS: Copper, silver plated. TERMINALS: Copper, silver plated.

CONTACT SPRING: Music wire or stainless steel.

TERMINAL SEAL: Epoxy.

Build-A-Switch

To order, simply select desired option from each category and place in the appropriate box. Available options are shown and described on pages J–34 through J–36. For additional options not shown in catalog, consult Customer Service Center.





Dimensions are shown: Inch (mm) Specifications and dimensions subject to change

Power & Line Voltage Select Slide Switches

SWITCH FUNCTION

NO. POLES	MODEL NO.	SWITCH FUNCTION	SCHEMATIC	AVAILABLE MOUNTING STYLES
SP	V701	SPST	1A 1	ALL
	V702	SPDT	1A 1 1B	ALL

All models • **%** • • with all options.

Contacts make on side actuator thrown.

NO. POLES	MODEL NO.	SWITCH FUNCTION	SCHEMATIC	AVAILABLE MOUNTING STYLES
DP	V801	DPST	1A 1	ALL
	V802	DPDT	1A 1 1B	ALL





Slide



01 .290" HIGH

02

ACTUATOR

.290" HIGH WITH MARKINGS



SCREWDRIVER SLOT NO MARKING

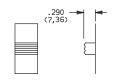


SCREWDRIVER SLOT WITH MARKINGS

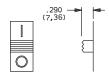




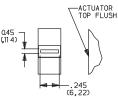




Actuator color is black.



markings are reversed on V702 and V802 models. Actuator color is black with white markings (std.).



Actuator color is red.



Markings are reversed on V702 and V802 models. **Note:** Orientation of Actuator color is red with actuator markings white markings (std.).



and terminals.

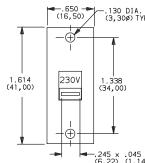
MOUNTING STYLE

SS

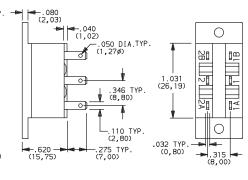
PANEL WITH MOUNTING EARS



DPDT



-.245 x .045 (6,22) (1,14)



PANEL MOUNTING 1.338 .410 (10,40) -.140 DIA. (3,56ø) TYP.

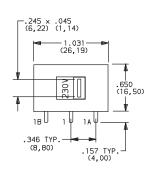
AVAILABLE WITH: Models: All. Terminations: 02 and 05

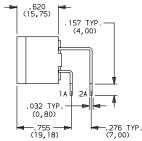
MA

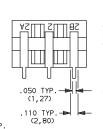
RIGHT ANGLE, PC THRU-HOLE



V80212MA08Q Horizontal Actuation



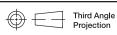




AVAILABLE WITH: Models: All Terminations: 08 PC MOUNTING

PC mount, side actuated. For mounting information, see TERMINATIONS section, page J-35.





Dimensions are shown: Inch (mm) Specifications and dimensions subject to change



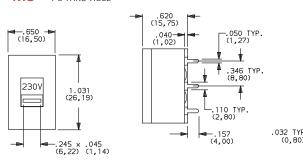
V Series Power & Line Voltage Select Slide Switches

MOUNTING STYLE ----

8-

₽₹

MS PC THRU-HOLE



AVAILABLE WITH:

All models with 02 terminations

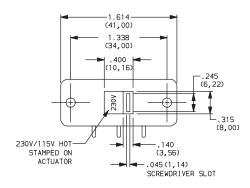
PC MOUNTING

PC mount, top actuated. For mounting information, see TERMINATIONS section, page J-35.

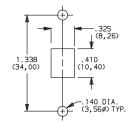


V80212MS02Q **DPDT**

SL RIGHT ANGLE PANEL WITH MOUNTING EARS



PANEL MOUNTING

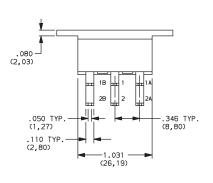


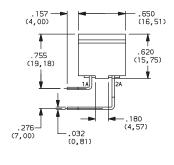
AVAILABLE WITH:

All models with 08 terminations

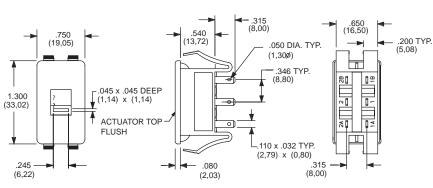


V80213SL08Q Horizontal Actuation **DPDT**

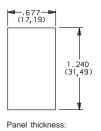




\$2 SNAP-IN PANEL MOUNT



PANEL MOUNTING



Panel thickness: .020-.200 THK. (0,50)(5,08)

AVAILABLE WITH:

All models with 02 & 05 terminations



DPDT



Third Angle Projection

Dimensions are shown: Inch (mm) Specifications and dimensions subject to change



V Series

Power & Line Voltage Select Slide Switches

TERMINATIONS 05 80 QUICK CONNECT PC THRU-HOLE PC THRU-HOLE .032 THK. Fits .110 in. quick connector. Not available with 'MS, SS or S2' mounting styles. PC MOUNTING PC MOUNTING .315-.073 DIA. TYP. (1,85¢) .073 DIA. TYP. (1,85ø) MS, SS Mounting Styles. MA, SL Mounting Styles.

CONTACT MATERIAL

OPTION CODE	CONTACT MATERIAL	RATINGS	
Q	SILVER ¹	POWER	10.1 AMPS @ 125 V AC; 4 AMPS @ 28 V DC; 5 AMPS @ 250 V AC (UL/CSA); 2.0 (0.5) AMPS @ 250 V AC, T85 (VDE).

^{*} Note: See Technical Data section of this catalog for RoHS compliant and compatible definitions and specifications.

¹ CONTACTS & TERMINALS: Copper, silver plated (standard with all termination options).

All models • All • with all options. V70X and V80X models • All • 🛳 .



NOTE: Any models supplied with Q contact material are RoHS compliant.

SEAL ----NONE EPOXY SEAL

