## Honeywell

# **MR/MRS Series**

# Miniature/Subminiature Rocker Switches

#### **DESCRIPTION**

Honeywell's new Miniature and Subminiature Rocker switches offer a variety of aesthetic and functional options ranging from circuit configurations to AC and DC ratings. They feature industry standard dimensions, an easy snap-in mounting method, and offer one or two pole switches in numerous single throw and double throw maintained and momentary circuits.

# MINIATURE SUB-MINIATURE

#### **FEATURES**

#### **MINIATURE (MR SERIES)**

- Expected electrical life 50,000 cycles
- Expected mechanical life 100,000 cycles
- UL recognised and CSA certified
- · Choice of actuator colours
- One or two pole circuitry options
- Operating temperature 0 °C to 85 °C (32 °F to 185 °F)
- LED and neon lamp illumination options

#### **SUBMINIATURE (MRS SERIES)**

- Expected electrical life 50,000 cycles momentary; 100,000 cycles maintained
- Expected mechanical life 100,000 cycles
- UL recognised and CSA certified
- One pole circuitry
- Operating temperature 0 °C to 85 °C (32 °F to 185 °F)

#### POTENTIAL APPLICATIONS

#### MINIATURE (MR SERIES)

- Appliance industry
- Food service industry
- Transportation industry
- General purpose

#### **SUBMINIATURE (MRS SERIES)**

- Appliance industry
- Power supplies
- Audio-visual
- Telecom

## **MR Series**

## Miniature Rocker Switches

#### **DESCRIPTION**

The MR Series illuminated and non-illuminated miniature rocker switches are intended to meet the needs of a wide variety of industries and applications. The silver-alloy contacts will handle a range of electrical loads. The illuminated products offer LED or neon style lamps.

#### **FEATURES**

- Expected electrical life 50,000 cycles
- Expected mechanical life 100,000 cycles
- UL recognised and CSA certified
- · Choice of actuator colours
- One or two pole circuitry options
- Operating temperature 0 °C to 85 °C (32 °F to 185 °F)
- LED and neon lamp illumination options

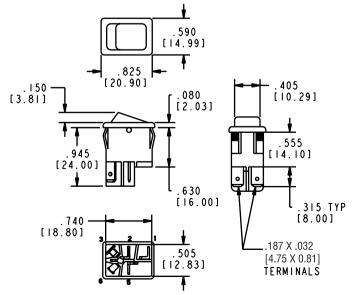
#### POTENTIAL APPLICATIONS

- Appliance industry
- Food service industry
- Transportation industry
- General purpose

#### **OPERATING CHARACTERISTICS**

Electrical life	50,000 cycles
Mechanical life	100,000 cycles
Operating temperature	0 °C to 85 °C (32 °F to 185 °F)
Dielectric strength UL/CSA	1000 V
Termination	0.187 in x 0.032 in
	[4,75 mm x 0,81 mm] tab (QC)

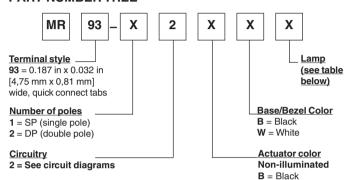
#### MOUNTING DRAWINGS, FOR REFERENCE ONLY



PANEL CUTOUT (see page 3)



#### **PART NUMBER TREE**



Code	Lamp	Rating
		8 A, 250 Vac
N	Non-Illuminated	12 A, 125 Vac
		½ HP, 125-250 Vac
		UL, CSA
1	Unballasted LED	N/A
2	6 V LED	12 A, 6 V
3	12 V LED	12 A, 12 V
4	24 V LED	12 A, 24 V
A	6 V Incandescent	12 A, 6 V
С	12 V Incandescent	12 A, 12 V
E	18 V Incandescent	12 A, 18 V
Н	24 V Incandescent	12 A, 24 V
J	125 V Neon	12 A, 125 Vac
		UL, CSA
K	250 V Neon	8 A, 250 Vac
		UL, CSA

NOTE
Not all permutations
are available. Contact
Honeywell for more
information.

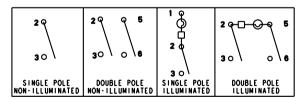
W = White

1 = Clear Amber

incandescent lamps) **4** = Clear Green **5** = Clear

2 = Clear Red 3 = Clear Blue (only available with

#### **CIRCUIT DIAGRAMS**



#### **ORDER GUIDE**

Description	Listing
Non-illuminated	MR93-12BBN
Non-illuminated	MR93-22BBN
Illuminated	MR93-122B3
Illuminated	MR93-124B3
Illuminated	MR93-222B3
Illuminated	MR93-224B3
Illuminated	MR93-122BJ
Illuminated	MR93-121BK
Illuminated	MR93-221B4

## **MRS Series**

## Subminiature Rocker Switches

#### **DESCRIPTION**

The MRS Series non-illuminated subminiature rocker switches are often ideal for applications where there is restricted space behind the panel. It fits in a standard rectangular cutout and is designed to fit easily and securely. The snap action contacts provide the user with a crisp, positive response. A variety of circuitry choices will appeal to many industry segments.

#### **FEATURES**

- Expected electrical life 50,000 cycles momentary;
   100,000 cycles maintained
- Expected mechanical life 100,000 cycles
- UL recognised and CSA certified
- One pole circuitry
- Operating temperature 0 °C to 85 °C (32 °F to 185 °F)

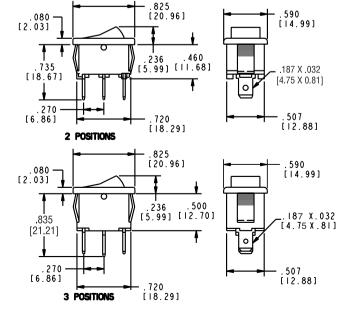
#### POTENTIAL APPLICATIONS

- Appliance industry
- Power supplies
- Audio-visual
- Telecom

#### **OPERATING CHARACTERISTICS**

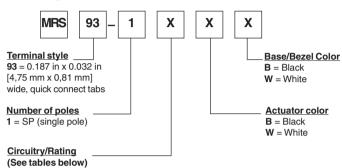
Electrical life	50,000 cycles momentary;	
	100,000 cycles maintained	
Mechanical life	100,000 cycles	
Operating temperature	0 °C to 85 °C (32 °F to 185 °F)	
Dielectric strength UL/CSA	1000 V	
Termination	0.187 in x 0.032 in	
	[4,75 mm x 0,81 mm] tab (QC)	

#### MOUNTING DRAWINGS, FOR REFERENCE ONLY





#### **PART NUMBER TREE**



	CIRCUIT M			
Code	Position 3	Position 2	Position 1	Electrical
	(1&2)		(2&3)	Rating
1	ON	OFF	ON	2
2	OFF	NONE	ON	1
3	ON	NONE	ON	1
4	(OFF)	NONE	ON	3
5	(((()))	OFF	ON	2

7	(ON)	OFF	(ON)	2
8	(ON)	NONE	ON	3
Note: ( ) denotes momentary action				

(ON)

NONE

ELECTRICAL RATINGS		
(UL/CSA)		
	10 A, 125 Vac	
1	10 A, 250 Vac	
	1/4 HP, 125-250 Vac	
2	8 A, 125-250 Vac	
	1/4 HP, 125-250 Vac	
	12 A, 125 Vac	
3	6A, 250 Vac	
	1/4 HP, 125-250 Vac	

NOTE

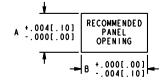
Not all permutations
are available. Contact
Honeywell for more
information.

#### **ORDER GUIDE**

OFF

Description	Listing
Non-illuminated	MRS93-12BB
Non-illuminated	MRS93-16BB
Non-illuminated	MRS93-14BB
Non-illuminated	MRS93-13BB
Non-illuminated	MRS93-18BB
Non-illuminated	MRS93-11BB
Non-illuminated	MRS93-15BB
Non-illuminated	MRS93-17BB

#### PANEL CUTOUT (MR/MRS SERIES)



PANEL THICKNESS	A	В
.030[.76]050[1.27]	.508[12.90]	.756[19.20]
.050[1.27]078[1.98]	.508[12.90]	.764[19.40]
.078[1.98]125[3.17]	.508[12.90]	.780[19.81]

# WARNING MISUSE OF DOCUMENTATION

- The information presented in this product sheet is for reference only.
   Do not use this document as a product installation guide.
- Complete installation, operation, and maintenance information is provided in the instructions supplied with each product.

Failure to comply with these instructions could result in death or serious injury.

# WARNING PERSONAL INJURY

DO NOT USE these products as safety or emergency stop devices or in any other application where failure of the product could result in personal injury. Failure to comply with these instructions could result in death or serious injury.

#### WARRANTY/REMEDY

Honeywell warrants goods of its manufacture as being free of defective materials and faulty workmanship. Honeywell's standard product warranty applies unless agreed to otherwise by Honeywell in writing; please refer to your order acknowledgement or consult your local sales office for specific warranty details. If warranted goods are returned to Honeywell during the period of coverage, Honeywell will repair or replace, at its option, without charge those items it finds defective. The foregoing is buyer's sole remedy and is in lieu of all warranties, expressed or implied, including those of merchantability and fitness for a particular purpose. In no event shall Honeywell be liable for consequential, special, or indirect damages.

While we provide application assistance personally, through our literature and the Honeywell web site, it is up to the customer to determine the suitability of the product in the application.

Specifications may change without notice. The information we supply is believed to be accurate and reliable as of this printing. However, we assume no responsibility for its use.

#### **SALES AND SERVICE**

Honeywell serves its customers through a worldwide network of sales offices, representatives and distributors. For application assistance, current specifications, pricing or name of the nearest Authorized Distributor, contact your local sales office or:

E-mail: info.sc@honeywell.com

Internet: www.honeywell.com/sensing

#### Phone and Fax:

Asia Pacific +65 6355-2828

+65 6445-3033 Fax

Europe +44 (0) 1698 481481

+44 (0) 1698 481676 Fax

Latin America +1-305-805-8188

+1-305-883-8257 Fax

USA/Canada +1-800-537-6945

+1-815-235-6847

+1-815-235-6545 Fax

#### **Automation and Control Solutions**

Sensing and Control Honeywell 1985 Douglas Drive North Golden Valley, MN 55422 www.honeywell.com/sensing

