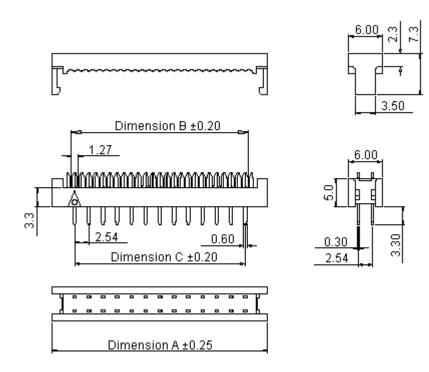


PART NO.

4403-20-LP-6

		REVISIONS						
ECN #	REV	DESCRIPTION	DRAWN	DATE	CHECKD	DATE	APPRVD	DATE
-	А	RELEASED	Geetha	24/4/08	Suresh	24/4/08	G. C	09/5/08



Current rating : 1.0A ac/dc. Voltage rating : 30V ac/dc. Maximum contact resistance : 20m ohm. Minimum insulation resistance : 1000M ohm.

Withstanding voltage : 500V ac for one minute. Operating temperature range : -40°C to +105°C.

**Material and Finish** 

**Specifications:** 

Insulator : High tempature plastic.

Contact : Copper alloy. Plating : Selective plated.

## **Engineering Dimension**

Circuits	Dimension A	Dimension B	Dimension C
20	30.85	24.13	22.86

Dimensions: Millimetres

Dimensions: Millimetres

This data sheet and its contents (the "Information") belong to the Premier Farnell Group (the "Group") or are licensed to it. No licence is granted for the use of it other than for information purposes in connection with the products to which it describes the information purposes in connection with the products to which it describes to No licence of any intellectual property rights is granted. The Information is subject to change to dut notice and replaces all data sheets previously supplied. The Information supplied is believed to be accurate but the Group assumes no responsibility for its accuracy or completeness, any error in or omission from it or for any use made of it. Users of this data sheet should check for themselves the Information and the suitability of the products for their purpose and not make any assumptions based on information included or omitted. Liability for loss or damage resulting from any reliance on the Information or use of it (including liability resulting from negligence or where the Group was aware of the possibility of such loss or damage arising) is excluded. This will not operate to limit or restrict the Group's liability for death or personal injury resulting from its negligence. SPC MULTICOMP is the registered trademark of the Group. © Premier Farnell pic 2008

TOLLKANGLS.	L
LINII ECC OTLIEDIMICE	Г
UNLESS OTHERWISE	Н
SPECIFIED,	ı
DIMENSIONS ARE	Г
FOR REFERENCE	H
PURPOSES ONLY.	L

DRAWN BY:	DATE:			
Geetha	24/04/08			
CHECKED BY:	DATE:			
Suresh	24/04/08			
APPROVED BY:	DATE:			
G.Cook	09/05/08			


:	DRAW	DRAWING TITLE:							
;	IDC Transition - 20 Way								
:	SIZE	DWG NO.		44.00000000	ELECTRONIC FILE			REV	
-	Α		ľ	M10000952	4401_	4_DWG		Α	
:	SCALE: NTS			U.O.M.: mm	SHEET: 1		OI	- 2	



4403-20-LP-6

		REVISIONS						
ECN #	REV	DESCRIPTION	DRAWN	DATE	CHECKD	DATE	APPRVD	DATE
-	- A RELEASED		Geetha	24/4/08	Suresh	24/4/08	G. C	09/5/08

## **Recommended PCB Layout**




Dimensions: Millimetres

## **Part Number Table**

Description	Part Number
Transition, IDC, 20 Way	4403-20-LP-6

## **Part Number Explanation:**



http://www.farnell.com

http://www.newark.com

http://www.cpc.co.uk

This data sheet and its contents (the "Information") belong to the Premier Farnell Group (the "Group") or are licensed to it. No licence is granted for the use of it other than for information purposes in connection with the products to which it relates. No licence of any intellectual property rights is granted. The Information is subject to change without notice and replaces all data sheets previously supplied. The Information supplied is believed to be accurate but the Group assumes no responsibility for its accuracy or completeness, any error in or omission from it or for any use made of it. Users of this state place for the beneater for the Information supplied. data sheet should check for themselves the Information and the suitability of the products for their purpose and not make any assumptions based on information included or omitted. Liability for loss or damage resulting from any reliance on the Information included or omitted. Liability for loss or damage resulting from any reliance on the Information or use of it (including liability resulting from negligence or where the Group was aware of the possibility of such loss or damage arising) is excluded. This will not operate to limit or restrict the Group's liability for death or personal injury resulting from its negligence. SPC MULTICOMP is the registered trademark of the Group. © Premier Farnell plc 2008.

UNLESS OTHERWISE SPECIFIED,
SPECIFIED,
DIMENSIONS ARE FOR REFERENCE
FOR REFERENCE
PURPOSES ONLY.

DRAWN BY:	DATE:
Geetha	24/04/08
CHECKED BY:	DATE:
Suresh	24/04/08
APPROVED BY:	DATE:
G.Cook	09/05/08

	DRAWI	ING TITLE:	IDC Transition	- 20	Way			
	size <b>A</b>	DWG NO.	M10000952	ELECTRONIC FILE 4401_4_DWG				REV A
SCALE: NTS		E: NTS	U.O.M.: mm		SHEET:	2	OF	- 2