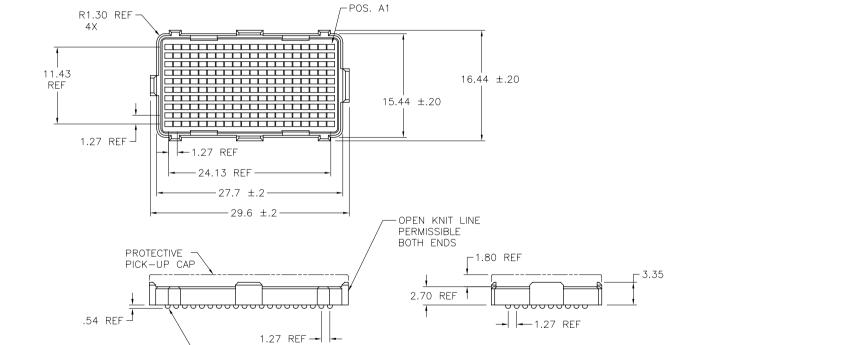


Ø.76 SOLDER BALLS 200X

FC
ø

		1 2	FClconnect.com
PRODUCT No.	PICK-UP CAP	CONTACT PLATING	SOLDER BALL
84517-001	YES	15u" (.38um) Au OVER Ni	SnPb
84517-001LF			SnAgCu LEAD FREE (5)6)
84517-101	YES	30u" (.76um) Au OVER Ni	SnPb
84517-101LF			SnAgCu LEAD FREE (5)6)
84517-201	YES	SEE NOTE 4.	SnPb
84517-201LF			SnAgCu LEAD FREE (5)6)



1.27 REF -		- 1.27 REF	.								
								[
		mat'l. cod	e _		surface ASME Y14.5	ASME		projection	product family	MEG-Array	
		ltr ecn	no dr	date	tolerances ur	nless otherwis		$\bigcirc \bigcirc \bigcirc$	title		
			10246 DRW 1949 DAI	12.19.01 8.15.02	angles 🚡	± X. ± XX.		MM	4.0n	nm RECPT. ASSY	
		B V20 C V03-	0680 DAI		0° ±2'	± XXX.		scale 1:1	10 X	20 = 200 POS.	
			0940 VS			AUGHEN	9.9.99		dwg no	sheet 1 of 3	size
			-1071 DAI			.SPINK	9.9.99	FCI		84517	A4
		F V06-	-0560 LP	7/14/06		.SPINK .SPINK	9.9.99		type	CUSTOMER Drav	vina
		sheet	revision	FF	F	.SPIINK	9.9.99				B
		index	sheet	1 2	3						
1	2						7				4
	2			F	PDM:	Rev:F		STATUS	eleased	Printed: Jul 31,	2006

3 |

А

В

form: A4mmXLc



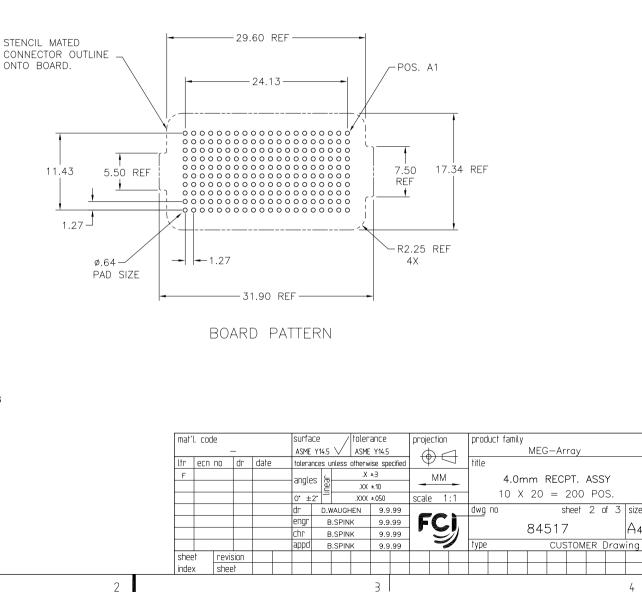
NOTES:

- (1.) MAT'L
 - HOUSING: LCP CONTACT: COPPER ALLOY
 - PLATING CONTACT: (SEE TABLE ON SHEET1) SOLDER BALL: (SEE TABLE ON SHEET1) EUTECTIC SnPb OR LEAD FREE 95.5Sn/4Ag/0.5Cu
- 2. OVERALL BOARD-TO-BOARD STACK HEIGHTS AVAILABLE USING THIS CONNECTOR (84517):

MATED HEIGHT	WITH PLUG P/N				
4mm	84516				
10mm	84530				

- 3. SEE SK-47384 FOR MATING RESTRICTIONS WITH EARLIER DESIGN VERSIONS
- (4.) PLATING FOR -2XX SERIES DASH NOS. MEETS THE REQUIREMENTS OF NORTEL NPS25298-2 (CENTRAL OFFICE ENVIRONMENT, 25 YEAR LIFE EXPECTANCY).
- (5.) FOR PROPER APPLICATION FOLLOW FCI APPLICATION SPECIFICATION GS-20-033 LEAD FREE SOLDER BALLS WILL NOT SOLDER PROPERLY IN A LEADED SOLDER PROCESS DUE TO A HIGHER REFLOW TEMPERATURE. LEAD FREE PRODUCT IS THERFORE NOT BACKWARDS COMPATIBLE WITH LEADED OR SOME SOLDERING APPLICATIONS. REFERENCE FCI APPLICATION SPECIFICATION
- (6.) THIS PRODUCT MEETS EUROPEAN UNION DIRECTIVES AND OTHER COUNTRY REGULATIONS AS DESCRIBED IN GS-22-008 PRODUCT MEETING THIS DIRECTIVE IS IDENTIFIED IN THE LOT CODE NUMBER MARKED ON EACH PART BY HAVING AN "X" IN THE SEVENTH CHARACTER POSITION

1



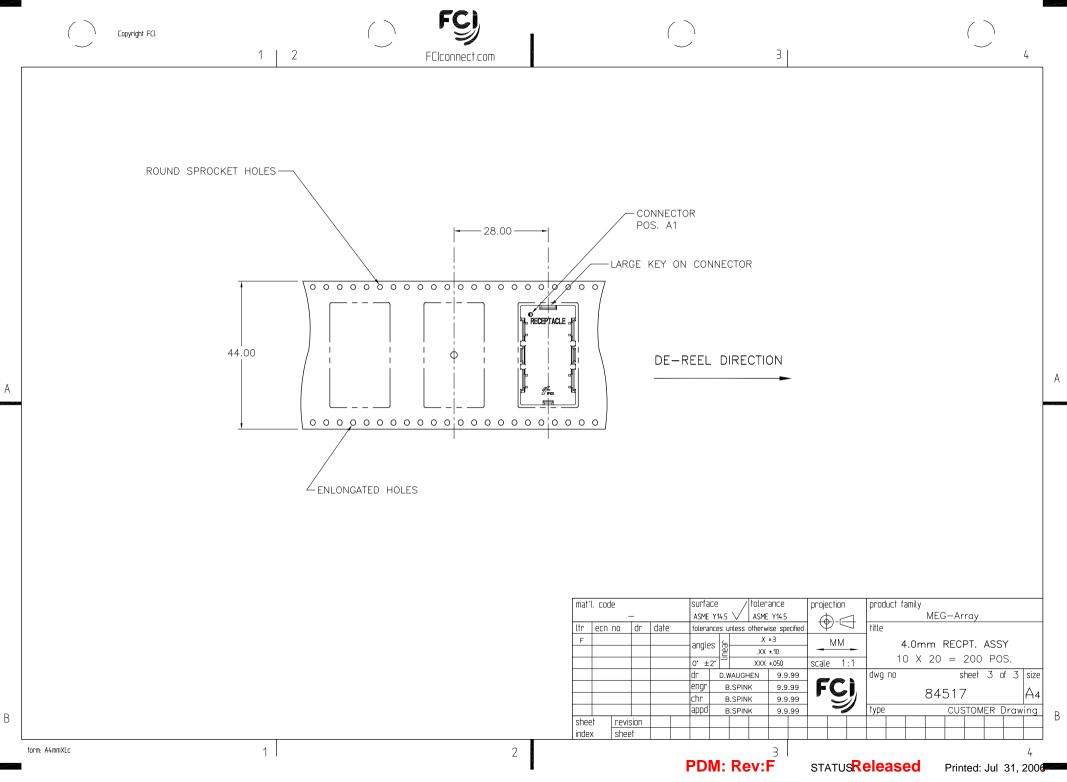
3 |





PDM: Rev:F STATUS Released A4

R



А