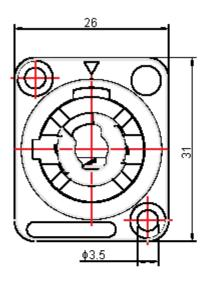
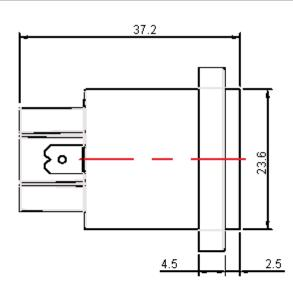


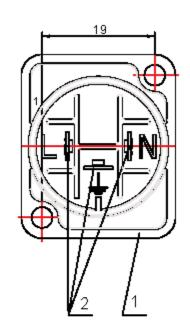
PART NO.

SVP565N-MA

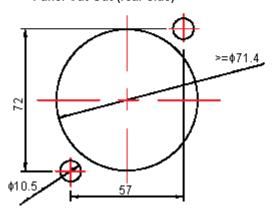
REVISIONS								
ECN #	REV	DESCRIPTION	DRAWN	DATE	CHECKD	DATE	APPRVD	DATE
-	Α	RELEASED	Ramya	11/8/09	Geetha	11/8/09	Farnell	25/8/09







Panel Cut Out (rear side)



Dimensions: Millimetres

This data sheet and its contents (the "Information") belong to the Premier Farnell Group (the "Group") or are licensed to it. No licence is granted for the use of it other than for information purposes in connection with the products to which it relates. No licence of any intellectual property rights is granted. The Information is subject to change without notice and replaces all data sheets previously supplied. The Information supplied is believed to be accurate but the Group assumes no responsibility for its accuracy or completeness, any error in or omission from it or for any use made of it. Users of this data sheet should check for themselves the Information and the suitability of the prodtotal sheet should check for uteriselves the imministration and me satialising in the products for their purpose and not make any assumptions based on information included or omitted. Liability for loss or damage resulting from any reliance on the Information or use of it (including liability resulting from negligence or where the Group was aware of the possibility of such loss or damage arising) is excluded. This will not operate to limit or restrict the Group's liability for death or personal injury resulting from its negligence. SPC MULTICOMP is the registered trademark of the Group. © Premier Farnell plc 2009.

1	1	U		:H	ΑI	A,	U	E;	0
---	---	---	--	----	----	----	---	----	---

UNLESS OTHERWISE **DIMENSIONS ARE** FOR REFERENCE PURPOSES ONLY.

DRAWN BY:	DATE:
Ramya	11/08/09
CHECKED BY:	DATE:
Geetha	11/08/09
APPROVED BY:	DATE:
Farnell	25/08/09

	DRAW	ING TITLE:						
Plug - Speaker, 3 Way								
	SIZE A	DWG NO.	M10002305	1715	REV A			
SCALE: NTS		E: NTS	U.O.M.: mm		= 2			



- 1	\Box	RT	- N	-
	РΑ	Вı	- 17	и.

SVP565N-MA

REVISIONS								
ECN #	REV	DESCRIPTION	DRAWN	DATE	CHECKD	DATE	APPRVD	DATE
-	Α	RELEASED	Ramya	11/8/09	Geetha	11/8/09	Farnell	25/8/09

The pin plating silver, thickness 0.5μm (SOLDER+SCREW).

Specifications

Item	Description	Material	Plating	Part Number
1	Core	PA6	Blue	SVP565N-MA
2	Pin	H59-1	Silver	SVF 303IN-IVIA

http://www.farnell.com

http://www.newark.com

http://www.cpc.co.uk

This data sheet and its contents (the "Information") belong to the Premier Farnell Group (the "Group") or are licensed to it. No licence is granted for the use of it other than for information purposes in connection with the products to which it relates. No licence of any intellectual property rights is granted. The Information is subject to change without notice and replaces all data sheets previously supplied. The Information supplied is believed to be accurate but the Group assumes no responsibility for its accuracy or completeness, any error in or omission from it or for any use made of it. Users of this data sheet should check for themselves the Information and the suitability of the products for their purpose and not make any assumptions based on information included or omitted. Liability for loss or damage resulting from any reliance on the Information included or omitted. Liability for loss or damage resulting from any reliance on the Information or use of it (including liability resulting from negligence or where the Group was aware of the possibility of such loss or damage arising) is excluded. This will not operate to limit or restrict the Group's liability for death or personal injury resulting from its negligence. SPC MULTICOMP is the registered trademark of the Group. © Premier Farnell plc 2009.

UNLESS OTHERWISE SPECIFIED, DIMENSIONS ARE FOR REFERENCE
SPECIFIED,
DIMENSIONS ARE
FOR REFERENCE
PURPOSES ONLY.

	DRAWN BY:	DATE:
	Ramya	11/08/09
	CHECKED BY:	DATE:
	Geetha	11/08/09
	APPROVED BY:	DATE:
	Farnell	25/08/09

DRAW	NG TITLE:						
Plug - Speaker, 3 Way							
SIZE DWG NO.		M10002305	ELECTRONIC FILE 1715983-TDS_DWG			G	REV A
SCALE: NTS		U.O.M.: mm		SHEET:	2	OF	2