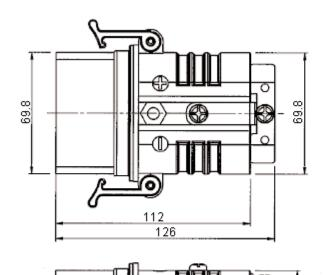
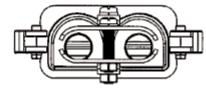


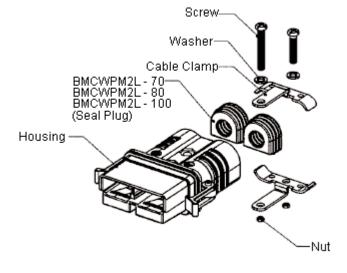
PART NO.

BMC Series

REVISIONS								
ECN #	REV	DESCRIPTION	DRAWN	DATE	CHECKD	DATE	APPRVD	DATE
-	Α	RELEASED	Asha	23/11/11	Veena	23/11/11		07/12/11







Housing Colour
Red
Black
Blue
Orange

Specifications:

Operating temperature range : -20°C to 125°C

Maximum electrical rating : 600 V Waterproof per : IEC 60529

Material:

: Polycarbonate (PC) Housing

FP : Stainless steel

: Silicone Seal plug Seal ring : Silicone

Dimensions: Millimetres

Tolerance Unless Otherwise Specified			
0 > 6 mm ±0.2	Angle		
6 > 18 mm ±0.3	0° > ° Reference ±		
18 > 30 mm ±0.4	°>°±		
30 > mm ±0.5	° > ° ±		

Part Number Table

Description	Part Number		
Housing, Male, Black, 250 A, 2 Pole	BMCWPM2L-BK-70-SET		
Housing, Male, Black, 270 A, 2 Pole	BMCWPM2L-BK-80-SET		
Housing, Male, Black, 300 A, 2 Pole	BMCWPM2L-BK-100-SET		
Contact, 265 A, 2/0 AWG, 70 mm ²	BMC70AG		
Contact, 310 A, 3/0 AWG, 80 mm ²	BMC80AG		
Contact, 360 A, 4/0 AWG, 100 mm ²	BMC100AG		

www.element14.com www.farnell.com www.newark.com

BMCWPF2MS DWG

REV

Important Notice: This data sheet and its contents (the "Information") belong to the members of the Premier Farnell group of companies (the "Group") or are licensed to it. No licence is granted for the use of it other than for information purposes in connection with the products to which it relates. No licence of any intellectual property rights is granted. The Information is subject to change without notice and replaces all data sheets previously supplied. The Information supplied is believed to be accurate but the Group assumes no responsibility for its accuracy or completeness, any error in or omission from it or for any use made of it. Users of this data sheet should check for themselves the Information and the suitability of the products for their purpose and not make any assumptions based on information included or omitted. Liability for loss or damage resulting from any reliance on the Information or use of it (including liability resulting from negligence or where the Group was aware of the possibility of such loss or damage arising) is excluded. This will not operate to limit or restrict the Group's liability for death or personal injury resulting from its negli-gence. Multicomp is the registered trademark of the Group. © Premier Farnell plc 2011.

TOLERANCES:

UNLESS OTHERWISE SPECIFIED, **DIMENSIONS ARE** FOR REFERENCE PURPOSES ONLY.

DRAWN BY:	DATE:
Asha	23/11/11
CHECKED BY:	DATE:
Veena	23/11/11
APPROVED BY:	DATE:
	07/12/11

DRAWING TITLE:

	Wate	erproof B	MC -	Male	Connector, 2 Pole	
SIZE	DWG NO.	B.44.04	00074	7	ELECTRONIC FILE	
Λ		IVI 1 U	00274	ŀ <i>1</i>	BMCMDESMS DWG	

SCALE: NTS U.O.M.: mm SHEET: 1 OF 1