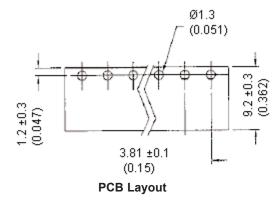


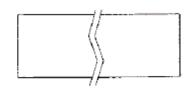
PART NO.

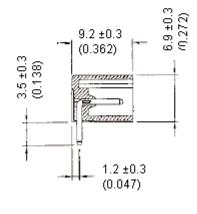
MC0001 - Series

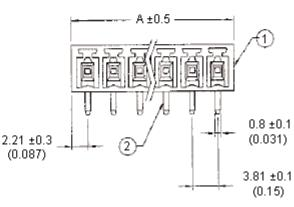
REVISIONS								
ECN #	REV	DESCRIPTION	DRAWN	DATE	CHECKD	DATE	APPRVD	DATE
-	Α	RELEASED	Shashi	13/10/11	Veena	13/10/11		27/10/11











Dimensions : Millimetres (Inches)

## **Specifications:**

Rating current : 12 amperes, 300 V ac

Minimum insulation withstand voltage : 2,000 V ac

Insulation resistance : > 2,000 M $\Omega$  500 V dc Operating temperature : -40°C to +105°C

Important Notice: This data sheet and its contents (the "Information") belong to the members of the Premier Farnell group of companies (the "Group") or are licensed to it. No licence is granted for the use of it other than for information purposes in connection with the products to which it relates. No licence of any intellectual property rights is granted. The Information is subject to change without notice and replaces all data sheets previously supplied. The Information supplied is believed to be accurate but the Group assumes no responsibility for its accuracy or completeness, any error in or omission from it or for any use made of it. Users of this data sheet should check for themselves the Information and the suitability of the products for their purpose and not make any assumptions based on information included or omitted. Liability for loss or damage resulting from any reliance on the Information or use of it (including liability resulting from negligence or where the Group was aware of the possibility of such loss or damage arising) is excluded. This will not operate to limit or restrict the Group's liability for death or presonal injury resulting from its negligence. Multicomp is the registered trademark of the Group. © Premier Farnell plz 2011.

TOLERANCES:
UNLESS OTHERWISE

SPECIFIED, DIMENSIONS ARE FOR REFERENCE PURPOSES ONLY.

DRAWN BY:	DATE:
Shashi	13/10/11
CHECKED BY:	DATE:
Veena	13/10/11
APPROVED BY:	DATE:
	27/10/11

DRAWING	TITLE:

# 3.81 mm Pluggable - Right Angle Header SIZE DWG NO. M10002735 ELECTRONIC FILE REV

A M10002735 ME030-381xx\_DWG A

SCALE: NTS U.O.M.: mm (Inches) SHEET: 1 OF 2



PART NO.

## MC0001 - Series

REVISIONS								
ECN #	REV	DESCRIPTION	DRAWN	DATE	CHECKD	DATE	APPRVD	DATE
-	Α	RELEASED	Shashi	13/10/11	Veena	13/10/11		27/10/11

## **Specification Table**

Item No	Material		Plating / Finish	Remark
1	Insulating Body	Polyamide 66	-	Green
2	Solder Pin	Brass	Tin Plated	-

## **Dimensions Table**

Pitch : 3.81 mm (0.15 inch)					
Poles A (mm) A (Inch)					
2	8.23	0.324			
3	12.04	0.474			
4	15.85	0.624			
5	19.66	0.774			
6	23.47	0.924			
8	31.09	1.224			
10	38.71	1.524			
12	46.33	1.824			

## **Part Number Table**

Description	Part Number
Header 3.81 mm Right Angle 12A 02 Way	MC000128
Header 3.81 mm Right Angle 12A 03 Way	MC000129
Header 3.81 mm Right Angle 12A 04 Way	MC000130
Header 3.81 mm Right Angle 12A 05 Way	MC000131
Header 3.81 mm Right Angle 12A 06 Way	MC000132
Header 3.81 mm Right Angle 12A 08 Way	MC000133
Header 3.81 mm Right Angle 12A 10 Way	MC000134
Header 3.81 mm Right Angle 12A 12 Way	MC000135

www.element14.com www.farnell.com www.newark.com

Important Notice: This data sheet and its contents (the "Information") belong to the members of the Premier Farnell group of companies (the "Group") or are licensed to it. No licence is granted for the use of it other than for information purposes in connection with the products to which it relates. No licence of any intellectual property rights is granted. The Information subject to change without notice and replaces all data sheets previously supplied. The Information supplied is believed to be accurate but the Group assumes no responsibility for its accuracy or completeness, any error in or omission from it or for any use made of it. Users of this data sheet should check for themselves the Information and the suitability of the products for their purpose and not make any assumptions based on information included or omitted. Liability for loss or damage resulting from any reliance on the Information or use of it (including liability resulting from negligence or where the Group was aware of the possibility of such loss or damage arising) is excluded. This will not operate to limit or restrict the Group's liability for death or personal injury resulting from its negligence.

UNLESS OTHERWISE
SPECIFIED,
SPECIFIED, DIMENSIONS ARE FOR REFERENCE
FOR REFERENCE
PURPOSES ONLY.

**TOLERANCES:** 

DRAWN BY:	DATE:
Shashi	13/10/11
CHECKED BY:	DATE:
Veena	13/10/11
APPROVED BY:	DATE:
	27/10/11

DRAW	ING TITLE:							
3.81 mm Pluggable - Right Angle Header								
SIZE	DWG NO.	M10002725	ELECTRONIC FILE	П				

 SIZE A
 DWG NO.
 M10002735
 ELECTRONIC FILE ME030-381xx\_DWG
 REV A

 SCALE: NTS
 U.O.M.: mm (Inches)
 SHEET: 2 OF 2