

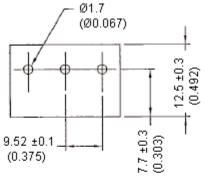
PART NO.

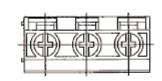
MC00005 - Series

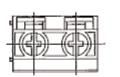
REVISIONS								
ECN #	REV	DESCRIPTION	DRAWN	DATE	CHECKD	DATE	APPRVD	DATE
-	Α	RELEASED	Asha	10/10/11	Veena	10/10/11		24/10/11

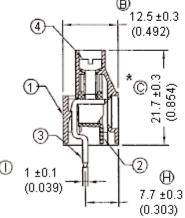
RoHS Compliant

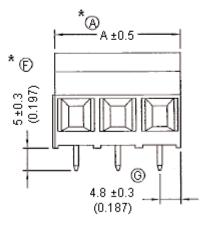
PCB Layout

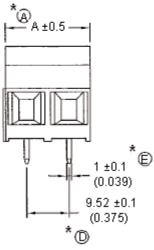












Dimensions : Millimetres (Inches)

Important Notice: This data sheet and its contents (the "Information") belong to the members of the Premier Farnell group of companies (the 'Group') or are licensed to it. No licence is granted for the use of it other than for information purposes in connection with the products to which it relates. No licence of any intellectual property rights is granted. The Information supplied is believed to be accurate but the Group assumes no responsibility for its accuracy or completeness, any error in or omission from it or for any use made of it. Users of this data sheet should check for themselves the Information and the suitability of the products for their purpose and not make any assumptions based on information included or omitted. Liability for loss or damage resulting from any reliance on the Information are of it (including liability resulting from negligence or where the Group was aware of the possibility of such loss or damage arising) is excluded. This will not operate to limit or restrict the Group's liability for death or personal injury resulting from its negligence. Multicomp is the registered trademark of the Group. © Premier Farnell plz 2011.

TOLERANCES:

UNLESS OTHERWISE SPECIFIED, DIMENSIONS ARE FOR REFERENCE PURPOSES ONLY.

DRAWN BY:	DATE:
Asha	10/10/11
CHECKED BY:	DATE:
Veena	10/10/11
APPROVED BY:	DATE:

DRAWING TITLE:

9.52 mm Screw PCB Terminal - 30A Modular

SIZE DWG NO. M10002713 ELECTRONIC FILE REV MB910-952Mxx_DWG A

SCALE: NTS U.O.M.: mm (Inches) SHEET: 1 OF 2



PART NO.

MC00005 - Series

REVISIONS								·
ECN #	REV	DESCRIPTION	DRAWN	DATE	CHECKD	DATE	APPRVD	DATE
-	Α	RELEASED	Asha	10/10/11	Veena	10/10/11		24/10/11

Specifications:

Current rating : 30 amperes, 600 V ac

Minimum insulation withstand voltage : 2,000 V ac

Insulation resistance : > 2,000 M Ω 500 V dc

Operating temperature : -40°C to +105°C

Wire strip length : 8 mm

Wire range : 10 to 24 AWG Screw torque : 9 lb-inch

Specification Table

Item No	Material		Plating / Finish	Remark
1	Insulating Body	Polyamide 66	-	Green
2	Cage Clamp	Steel	Ni plated	-
3	Terminal	Brass	Tin plated	-
4	Screw	Steel	Ni plated	-

Dimensions Table

Pitch : 9.52 mm (0.375 inch)					
Poles	A (mm)	A (Inch)			
2	19.04	0.75			
3	28.56	1.124			

Part Number Table

Description	Part Number
Terminal Black PCB 9.52 mm MOD 30A 2 Way	MC000054
Terminal Black PCB 9.52 mm MOD 30A 3 Way	MC000055

www.element14.com www.farnell.com www.newark.com

SHEET:

2 OF 2

Important Notice: This data sheet and its contents (the "Information") belong to the members of the Premier Farnell group of companies (the "Group") or are licensed to it. No licence is granted for the use of it other than for information purposes in connection with the products to which it relates. No licence of any intellectual property rights is granted. The Information is subject to change without notice and replaces all data sheets previously supplied. The Information supplied is believed to be accurate but the Group assumes no responsibility for its accuracy or completeness, any error in or omission from it or for any use made of it. Users of this data sheet should check for themselves the Information and the suitability of the products for their purpose and not make any assumptions based on information included or omitted. Liability for loss or damage resulting from any reliance on the Information or use of it (including liability resulting from negligence or where the Group was aware of the possibility of such loss or damage arising) is excluded. This will not operate to limit or restrict the Group is aliability for death or personal injury resulting from its negligence. Multicomp is the registered trademark of the Group. © Premier Farnell pic 2011.

TOLERANCES:

UNLESS OTHERWISE
SPECIFIED,
DIMENSIONS ARE
FOR REFERENCE
PURPOSES ONLY.

DRAWN BY:	DATE:
Asha	10/10/11
CHECKED BY:	DATE:
Veena	10/10/11
APPROVED BY:	DATE:
	24/10/11

SCALE: NTS

D	DRAWING TITLE:								
1		9.52	mm Screw PCB Terr	minal - 30A Modu	ılar				
-[3	SIZE A	DWG NO.	M10002713	ELECTRONIC FILE MB910-952Mxx_DWG	REV A				

U.O.M.: mm (Inches)