


TO-247, TO-220 and TO-264 Package Heatsinks





Ohmite introduces the C series (Pat. Pending). This series offers high performance, low cost and a compact heat sink with an integrated camming clip system for TO-247 packages (TO-220 and TO-264 available). This powerful heat sink provides tool and fixture free assembly operation, largest surface areas and smallest space occupation. It is the ideal type of heat sink for high power density and small size (1U or 2U) electronic packaging with forced convection cooling.

<u>FEATURES</u>

- Minimum assembly cost and labor Spring Clips make the mounting holes, fasteners, tools and fixtures obsolete in assembly operations & reduce costs.
- Maximum Thermal Transfer Maximum surface area per unit volume, efficient cooling fins & consistent mounting force reduces thermal resistance.
- Maximum Repeatability Constant spring force over repeated assembly/disassembly.
- Maximum Reliability Resilient spring action locks electronic component in place. Fewer parts in assembly and no fasteners and washers required. Prevent short circuit by eliminating metal particles generated from hardware or thread tapping.
- Design Flexibility Maximum flexibility for dynamic device locations and power upgrading. "Configure-to-Fit" gives designers total freedom to configure heat sink needed to fit into a multitude design environments.

SERIES SPECIFICATIONS

Heatsink Part Number	Surface Area (in ² /mm ²)	Weight (oz/g)	Length "L" (mm)
C247-025	11 / 7,312	0.5 / 15	25
C247-050	23 / 14,858	1.1 / 31	50
C247-075	34 / 21,655	1.6 / 45	75
C264-030	13 / 8,774	0.7 / 19	30
C264-058	25 / 16,963	1.35 / 37	58
C264-085	37 / 24,861	1.97 / 54	85
C220-025	11 / 7,312	0.5 / 15	25
C220-050	23 / 14,858	1.1 / 31	50
C220-075	34 / 21,655	1.6 / 45	75

CHARACTERISTICS

Heat Sink	Aluminum Alloy 6063-T5 or Equivalent with either degreased or black anodized finish.
Spring Clip	Music Wire, Per ASTM A228 with bright nickel plating
Solder Foot	Cold-rolled Steel, Per ASTM A-366 with pure tin over copper strike. RoHS compliant.
Interface Thermal Resistance	for improvement, use thermal joint compound, 0.005 Grafoil (TGon 800 by Laird), or phase change material (Hi-Flow by Bergquist)
Insulator	(Optional) Sil-Pad 900-S, K6 800-S and K10 by Bergquist

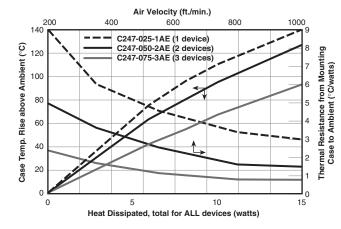




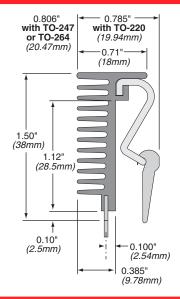
TO-247, TO-220 and TO-264 Package Heatsinks

HEAT DISSIPATION

Heat dissipation is the total for ALL DEVICES attached to heatsink.



DIMENSIONS



C 2 4 7 - 0 2 5 - 1 A Ė

(mm)

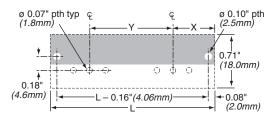
I I I Series Clip size Length **RoHS Compliant**

I I No. of Finish

clips A = black anodized V = degreased

Land Pattern

X and Y dimensions at user discretion



HOW TO ORDER

Part Number	Description	Packaging
C247-025-1VE	Heat sink, no finish (degreased)	Bulk
C247-025-1AE	Heat sink, black anodized	Bulk
C247-050-2VE	Heat sink, no finish (degreased)	Bulk
C247-050-2AE	Heat sink, black anodized	Bulk
C247-075-3VE	Heat sink, no finish (degreased)	Bulk
C247-075-3AE	Heat sink, black anodized	Bulk
C264-030-1VE	Heat sink, no finish (degreased)	Bulk
C264-030-1AE	Heat sink, black anodized	Bulk
C264-058-2VE	Heat sink, no finish (degreased)	Bulk
C264-058-2AE	Heat sink, black anodized	Bulk
C264-085-3VE	Heat sink, no finish (degreased)	Bulk
C264-085-3AE	Heat sink, black anodized	Bulk
C220-025-1VE	Heat sink, no finish (degreased)	Bulk
C220-025-1AE	Heat sink, black anodized	Bulk
C220-050-2VE	Heat sink, no finish (degreased)	Bulk
C220-050-2AE	Heat sink, black anodized	Bulk
C220-075-3VE	Heat sink, no finish (degreased)	Bulk
C220-075-3AE	Heat sink, black anodized	Bulk

OHMITE

