

Series 800 Vertisockets[™] Vertical Mounting with Bifurcated Contacts

FEATURES:

- Aries offers a full line of Vertisockets[™] for DIP packaging of LEDs, incandescent lamps, DIP switches, test points, etc. The variations of mounting position and pin configuration provide exceptional design freedom.
- Restricted entry for contact protection.
- Accepts standard LEDs and incandescent displays as well as .500 [12.70] and .600 [15.24] high large displays.

SPECIFICATIONS:

- Standard body material is black UL 94V-0 4/6 Nylon.
- Bifurcated contacts are Grade A spring-tempered Phosphor Bronze per QQ-B-750
- Standard contact plating is 10μ [.25μm] min. Gold per MIL-G-45204, over 50μ [1.27μm] min. Nickel per QQ-N-290.

Plating Options:

"T" = 200μ " min Matte Tin per ASTM B545-97 over 50μ " min. Nickel per QQ-N-290.

"TL" = 200μ " min Bright 90/10 Tin/Lead per MIL-T-10727 Type 1 over 50μ " min. Nickel per QQ-N-290.

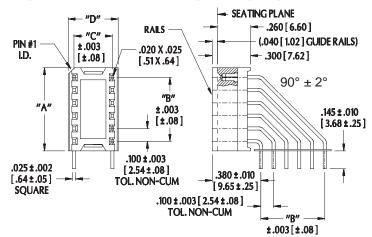
- Contact current rating=1.5 Amps.
- Operating temperature=221 °F [105°C] Tin & Tin/Lead plating, =257°F [125°C] Gold plating.
- Insertion Force=110 grams/pin average; Withdrawal Force=75 grams/pin average.
- Accepts flat leads up to .014 [.36] thick and .020 [.51] wide; round leads up to .020 [.51] in diameter.
- Accepts lead lengths: .075-.160 [1.91-4.06].

MOUNTING CONSIDERATIONS:

• Suggested PCB hole size=.044 ± .002 [1.12 ± .05] dia.

All tolerances ± .005 [.13] unless otherwise specified

"A"=(NO. OF PINS PER ROW X .100 [2.54]) + .050 [1.27] "B"=(NO. OF PINS PER ROW - 1) X .100 [2.54]




Consult factory for non-standard sizes

Centers "C"	Dim. "D"	Available Sizes
.200 [5.08]	.290 [7.37]	8, 10
.300 [7.62]	.390 [9.91]	8, 14, 16, 18, 20
600 [15 24]	690 [17 53]	8 10 12 14 16 18 20



Frenchtown, NJ USA

TEL: (908) 996-6841 FAX: (908) 996-3891



Note: Aries specializes in custom design and production. In addition to the standard products shown on this page, special materials, platings, sizes, and configurations can be furnished, depending on quantities. Aries reserves the right to change product specifications without notice.

ORDERING INFORMATION

No. of pins J Optional suffix: WR=With out weile

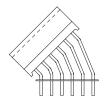
Series: — 2810: "C"=.200 [5.08] 810: "C"=.300 [7.62] 6810: "C"=.600 [15.24]

T=Tin plating
TL=Tin/Lead plating
No suffix=Gold plating

rails

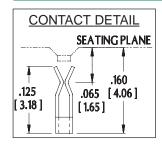
Display angle

Consult Data
Sheet No. 13001
for Horizontal
Mounting
Vertisockets™
with bifurcated
contacts.



Consult factory for other display angles

ALL DIMENSIONS: INCHES [MILLIMETERS]







13002 REV.C