3M VHB[™] Tapes

Technical Data

Product Description:

3MTM VHBTM Tapes provide the convenience and simplicity of a tape fastener and are ideal for use in many interior and exterior bonding applications. In many situations, they can replace rivets, spot welds, liquid adhesives and other permanent fasteners.

These 3MTM VHBTM Tapes are made with acrylic foam which is viscoelastic in nature. This gives the foam energy absorbing and stress relaxing properties which provides these tapes with their unique characteristics. The acrylic chemistry provides outstanding durability performance.

These tapes utilize a variety of specific foam, adhesive, color and release liner types to provide each product/family with specific features. These features can include adhesion to specific or a broad range of materials, conformability, high tensile strength, high shear and peel adhesion, resistance to plasticizer migration, and UL746C recognition. All 3MTM VHBTM Tapes have excellent durability and excellent solvent and moisture resistance.

Note: All 3MTM VHBTM Tapes should be thoroughly evaluated by the end user under actual use conditions with intended substrates to determine whether a specific tape is fit for a particular purpose and suitable for user's method of application, especially if expected use involves extreme environmental conditions or high dead load stress.

Tape Number	Color	Thickness in. (mm)	Tape Number	Color	Thickness in. (mm)	Tape Number	Color	Thickness in. (mm)
4611	Dk Gray	0.045 (1.1)	4930 (F)	White	0.025 (0.64)	4955	White	0.080 (2.0)
4618	White	0.025 (0.64)	4932	White	0.025 (0.64)	4956 (F)	Gray	0.062 (1.55)
4622	White	0.045 (1.1)	4936 (F)	Gray	0.025 (0.64)	4957F	Gray	0.062 (1.55)
4624	White	0.062 (1.55)	4941 (F)	Gray	0.045 (1.1)	4959 (F)	White	0.120 (3.0)
4646	Dk Gray	0.025 (0.64)	4943F	Gray	0.045 (1.1)	4979F	Black	0.062 (1.55)
4655	Dk Gray	0.062 (1.55)	4945	White	0.045 (1.1)	4991	Gray	0.090 (2.3)
4905	Clear	0.020 (0.5)	4946	White	0.045 (1.1)	5915 (P)	Black	0.016 (0.4)
4910	Clear	0.040 (1.0)	4947F	Black	0.045 (1.1)	5925 (P)	Black	0.025 (0.64)
4919F	Black	0.025 (0.64)	4949	Black	0.045 (1.1)	5930 (P)	Black	0.032 (0.8)
4920	White	0.015 (0.4)	4950	White	0.045 (1.1)	5952 (P)	Black	0.045 (1.1)
4926	Gray	0.015 (0.4)	4951	White	0.045 (1.1)	5958FR	Black	0.040 (1.0)
4929	Black	0.025 (0.64)	4952	White	0.045 (1.1)	5962 (P)	Black	0.062 (1.55)

(F) or (P) after the product number designate that both a paper and film liner product version are available. [e.g. 4930 (paper liner) and 4930F (film liner), 5915 (film liner) and 5915P (paper liner). See page 3 for specific details.

3MTM VHBTM Tapes Adhesive Types:

<u>Multi-Purpose Acrylic:</u> This adhesive bonds to a wide range of materials including metals, glass, and high and medium surface energy plastics and paints. This unique adhesive also has the ability to resist migration of plasticizers in vinyl substrates.

<u>Modified Acrylic</u>: This adhesive bonds to medium low surface energy paints and plastics, including many powder coated paints in addition to the substrates listed with the multi-purpose acrylic adhesive (except plasticized vinyl).

<u>General Purpose Acrylic:</u> This adhesive bonds to most higher surface energy substrates including metal, glass and high surface energy plastics.

<u>Low Temperature Appliable Acrylic</u>: This adhesive can make bonds down to $32^{\circ}F$ (0°C), compared to 50°F (10°C) for most acrylic adhesives. This adhesive system bonds to most high surface energy substrates including metal, glass and high surface energy plastics.

Low Surface Energy: This high performance synthetic adhesive bonds to many lower surface energy substrates, including many plastics and power coated paints, plus smooth general purpose substrates.

ЗМ^{тм} VHB^{тм} Tapes Foam Types:

<u>Conformable</u>: This foam provides high strength with the capability of conforming to the irregularities of rigid substrates, even when there might be slight mismatch.

<u>Very Conformable</u>: This foam provides the highest level of conformability while maintaining high internal strength. Firm: This foam provides the highest level of foam strength in the 3MTM VHBTM Tapes family.

Clear: Not technically a foam, this solid acrylic material provides excellent clarity.

3MTM VHBTM Tape Families:

- **4941** This family utilizes multi-purpose acrylic adhesive on both sides of conformable foam. The adhesive provides excellent adhesion to a broad range of high and medium surface energy substrates including metals, glass, and a wide variety of plastics, as well as plasticized vinyl. The conformable foam provides good contact, even with mismatched substrates. Available in gray and black.
- 5952 This family matches the modified acrylic adhesive on both sides of very conformable foam, providing adhesion to the broadest range of substrates, including most powder coated paints. Available in black.
- **4950** This family has general purpose adhesive on both sides of firm type foam. This family is typically used on metal, glass and high surface energy plastic substrates. Available in white and black.
- **4945** This family has multi-purpose adhesive on both sides of firm foam. Available in white.
- **4910** This family of clear tapes is excellent for applications where clear or colorless is desired. The general purpose adhesive on both sides is suitable for high surface energy substrates.
- **4951** This family of tapes is based around the low temperature appliable acrylic adhesive system, utilized on both firm and conformable foam types. These products are suitable for high surface energy substrates. Available in white (firm foam) and gray (conformable foam).
- 4952 This family utilizes the low surface energy adhesive on a firm foam. Available in white.
- 4611 This family has a general purpose adhesive on both sides of firm foam. This family of tapes is typically used on metal substrates, and has the added feature of high temperature resistance, making it often suitable for bonding prior to high temperature paint processing. Available in dark gray.
- 4622 This family has general purpose adhesive on the face side (the side that typically would be bonded first) and multi-purpose adhesive on the liner side (the side exposed when the release liner is removed) of a conformable foam. Available in white.

	Family 🕨	49	941	5952	49	50	4945	4910	4	951	4952	4611	4622
	Color 🕨	Gray	Black	Black	White	Black	White	Clear	White	Gray	White	Dk Gray	White
Thickness inches	Foam type 🕨	Conform	Conform	Very Conf	Firm	Firm	Firm	n/a	Firm	Conform	Firm	Firm	Conform
(mm)	Adhesive 🕨	<u>Multi-F</u>	Purpose	Modified	<u>General</u>	Purpose	<u>Multi-Purp</u>	<u>Gen-Purp</u>	Low Te	mp Apply	<u>LSE</u>	<u>Gen-Purp</u>	<u>Gen/Multi</u>
0.015 / 0.016 (0.4)		4926		5915 5915P	4920								
0.020 (0.5)								4905					
0.025 (0.64)		4936 4936F	4919F	5925 5925P	4930 4930F	4929					4932	4646	4618
0.032 (0.8)				5930 5930P									
0.040 (1.0)				5958FR				4910					
0.045 (1.1)		4941 4941F	4947F	5952 5952P	4950	4949	4945 4946		4951	4943	4952	4611	4622
0.062 (1.55)		4956 4956F	4979F	5962 5962P						4957		4655	4624
0.080 (2.0)					4955								
0.090 (2.3)		4991											
0.120 (3.0)					4959 4959F								

3MTM VHBTM Tape Product Family Guide

NOTE: For easy product comparison, data in this product information page will be organized by product family.

Typical Physical Properties

Note: The following technical information and data should be considered representative or typical only and should not be used for specification purposes.

3M™	' VHB™ Ta	pes	Ι.											
Family	Product Number				Thickno (<u>mm)</u>	ess <u>Tolerance</u>	Adhesive Adhesive Type	Foam <u>Type</u>	Dei <u>Ib/ft</u> ³	nsity (kg/m³)	l <u>Type</u>	Release Inches	Liner Thio (<u>mm)</u>	kness <u>Color</u>
	4919F	Black		0.025	(0.64)	± 15%	Multi-Purp	Conform	45	(720)	PE Film	0.005	(0.125)	Red (printed)
	4926	Gray		0.015	(0.4)	± 15%	Multi-Purp	Conform	45	(720)	DK Paper	0.003	(0.08)	White (printed)
	4936	Gray		0.025	(0.64)	± 15%	Multi-Purp	Conform	45	(720)	DK Paper	0.003	(0.08)	White (printed)
	4936F	Gray		0.025	(0.64)	± 15%	Multi-Purp	Conform	45	(720)	PE Film	0.005	(0.125)	Red (printed)
_	4941	Gray		0.045	(1.1)	± 10%	Multi-Purp	Conform	45	(720)	DK Paper	0.003	(0.08)	White (printed)
4941	4941F	Gray		0.045	(1.1)	± 10%	Multi-Purp	Conform	45	(720)	PE Film	0.005	(0.125)	Red
4	4947F	Black		0.045	(1.1)	± 10%	Multi-Purp	Conform	45	(720)	PE Film	0.005	(0.125)	Red (printed)
	4956	Gray		0.062	(1.55)	± 10%	Multi-Purp	Conform	45	(720)	DK Paper	0.003	(0.08)	White (printed)
	4956F	Gray		0.062	(1.55)	± 10%	Multi-Purp	Conform	45	(720)	PE Film	0.005	(0.125)	Red (printed)
	4979F	Black		0.062	(1.55)	± 10%	Multi-Purp	Conform	45	(720)	PE Film	0.005	(0.125)	Red (printed)
	4991	Gray		0.090	(2.3)	± 10%	Multi-Purp	Conform	45	(720)	PE Film	0.005	(0.125)	Red (printed)
											-			
	5915	Black		0.016	(0.4)	± 15%	Modified	Very Conf	43	(690)	PE Film	0.005	(0.125)	Red
	5915P	Black		0.016	(0.4)	± 15%	Modified	Very Conf	43	(690)	PCK Pape	r 0.004	(0.10)	White (printed)
	5925	Black		0.025	(0.64)	± 15%	Modified	Very Conf	37	(590)	PE Film	0.005	(0.125)	Red
	5925P	Black		0.025	(0.64)	± 15%	Modified	Very Conf	37	(590)	PCK Pape	r 0.004	(0.10)	White (printed)
N	5930	Black		0.032	(0.8)	± 15%	Modified	Very Conf	37	(590)	PE Film	0.005	(0.125)	Red
5952	5930P	Black		0.032	(0.8)	± 15%	Modified	Very Conf	37	(590)	PCK Pape	r 0.004	(0.10)	White (printed)
	5952	Black		0.045	(1.1)	± 10%	Modified	Very Conf	37	(590)	PE Film	0.005	(0.125)	Red
	5952P	Black		0.045	(1.1)	± 10%	Modified	Very Conf	37	(590)	PCK Paper	0.004	(0.10)	White (printed)
	5958FR	Black		0.040	(1.0)	± 10%	Modified	Very Conf	50	(800)	PE Film	0.005	(0.125)	Red
	5962	Black			(1.55)	± 10%	Modified	Very Conf	37	(590)	PE Film	0.005	(0.125)	Red
	5962P	Black		0.062	(1.55)	± 10%	Modified	Very Conf	37	(590)	PCK Pape	r 0.004	(0.10)	White (printed)
	4920	White		0.015	(0.4)	± 15%	Gen Purp	Firm	50	(800)	DK Paper	0.003	(0.08)	White (printed)
	4929	Black		0.025	(0.64)	± 15%	Gen Purp	Firm	50	(800)	Polyester	0.002	(0.05)	Clear
	4930	White		0.025	(0.64)	± 15%	Gen Purp	Firm	50	(800)	DK Paper	0.003	(0.08)	White (printed)
	4930F	White		0.025	(0.64)	± 15%	Gen Purp	Firm	50	(800)	PE Film	0.005	(0.125)	Red
4950	4949	Black		0.045	(1.1)	± 10%	Gen Purp	Firm	50	(800)	Polyester		(0.05)	Clear
-	4950	White		0.045	(1.1)	± 10%	Gen Purp	Firm	50	(800)	DK Paper		(0.08)	White (printed)
	4955	White		0.080	(2.0)	± 10%	Gen Purp	Firm	45	(720)	Polyester		(0.05)	Clear
	4959	White		0.120	(3.0)	± 10%	Gen Purp	Firm	45	(720)	Polyester	0.002	(0.05)	Clear
	4959F	White		0.120	(3.0)	± 10%	Gen Purp	Firm	45	(720)	PE Film	0.005	(0.125)	Red
							r				r —			
4945	4945	White		0.045	(1.1)	± 10%	Multi-Purp	Firm	50	(800)	DK Paper		(0.08)	White (printed)
4	4946	White		0.045	(1.1)	± 10%	Multi-Purp	Firm	50	(800)	PE Film	0.005	(0.125)	Clear
4910	4905	Clear		0.020	(0.5)	± 15%	Gen Purp	Solid	60	(960)	PE Film	0.005	(0.125)	Red (printed)
4	4910	Clear		0.040	(1.0)	± 10%	Gen Purp	Solid	60	(960)	PE Film	0.005	(0.125)	Red (printed)
							 •		 					
-	4951	White		0.045	(1.1)	± 10%	Low Temp Appl	Firm	50	(800)	Polyester	0.002	(0.05)	Clear
4951	4943F	Gray		0.045	(1.1)	± 10%	Low Temp Appl	Conform	45	(720)	Polyester	0.002	(0.05)	Clear
	4957F	Gray		0.062	(1.55)	± 10%	Low Temp Appl	Conform	45	(720)	Polyester	0.002	(0.05)	Clear
4952	4932	White		0.025	(0.64)	± 15%	LSE	Firm	50	(800)	DK Paper	0.003	(0.08)	White (printed)
49	4952	White		0.045	(1.1)	± 10%	LSE	Firm	50	(800)	DK Paper	0.003	(0.08)	White (printed)
	4611 E	Ok Gray		0.045	(1.1)	± 10%	Gen Purp	Firm	52	(840)	PE Film	0.005	(0.125)	Red
4611	4646 E	Ok Gray		0.025		± 15%	Gen Purp	Firm	52	(840)	PE Film	0.005	(0.125)	Red
4	4655 E	Ok Gray		0.062	(1.55)	± 10%	Gen Purp	Firm	52	(840)	PE Film	0.005	(0.125)	Red
							 -				-			
	4618	White		0.025	(0.64)	± 15%	Gen/Multi Purp	Conform	45	(720)	PE Film	0.004	(0.10)	Green
4622	4622	White		0.045	• •	± 10%	Gen/Multi Purp	Conform	45	(720)	PE Film	0.004	(0.10)	Green
4	4624	White		0.062	• •	± 10%	Gen/Multi Purp	Conform	45	(720)	PE Film	0.004	(0.10)	Green
					/		F			/			,	

Typical Performance Characteristics Note: The following technical information and data should be considered representative or typical only and should not be used for specification purposes.

	3M™ VHB™ Tapes					Dy	namic Adhes	sion Performa	ance	
<u>Family</u>	Product <u>Number</u>	<u>Color</u>	Thickness <u>Inches</u>		90° Pe <u>Ib/in</u>	eel Adhesion <u>N/100 mm</u>	Norm <u>Ib/in²</u>	al Tensile <u>kPa</u>	Dynamic C <u>Ib/in²</u>	Overlap Shear <u>kPa</u>
	4919F	Black	0.025		17	(300)	90	(620)	80	(550)
	4926	Gray	0.015		14	(245)	95	(655)	90	(620)
	4936 (F)	Gray	0.025		17	(300)	90	(620)	80	(550)
41	4941 (F)	Gray	0.045		22	(385)	85	(585)	70	(480)
4941	4947F	Black	0.045		22	(385)	85	(585)	70	(480)
	4956 (F)	Gray	0.062		22	(385)	80	(550)	70	(480)
	4979F	Black	0.062		22	(385)	80	(550)	70	(480)
	4991	Gray	0.090		22	(385)	70	(480)	65	(450)
	5915 (P)	Black	0.016		14	(245)	90	(620)	90	(620)
	5925 (P)	Black	0.025		17	(300)	90	(620)	90	(620)
2	5930 (P)	Black	0.032		19	(330)	90	(620)	85	(585)
5952	5952 (P)	Black	0.045		22	(385)	90	(620)	80	(550)
	5958FR	Black	0.040		20	(350)	100	(690)	100	(690)
	5962 (P)	Black	0.062		22	(385)	90	(620)	80	(550)
L						. ,		. ,		. ,
	4920	White	0.015		15	(260)	160	(1100)	100	(690)
	4929	Black	0.025		20	(350)	160	(1100)	100	(690)
	4930 (F)	White	0.025		20	(350)	160	(1100)	100	(690)
4950	4949	Black	0.045		25	(440)	140	(970)	80	(550)
4	4950	White	0.045		25	(440)	140	(970)	80	(550)
	4955	White	0.080		20	(350)	95	(655)	70	(480)
	4959 (F)	White	0.120		20	(350)	75	(520)	55	(380)
45	4945	White	0.045		25	(440)	140	(970)	80	(550)
4945	4946	White	0.045		25	(440)	140	(970)	80	(550)
4910	4905	Clear	0.020		12	(210)	100	(690)	70	(480)
49	4910	Clear	0.040		15	(260)	100	(690)	70	(480)
	4951	White	0.045		18	(315)	110	(760)	80	(550)
4951	4943F	Gray	0.045		20	(350)	85	(585)	70	(480)
4	4957F	Gray	0.062		20	(350)	75	(515)	70	(480)
4952	4932	White	0.025		20	(350)	100	(690)	100	(690)
49	4952	White	0.045		25	(440)	80	(550)	80	(550)
-	4611	Dk Gray	0.045		18	(315)	90	(590)	65	(445)
4611	4646	Dk Gray	0.025		15	(250)	100	(690)	80	(550)
	4655	Dk Gray	0.062		18	(315)	80	(550)	60	(415)
	4040	\A/I+ '+ -	0.005		47	(200)	05	(500)	00	(550)
2	4618	White	0.025		17	(300)	85	(580)	80	(550)
4622	4622	White	0.045		20	(350)	70	(480)	65	(445)
	4624	White	0.062		20	(350)	55	(380)	60	(410)

90° Peel Adhesion - Based on ASTM D3330 - To stainless steel, room temperature, jaw speed 12 in/min (305 mm/min). Average force to remove is measured. 72 hour dwell.



Normal Tensile (T-Block Tensile) - ASTM D-897 - To aluminum, room temperature, 1 in² (6.45 cm²), jaw speed 2 in/min (50 mm/min.) Peak force to separate is measured. 72 hour dwell.



Dynamic Overlap Shear - ASTM D-1002 - To stainless steel, room temperature, 1 in² (6.45 cm²), jaw speed 0.5 in/min (12.7 mm/min.) Peak force to separate is measured. 72 hour dwell.

$\mathbf{3M}^{\text{\tiny TM}} \, \mathbf{VHB}^{\text{\tiny TM}} \, \mathbf{Tapes}$

Typical Performance Characteristics

Note: The following technical information and data should be considered representative or typical only and should not be used for specification purposes.

					Sta	atic She	ear		Ter	nperatur	e Tolera	nce
	31	I™ VHB™ Tap	005	Weig	ght (grams) that 1/2 s 00 minute		h will	Short (Minutes			(Term Weeks)
<u>Family</u>	Product <u>Number</u>	<u>Color</u>	Thickness Inches	72°F (22°C)	150°F (66°C)	200°F (93°C)	250°F (121°C)	350°F (177°C)	°F	°C	°F	°C
	4919F	Black	0.025	1000	500	500			300	(149)	200	(93)
	4926	Gray	0.015	1000	500	500			300	(149)	200	(93)
	4936 (F)	Gray	0.025	1000	500	500			300	(149)	200	(93)
41	4941 (F)	Gray	0.045	1000	500	500			300	(149)	200	(93)
4941	4947F	Black	0.045	1000	500	500			300	(149)	200	(93)
	4956 (F)	Gray	0.062	1000	500	500			300	(149)	200	(93)
	4979F	Black	0.062	1000	500	500			300	(149)	200	(93)
	4991	Gray	0.090	1000	500	500			250	(121)	200	(93)
	5915 (P)	Black	0.016	1000	500	500	250		300	(149)	250	(121)
	5925 (P)	Black	0.025	1000	500	500	250		300	(149)	250	(121)
5952	5930 (P)	Black	0.032	1000	500	500	250		300	(149)	250	(121)
22	5952 (P)	Black	0.045	1000	500	500	250		300	(149)	250	(121)
	5958FR	Black	0.040	1000	350	250			300	(149)	200	(93)
	5962 (P)	Black	0.062	1000	500	500	250		 300	(149)	250	(121)
	4920	White	0.015	1500	500	500			300	(149)	200	(93)
	4929	Black	0.025	1500	500	500			300	(149)	200	(93)
	4930 (F)	White	0.025	1500	500	500			300	(149)	200	(93)
4950	4949	Black	0.025	1500	500	500			300	(149)	200	(93)
49	4950	White	0.045	1500	1000	500			300	(149)	200	(93)
	4955	White	0.040	1500	1000	750	750	750	400	(204)	300	(149)
	4959 (F)	White	0.120	1500	1000	750	750	750	400	(204)	300	(149)
	4000 (1)	Winte	0.120	1000	1000	100	100	700	400	(204)	000	(1+3)
45	4945	White	0.045	1500	500	500			300	(149)	200	(93)
4945	4946	White	0.045	1500	500	500			300	(149)	200	(93)
4910	4905	Clear	0.020	1000	500	500			300	(149)	200	(93)
46	4910	Clear	0.040	1000	500	500			300	(149)	200	(93)
	4951	White	0.045	1250	500	500			300	(140)	200	(02)
51	4951 4943F	Gray	0.045	1250	500 500	500 500			300	(149) (149)	200	(93) (93)
4951										. ,		. ,
L	4957F	Gray	0.062	1000	500	500			300	(149)	200	(93)
12	4932	White	0.025	1500	500				200	(93)	160	(71)
4952	4952	White	0.045	1500	500				200	(93)	160	(71)
-	4611	Dk Gray	0.045	1500	750	750	750	750	450	(232)	300	(149)
4611	4646	Dk Gray	0.025	1500	750	750	750	750	450	(232)	300	(149)
	4655	Dk Gray	0.062	1500	750	750	750	750	450	(232)	300	(149)
	1012		0.007	1055	050	050			050			(6.5)
52	4618	White	0.025	1000	250	250			250	(121)	200	(93)
4622	4622	White	0.045	1000	250	250			250	(121)	200	(93)
	4624	White	0.062	1000	250	250			250	(121)	200	(93)



Static Shear - ASTM D3654 - To stainless steel, tested at various temperatures and gram loadings. 0.5 in² (3.22 cm²). Will hold listed weight for 10,000 minutes (approximately 7 days). Conversion: 1500 g/0.5 in² equals 6.6 lb/in²; 500 g/0.5 in² = 2.2 lb/in².

Short Term Temperature Tolerance - No change in room temperature dynamic shear properties following 4 hours conditioning at indicated temperature with 100 g/static load. (Represents minutes, hours in a process type temperature exposure).

Long Term Temperature Tolerance - Maximum temperature where tape supports at least 250 g load per 0.5 in² in static shear for 10,000 minutes. (Represents continuous exposure for days or weeks).

Availabl	e Sizes												
									Ма	aximum	Roll Leng	gth	
Tape Thickness		Standard Length		Minimum Width		Maximum Width		Width 1/4"up to 3/8" (6.4mm up to 9.5mm)		Width >3/8" up to 1/2" (>9.5mm up to 12.7mm)		Width 1/2" and wider (12.7mm and wider)	
<u>inches</u>	<u>(mm)</u>	<u>yards</u>	(meters)	inches	<u>(mm)</u>	inches	<u>(mm)</u>	<u>yards</u>	(meters)	<u>yards</u>	(meters)	<u>yards</u>	(meters)
0.015/0.016	(0.4)	72	(65.8)	0.25	(6.4)	48*	(1220)	144	(131.6)	175	(160)	360	(330)
0.020	(0.5)	72	(65.8)	0.25	(6.4)	48*	(1220)	72	(65.8)	108	(98.8)	175	(160)
0.025	(0.64)	72	(65.8)	0.25	(6.4)	48	(1220)	72	(65.8)	108	(98.8)	175	(160)
0.032	(0.8)	72	(65.8)	0.25	(6.4)	48	(1220)	72	(65.8)	108	(98.8)	175	(160)
0.040	(1.0)	36	(32.9)	0.25	(6.4)	48	(1220)	72	(65.8)	108	(98.8)	144	(131.6)
0.045	(1.1)	36	(32.9)	0.25	(6.4)	48	(1220)	72	(65.8)	108	(98.8)	144	(131.6)
0.062	(1.55)	36	(32.9)	0.25	(6.4)	46	(1170)	72	(65.8)	72	(65.8)	108	(98.8)
0.080	(2.0)	36	(32.9)	0.25	(6.4)	46	(1170)	36	(32.9)	36	(32.9)	72	(65.8)
0.090	(2.3)	36	(32.9)	0.25	(6.4)	46	(1170)	36	(32.9)	36	(32.9)	72	(65.8)
0.120 (4959)	(3.0)	36	(32.9)	0.5	(12.7)	46	(1170)	N/A	N/A	N/A	N/A	36	(32.9)
0.120 (4959)	=) (3.0)	36	(32.9)	0.25	(6.4)	46	(1170)	36	(32.9)	36	(32.9)	36	(32.9)

*Exception – 5915 (P) max. width 46 inches (1170 mm); 5925 (P) max. width 47 inches (1195 mm).

Slitting Tolerance

Standard slitting tolerance $\pm 1/32$ inch (± 0.031 inch, ± 0.8 mm).

Precision slitting with slitting tolerance of $\pm 1/64$ inch (± 0.016 in., ± 0.44 mm) is available on select products with minimum order of full web increments.

Core Size

All products are provided on a 3 inch ID Core (76.2 mm).

Converted Parts

In addition to standard and custom roll sizes available from 3M through the distribution network, 3MTM VHBTM Tapes are also available in limitless shapes and sizes through the 3M Converter network. For additional information, contact 3M Converter Markets at 1-800-223-7427 or on the web at www.3M.com/converter.

Shelf Life

All 3MTM VHBTM Tapes have a shelf life of 24 months from date of manufacture when stored at 40°F to 100°F (4°C to 38°C) and 0-95% relative humidity. The optimum storage conditions are 72°F (22°C) and 50% relative humidity.

Performance of tapes is not projected to change even after shelf life expires; however, 3M does suggest that 3MTM VHBTM Tapes are used prior to the shelf life date whenever possible.

The manufacturing date is available on all 3M[™] VHB[™] Tape cores as the lot number. The lot number, typically a 4 digit code, is a Julian date (Y D D D). The first digit refers to the year of manufacture, the last 3 digits refer to the days after January 1. Example: A lot number of 9266 would translate to a date of manufacture of Sept. 22 (266th day of year) in 2009. On most products this is found as the 4 digits after the "9" following the product number. For tapes printed continuously around the core (e.g. 3M[™] VHB[™] Tape 5952 family) the lot number typically will be the string of 4 digits preceding the product number.

Additional Typical Performance Characteristics

Note: The following technical information and data should be considered representative or typical only and should not be used for specification purposes.

640

630

330

Outgassing: 3M™ VHB™ Tapes	% TML	%VCM	%WVR	Dielectric Breakc (ASTM D149) 3M™ VHB™	(, , , , , , , , , , , , , , , , , , ,		3M™ VHB™ Tapes UL746C Listings - File MH 17478 Category QOQW2 Component - Polymeric Adhesive Systems, Electrical Equipmen					
4930	0.77	0.01	0.21	Tapes	(in volts/mil)	3M [™] VHB [™] Tapes/	· · ·	Temperat	ure Rating			
4932	2.41	0.66	0.23	4941	360	Product Families	Substrates	Minimum	Maximum			
4945	1.24	0.01	0.19	4926	330							
TMI Total Ma				5952	455	4919F, 4926, 4936,	Ceramic	-35°C	110°C			
TML - Total Mass Loss VCM - Volatile Condensible Materials			5925 4950	520 460	4936F, 4941, 4941F, 4947F, 4956, 4956F,	Aluminum, Galvanized steel, stainless steel, enameled steel, nickel coated	-35°C	90°C				

4920

4910

4611

WVR - Water Vapor Regained

NASA Reference Publication, "Outgassing Data for Selecting Spacecraft Materials", (11/18/2004) Available online at http://outgassing.nasa.gov

Dielectric Constant (ASTM D150)

(AOTIM D100)		
3M™ VHB™	Dielectric	Dissipation
Tapes	Constant	Factor
4941 at 1 kHz	2.29	0.0245
at 1 MHz	1.99	0.0374
5952 at 1 kHz	2.14	0.0065
at 1 MHz	1.95	0.0506
4950 at 1 kHz	2.28	0.0227
at 1 MHz	1.99	0.0370
4910 at 1 kHz	3.21	0.0214
at 1 MHz	2.68	0.0595
4611 at 1 kHz	2.80	0.0130
at 1 MHz	2.43	0.0564

Thermal Conductivity - K-value

3M™ VHB™ Tapes	<u>BTU in/</u> hr ft² °F	(w/mK)
4941	0.53	(0.08)
5952	0.37	(0.05)
4950/4945	0.63	(0.09)
4910	1.09	(0.16)
4611	0.77	(0.11)

R-Value = thickness K-value

(When units of K-value are BTU-in/hr ft² °F and thickness is given in inches.)

3M™ VHB™ Tapes	Volume Resistivity (in ohm-cm)	Surface Resistance (in ohms/square)
4941	2.1 x 10 ¹⁴	2.7 x 10 ¹⁴
5952	2.5 x 10 ¹⁴	>1016
4950	1.5 x 10¹⁵	>1016
4920	1.7 x 10 ¹⁵	>1016
4910	3.1 x 10 ¹⁵	>1016
4611	1.4 x 10 ¹⁵	>1016

Water Vapor Transmission Rate (WVTR) (ASTM F1249) at 38°C/100% RH

3M[™] VHB[™] Tapes

Resistivity (ASTM D257)

	•	
4950	14.0 g/(m ² da	iy)
4941	25.6 g/(m ² da	iy)
5952	37.1 g/(m² da	iy)

Typical 3M[™] VHB[™] Tape Properties for Modeling

Thermal Coefficient

of Expansion

1 x 10⁻⁴ in/in/°F 1.8 x 10⁻⁴ mm/mm/°C

Shear Modulus (@25°C. 1 Hz)

- 4950 Family: 6 x 105 Pa
- 4941 Family: 3 x 10⁵ Pa

(Shear Modulus is both temperature and frequency dependent).

Youngs Modulus: For VHB tapes the Youngs Modulus will be about 3 times the Shear Modulus.

Poisson's Ratio

0.49

Burn Characteristics 3M[™] VHB[™] Tape 5958FR

Meets FAR 25.853 (a) 12 second vertical burn, Appendix F, Part I (a)(ii).

Meets NBS Smoking Density (ASTM F814/E662). Meets Toxicity (Draeger Tube ABD0031, AITM 3.0005)

4919F, 4926, 4936,	Ceramic	-35°C	110°C
4936F, 4941, 4941F, 4947F, 4956, 4956F, 4979F	Aluminum, Galvanized steel, stainless steel, enameled steel, nickel coated ABS, glass (with or without silane coating) PVC, glass/epoxy, PBT, polycarbonate, acrylic/polyurethane paint, polyester paint	-35°C	90°C
	ABS	-35°C	75°C
4920, 4930, 4950	Aluminum, galvanized steel, enameled steel, stainless steel, ceramic, glass/epoxy	-35°C	110°C
	PBT, Acrylic	-35°C	90°C
	ABS, Polycarbonate, Rigid PVC	-35°C	75°C
4945, 4946	Phenolic, aluminum, galvanized steel, alkyd enamel	-35°C	110°C
	ABS, polycarbonate, polyimide, stainless steel, acrylic/polyurethane paint, polyester paint	-35°C	90°C
	unplasticized PVC	-35°C	75°C
5915, 5915P, 5925, 5925P, 5930, 5930P, 5952, 5952P 5962, 5962P	Polycarbonate, Primer 94 coated polycarbonate, aluminum, acrylic/ polyurethane paint, galvanized steel, steel, polyester paint, epoxy/polyester paint, epoxy paint, glass (with or without silane coating), stainless steel, enameled steel, glass epoxy, polybutylene terepithalate, Nylon [®] , Noryl [®] (PPE) polyphenenlene ether	-35°C	90°C

Rigid PVC, ABS

Cellulose Acetate Butyrate

Nylon, polycarbonate

Polycarbonate, aluminum

acrylic/polyurethane paint A current list can be found at www.ul.com (select certifications, search file MH17478)

ABS, rigid PVC

Polycarbonate, aluminum, acrylic/

polyurethane paint, polyester paint Stainless steel, aluminum, galvanized

steel, glass, glass/epoxy, phenolic

Acrylic

Acrylic

5915, 5925, 5930, 5952

4611 4646 4655

4905, 4910

5962

5952

4991

-35°C

-35°C

-35°C

-35°C

-35°C

-35°C

-35°C

-35°C

-35°C

75°C

90°C

80°C

90°C

90°C

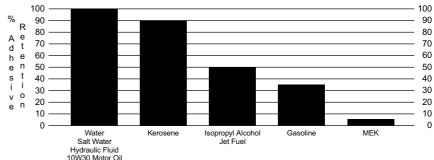
110°C

90°C

75°C

90°C

Solvent and Fuel Resistance



Glycol Antifreeze Test Method

Tape between stainless steel and aluminum foil.

- 72 hours dwell at room temperature.
- Solvent immersion for 72 hours.
- Test within 45 minutes after removing from solvent.
- 90° peel angle.
- 12 in./min. rate of peel
- · Peel adhesion compared to control.

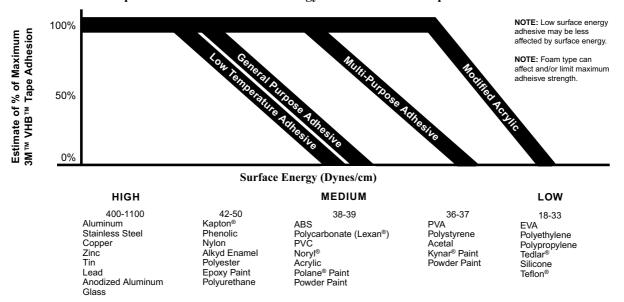
Note: Continuous submersion in chemical solutions is not recommended. The above information is presented to show that occasional chemical contact should not be detrimental to tape performance in most applications in ordinary use.

Design and Tape Selection Considerations

Choose the right tape for the substrate: Adhesives must flow onto the substrate surfaces in order to achieve intimate contact area and allow the molecular force of attraction to develop. The degree of flow of the adhesive on the substrate is largely determined by the surface energy of the substrate.



This illustration demonstrates the effect of surface energy on adhesive interfacial contact. High surface energy materials draw the adhesive closer for high bond strength.



Relationship of Adhesion and Surface Energy for 3MTM VHBTM Tape Adhesive Families

NOTES: There are a wide variety of formulations, surfaces finishes and surface treatments available on substrate materials which can affect adhesion. This chart is intended to provide only a rough estimate of the adhesion levels which can be expected on some common materials relative to a reference surface such as aluminum. Light abrasion of surface will significantly increase adhesion levels on many materials, except when using tapes 4952/4932.

- ► Use the right tape thickness: The necessary thickness of tape depends on the rigidity of substrates and their flatness irregularity. While the 3MTM VHBTM Tapes will conform to a certain amount of irregularity, they will not flow to fill gaps between the materials. For bonding rigid materials with normal flatness, consider use of tapes with thickness of 45 mils (1.1 mm) or greater. As the substrate flexibility increases thinner tapes can be considered.
- ► Use the right amount of tape: Because 3MTM VHBTM Tapes are viscoelastic by nature their strength and stiffness is a function of the rate at which they are stressed. They behave stronger with relatively faster rate of stress load (dynamic stresses) and will tend to show creep behavior with stress load acting over a long period of time (static stresses). As a general rule, for static loads, approximately four square inches of tape should be used for each pound of weight to be supported in order to prevent excessive creep. For dynamic loads, the dynamic performance characteristics provided on page 4 should be useful, factoring in the appropriate safety factors.
- ► Allow for thermal expansion/contraction: 3MTM VHBTM Tapes can perform well in applications where two bonded surfaces may expand and contract differentially. Assuming good adhesion to the substrates, the tapes can typically tolerate differential movement in the shear plane up to 3 times their thickness.
- ► Bond Flexibility: While an advantage for many applications where allowing differential movement is a benefit, the tape bonds are typically more flexible than alternative bonding methods. Suitable design modifications or periodic use of rigid fasteners or adhesives may be needed if additional stiffness is required.
- ► Severe Cold Temperature: Applications which require performance at severe cold temperatures must be thoroughly evaluated by the user if the intended use will subject the tape product to high impact stresses. A technical bulletin "3MTM VHBTM Tape Cold Temperature Performance" (70-0707-3991-0) is available for additional information.

Application Techniques

► Clean: Most substrates are best prepared by cleaning with a 50:50 mixture of isopropyl alcohol (IPA*) and water prior to applying 3MTM VHBTM Tapes.

Exceptions to the general procedure that may require additional surface preparation include:

- Heavy Oils: A degreaser or solvent-based cleaner may be required to remove heavy oil or grease from a surface and should be followed by cleaning with IPA/water.
- Abrasion: Abrading a surface, followed by cleaning with IPA/water, can remove heavy dirt or oxidation and can increase surface area to improve adhesion.
- Adhesion Promoters: Priming a surface can significantly improve initial and ultimate adhesion to many materials such as plastics and paints.
- **Porous surfaces:** Most porous and fibered materials such as wood, particleboard, concrete, etc. need to be sealed to provide a unified surface.
- Unique Materials: Special surface preparation may be needed for glass and glass-like materials, copper and copper containing metals, and plastics or rubber that contain components that migrate (e.g. plasticizers).

Refer to 3M Technical Bulletin "Surface Preparation for 3MTM VHBTM Tape Applications" for additional details and suggestions. (70-0704-8701-5)

*Note: These cleaner solutions contain greater than 250 g/l of volatile organic compounds (VOC). Please consult your local Air Quality Regulations to be sure the cleaner is compliant. When using solvents, be sure to follow the manufacturer's precautions and directions for use when handling such materials.

Pressure: Bond strength is dependent upon the amount of adhesive-to-surface contact developed. Firm application pressure develops better adhesive contact and helps improve bond strength. Typically, good surface contact can be attained by applying enough pressure to insure that the tape experiences approximately 15 psi (100 kPa) pressure. Either roller or platen pressure can be used. Note that rigid surfaces may require 2 or 3 times that much pressure to make the tape experience 15 psi.

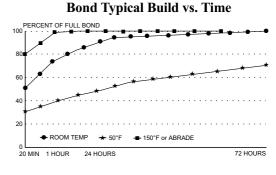
► **Temperature:** Ideal application temperature range is 70°F to 100°F (21°C to 38°C). Pressure sensitive adhesives use viscous flow to achieve substrate contact area. Minimum suggested application temperatures:

- 50°F (10°C): 3M[™] VHB[™] Tapes 4950, 5952, 4910, 4952, 4611, 4622 families.
- 60°F (15°C): 3MTM VHBTM Tapes 4941, 4945 families.
- 32°F (0°C): 3MTM VHBTM Tape 4951 families.

Note: Initial tape application to surfaces at temperatures below these suggested minimums is not recommended because the adhesive becomes too firm to adhere readily. However, once properly applied, low temperature holding is generally satisfactory.

To obtain good performance with all 3MTM VHBTM Tapes, it is important to ensure that the surfaces are dry and free of condensed moisture.

► Time: After application, the bond strength will increase as the adhesive flows onto the surface (also referred to as "wet out"). At room temperature approximately 50% of ultimate bond strength will be achieved after 20 minutes, 90% after 24 hours and 100% after 72 hours. This flow is faster at higher temperatures and slower at lower temperatures. Ultimate bond strength can be achieved more quickly (and in some cases bond strength can be increased) by exposure of the bond to elevated temperatures (e.g. 150°F [66°C] for 1 hour). This can provide better adhesive wetout onto the substrates. Abrasion of the surfaces or the use of primers/ adhesion promoters can also have the effect of increasing bond strength and achieving ultimate bond strength more quickly.



$3M^{TM} VHB^{TM} Tapes$

Special Cases:

Rough Surfaces with 3MTM VHBTM Tapes 4932/4952 – 3MTM VHBTM Tapes 4932/4952 were designed to adhere to many low surface energy substrates. Rough surfaces created by light abrasion or textured molds are typically detrimental to bond strength with this tape family.

Plasticized Vinyl – Plasticizers compounded in soft vinyl can migrate into adhesives and significantly change their performance characteristics. 3MTM VHBTM Tapes 4941 and 4945 families have very good plasticizer resistance and adhesion to many vinyl formulations. Because of the wide variation in vinyl formulations, however, evaluation by the user must be conducted with the specific vinyl used to ensure that performance will be satisfactory over time. Problems related to plasticizer migration can often be predicted by accelerated aging of assembled parts at 150°F (66°C) for one week).

Technical Information	The technical information, recommendations and other statements contained in this document are based upon tests or experience that 3M believes are reliable, but the accuracy or completeness of such information is not guaranteed.		
Product Use	and performance of a 3 the use and performan	3M product in a particular application and product, user is solely re	r's knowledge and control can affect the use on. Given the variety of factors that can affect esponsible for evaluating the 3M product and uitable for user's method of application.
Limited Warranty	in material and manufa INCLUDING BUT NOT FITNESS FOR A PART from the use or inability application or storage r WARRANTY EXPRESS MUST APPLY FOR A S PROCESS REQUIREM	Incture. 3M MAKES NO OTHER WA LIMITED TO, ANY IMPLIED WAR FICULAR PURPOSE. This limited v y to use 3M [™] VHB [™] Tape due to r not in accordance with 3M recomm SLY APPROVED AND ISSUED BY SPECIFIC APPLICATION WARRAN	that 3M [™] VHB [™] Tape will be free of defects RRANTIES, EXPRESS OR IMPLIED, RANTY OF MERCHANTABILITY OR warranty does not cover damage resulting misuse, workmanship in application, or lended procedures. AN APPLICATION 3M IS AN EXCEPTION. THE CUSTOMER ITY AND MEET ALL WARRANTY AND ION WARRANTY. CONTACT 3M FOR MORE AND CONDITIONS.
Limitation of Remedies and Liability	If the 3M [™] VHB [™] Tape is proved to be defective within the warranty period stated above. THE EXCLUSIVE REMEDY, AT 3M'S OPTION, SHALL BE TO REFUND THE PURCHASE PRICE OF OR TO REPAIR OR REPLACE THE DEFECTIVE 3M [™] VHB [™] TAPE. 3M shall not otherwise be liable for loss or damages, whether direct, indirect, special, incidental, or consequential, regardless of the legal theory asserted, including negligence, warranty, or strict liability. This Industrial Adhesives and Tapes Division product was manufactured under a 3M quality system registered to ISO 9001:2000 standards.		
SM Industrial Adhesives and Tapes 3M Center, Building 225-38-06 St. Paul, MN 55144-1000 800-362-3550 • 877-369-2923 (Fa www.3M.com/vhb		Exe Recycled Paper 40% pre-consumer 10% post-consumer	3M and VHB are trademarks of 3M Company. Kapton, Tedlar and Teflon are registered trademarks of E.I. Dupont De Nemours & Co. Inc. Kynar is a registered trademark of Arkema. Lexan and Noryl are registered trademarks of Sabic Innovative Plastics IP BV. Polane is a registered trademark of Swimc, Inc. Printed in U.S.A. ©3M 2010 70-0709-3863-7 (6/10)