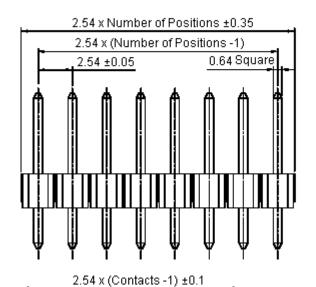


PART NO.

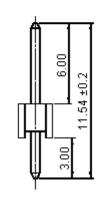
2211S-14G

		REVISIONS						
ECN #	REV	DESCRIPTION	DRAWN	DATE	CHECKD	DATE	APPRVD	DATE
-	Α	RELEASED	Veena	01/8/08	Suresh	01/8/08	G. C	15/8/08





Ф1.10



Dimensions : Millimetres

Specifications:

Current rating : 3A ac/dc. Voltage rating : 250V ac/dc. Maximum contact resistance : $20m\Omega$. Minimum insulation resistance : $1000M\Omega$.

Withstanding voltage : 600V ac for one minute.

Operating temperature range : -40°C to +105°C.

Material and Finish:

Insulator : High temperature plastic (PBT).

Insulator colour : Black.

Contact : Copper alloy.

Plated : Gold plated.

LDDAMAINO TITLE

This data sheet and its contents (the "Information") belong to the Premier Farnell Group (the "Group") or are licensed to it. No licence is granted for the use of it other than for information purposes in connection with the products to which it relates. No licence of any intellectual property rights is granted. The Information is subject to change without notice and replaces all data sheets previously supplied. The Information supplied is believed to be accurate but the Group assumes no responsibility for its accuracy or completeness, any error in or omission from it or for any use made of it. Users of this data sheet should check for themselves the Information and the suitability of the products for their purpose and not make any assumptions based on information included or omitted. Liability for loss or damage resulting from any reliance on the Information or use of it (including liability resulting from regigence or where the Group was aware of the possibility of such loss or damage arising) is excluded. This will not operate to limit or restrict the Group's liability for death or personal injury resulting from its negligence. SPC MULTICOMP is the registered trademark of the Group. © Premier Farnell plc 2008.

2.54 ±0.05

PCB Layout

UNLESS OTHERWISE
SPECIFIED,
DIMENSIONS ARE
FOR REFERENCE

PURPOSES ONLY.

TOLERANCES:

DRAWN BY:	DATE:
Veena	01/08/08
CHECKED BY:	DATE:
Suresh	01/08/08
APPROVED BY:	DATE:
G.Cook	15/08/08

≣:	DRAWING TITLE:								
8	Single Row Right Angle - 14 Way								
≣:	SIZE DWG NO.				ELECTRONIC FILE				REV
8				M10001422		2211S-XXG-F1_9_DWG			Α
≣:									
8	SCALE: NTS			U.O.M.: mm		SHEET:	1	OF	2



- 1	\Box	RT	E N	-
	РΑ	R I	IN	и.

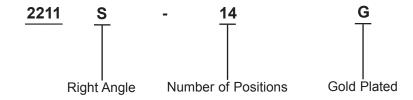
2211S-14G

		REVISIONS						
ECN #	REV	DESCRIPTION	DRAWN	DATE	CHECKD	DATE	APPRVD	DATE
-	Α	RELEASED	Veena	01/8/08	Suresh	01/8/08	G. C	15/8/08

Part Number Table

Description	Part Number
Header, 1 Row, Vertical, 14 Way	2211S-14G

Part Number Explanation:



Plated : G = Gold Plated.

http://www.farnell.com

http://www.newark.com

http://www.cpc.co.uk

SHEET:

This data sheet and its contents (the "Information") belong to the Premier Farnell Group (the "Group") or are licensed to it. No licence is granted for the use of it other than for information purposes in connection with the products to which it relates. No licence of any intellectual property rights is granted. The Information is subject to change without notice and replaces all data sheets previously supplied. The Information supplied is believed to be accurate but the Group assumes no responsibility for its accuracy or completeness, any error in or omission from it or for any use made of it. Users of this data sheet should check for themselves the Information and the suitability of the products for their purpose and not make any assumptions based on information included or omitted. Liability for loss or damage resulting from any reliance on the Information included or omitted. Liability for loss or damage resulting from any reliance on the Information or use of it (including liability resulting from negligence or where the Group was aware of the possibility of such loss or damage arising) is excluded. This will not operate to limit or restrict the Group's liability for death or personal injury resulting from this negligence. SPC MULTICOMP is the registered trademark of the Group. © Premier Famell plc 2008.

TOLENANCES:
UNLESS OTHERWISE SPECIFIED, DIMENSIONS ARE FOR REFERENCE PURPOSES ONLY.

DRAWN BY:	DATE:
Veena	01/08/08
CHECKED BY:	DATE:
Suresh	01/08/08
APPROVED BY:	DATE:
G.Cook	15/08/08

SCALE: NTS

	DRAWI	ING TITLE:		•		
			Single Row Right A	Angle	- 14 Way	
	SIZE	DWG NO.	M10001422	ELEC	TRONIC FILE	RE
_	Α		W110001422	2211S	-XXG-F1_9_DWG	Α

U.O.M.: mm