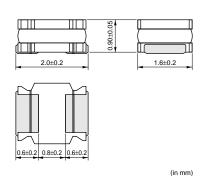
Data Sheet

Chip Coils for DC-DC Converter Wire Wound Type

LQH2MC_02 Series (0806 Size)

Dimension



■ Packaging						
Code	Packaging Minimum Quantit					
L	180mm Embossed Tape	3000				
В	Bulk(Bag)	100				

1

■ Rated Value (□: packaging code)

Part Number	Inductance	Inductance Test Frequency	Allowable DC Current (Based on Temperature Rise)	Allowable DC Current (Based on Inductance Change)	DC Resistance	Self Resonance Frequency (min.)
LQH2MCN1R0M02	1.0µH±20%	1MHz	485mA	-	0.30ohm±30%	100MHz
LQH2MCN1R5M02	1.5µH±20%	1MHz	445mA	-	0.40ohm±30%	95MHz
LQH2MCN2R2M02	2.2µH±20%	1MHz	425mA	-	0.48ohm±30%	70MHz
LQH2MCN3R3M02	3.3µH±20%	1MHz	375mA	-	0.60ohm±30%	65MHz
LQH2MCN4R7M02	4.7μH±20%	1MHz	300mA	-	0.80hm±30%	60MHz
LQH2MCN5R6M02	5.6µH±20%	1MHz	280mA	-	0.90hm±30%	60MHz
	6.8µH±20%	1MHz	255mA	-	1.0ohm±30%	55MHz
LQH2MCN8R2M02	8.2µH±20%	1MHz	235mA	-	1.1ohm±30%	50MHz
LQH2MCN100K02	10µH±10%	1MHz	225mA	-	1.20hm±30%	48MHz
LQH2MCN120K02	12µH±10%	1MHz	210mA	-	1.40hm±30%	44MHz
LQH2MCN150K02	15µH±10%	1MHz	200mA	-	1.60hm±30%	40MHz
LQH2MCN180K02	18µH±10%	1MHz	190mA	-	1.80hm±30%	35MHz
LQH2MCN220K02	22µH±10%	1MHz	185mA	-	2.10hm±30%	30MHz
LQH2MCN270K02	27µH±10%	1MHz	180mA	-	2.50hm±30%	30MHz
LQH2MCN330K02	33µH±10%	1MHz	160mA	-	2.80hm±30%	28MHz
LQH2MCN390K02	39µH±10%	1MHz	125mA	-	4.4ohm±30%	24MHz
LQH2MCN470K02	47µH±10%	1MHz	120mA	-	5.10hm±30%	18MHz
LQH2MCN560K02	56µH±10%	1MHz	110mA	-	5.7ohm±30%	17MHz
LQH2MCN680K02	68µH±10%	1MHz	100mA	-	6.60hm±30%	14MHz
LQH2MCN820K02	82µH±10%	1MHz	90mA	-	7.50hm±30%	14MHz

Operating Temperature Range: -40°C to +85°C

Only for reflow soldering.

Continued on the following page.

• This data sheet is applied for CHIP COIL used for General Electronics equipment for your design.

A Note:

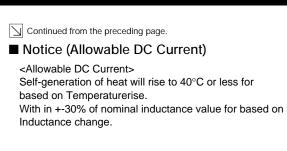
1. This datasheet is downloaded from the website of Murata Manufacturing co., ltd. Therefore, it's specifications are subject to change or our products in it may be discontinued without advance notice. Please check with our sales representatives or product engineers before ordering.

2. This datasheet has only typical specifications because there is no space for detailed specifications. Therefore, please approve our product specifications or transact the approval sheet for product specifications before ordering.

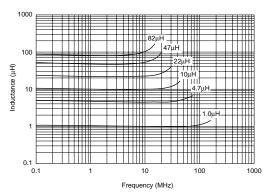


Murata Manufacturing Co., Ltd. http://www.murata.com/

2



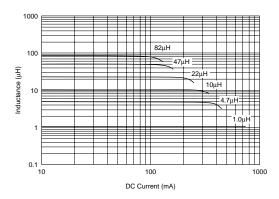
■ Inductance - Frequency Characteristics (Typ.)



■ ①Caution/Notice

①Caution (Rating) Do not use products beyond the rated current as this may create excessive heat.





Notice

Data Sheet

Solderability of Tin plating termination chip might be deteriorated when low temperature soldering profile where peak solder temperature is below the Tin melting point is used. Please confirm the solderability of Tin plating termination chip before use.

• This data sheet is applied for CHIP COIL used for General Electronics equipment for your design.

A Note:

1. This datasheet is downloaded from the website of Murata Manufacturing co., ltd. Therefore, it's specifications are subject to change or our products in it may be discontinued without advance notice. Please check with our sales representatives or product engineers before ordering.

2. This datasheet has only typical specifications because there is no space for detailed specifications. Therefore, please approve our product specifications or transact the approval sheet for product specifications before ordering.

