
452/454 Series Fuse RoHS HF









Agency Approvals

AGENCY	AGENCY FILE NUMBER	AMPERE RANGE	
71	E10480	375mA - 7A	
(LR29862	375mA - 7A	
PS	NBK030205-E10480B	1A - 5A	

Electrical Characteristics for Series

% of Ampere Rating	Opening Time
100%	4 hours, Minimum
200%	1 sec., Min.; 60 sec., Max.
300%	0.2 sec., Min.; 3 sec., Max
800%	0.02 sec., Min.; 0.1 sec., Max.

Description

The NANO² Slo-Blo® fuse has enhanced inrush withstand characteristics over the NANO² Fast-Acting fuse. The unique time delay feature of this fuse design helps solve the problem of nuisance "opening" by accommodating inrush currents that normally cause a fast-acting fuse to open.

Features

- Time-Lag (Slo-Blo)
- Small size
- Wide range of current rating available (375mA to 5Ă)
- Wide operating temperature range
- Low temperature de-rating
- RoHS compliant
- Halogen Free

Applications

- Notebook PC
- LCD/PDPTV
- LCD monitor
- LCD/PDP panel
- LCD backlight inverter
- Portable DVD player
- Power supply
- Networking
- PC server
- Cooling fan system
- Storage system

- Telecom system
- Wireless basestation
- White goods
- Game console
- Office Automation equipment
- Battery charging circuit protection
- Industrial equipment
- Medical equipment
- Automotive

Electrical Specifications by Item

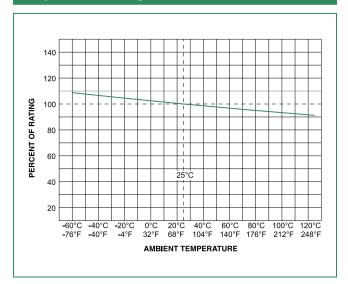
Ampere		Max		Nominal Cold	Nominal	Agency Approvals		
Rating (A)	Amp Code	Voltage Rating (V)	Interrupting Rating	Resistance (Ohms)	Melting I²t (A²sec)	<i>W</i>	(1)	PS
0.375	.375	125		1.2000	0.101	х	X	
0.500	.500	125	50 amperes @ 125 VAC/VDC 300 amperes @ 32 VDC PSE: 100 amperes @ 100 VAC	0.7000	0.240	х	x	
0.750	.750	125		0.3600	0.904	Х	Х	
001.	001.	125		0.2250	1.98	х	X	x
1.50	01.5	125		0.0930	3.65	Х	Х	Х
2.00	002.	125		0.0625	8.20	х	х	×
2.50	02.5	125		0.0450	15.0	Х	Х	х
3.00	003.	125		0.0340	20.16	Х	Х	х
3.50	03.5	125		0.0224	26.53	Х	Х	X
4.00	004.	125		0.0186	34.40	Х	Х	х
5.00	005.	125		0.0136	53.72	Х	Х	Х
7.00	007.	72	50 amperes @ 72 VAC 50 amperes @ 60 VDC	0.0105	123.83	х	х	

Notes:

- I²t calculated at 8ms.
- Resistance is measured at 10% of rated current, 25°C



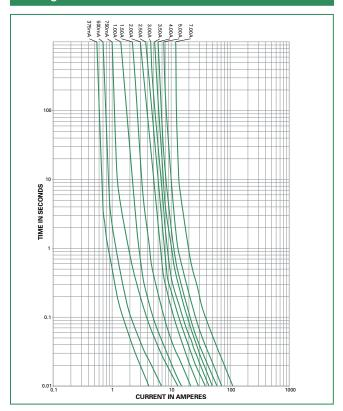
Temperature Rerating Curve



Note:

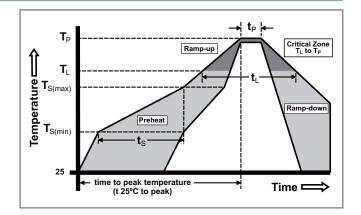
1. Derating depicted in this curve is in addition to the standard derating of 25% for continuous operation.

Average Time Current Curves



Soldering Parameters

Reflow Condition		Pb – Free assembly	
Pre Heat	-Temperature Min (T _{s(min)})	150°C	
	-Temperature Max (T _{s(max)})	200°C	
	-Time (Min to Max) (t _s)	60 – 120 secs	
Average ramp up rate (Liquidus Temp (T _L) to peak		5°C/second max.	
T _{S(max)} to T _L - Ramp-up Rate		5°C/second max.	
Reflow	-Temperature (T _L) (Liquidus)	217°C	
	-Temperature (t _L)	60 - 90 seconds	
PeakTemperature (T _p)		250 ^{+0/-5} °C	
Time within 5°C of actual peak Temperature (t _p)		20 – 40 seconds	
Ramp-down Rate		5°C/second max.	
Time 25°C to peak Temperature (T _p)		8 minutes max.	
Do not exceed		260°C	
		260°C Peak	



Wave Soldering Parameters

Temperature, 3 seconds max.

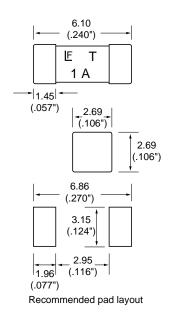


Product Characteristics

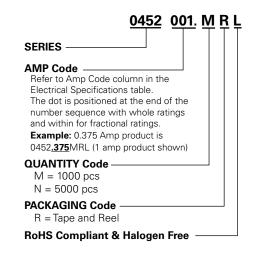
Materials	Body: Ceramic Terminations: Gold-plated Caps (452) / Silver-plated Caps (454)		
Product Marking	Brand, Ampere Rating		
Operating Temperature	-55°C to 125°C		
Moisture Sensitivity Level	Level 1, J-STD-020C		
Solderability	MIL-STD-202, Method 208		
Insulation Resistance (after Opening)	MIL-STD-202, Method 302, Test Condition A (10,000 ohms minimum)		

Thermal Shock	MIL-STD-202, Method 107, Test Condition B, 5 cycles, -65°C / +125°C, 15 minutes @ each extreme		
Mechanical Shock	MIL-STD-202, Method 213, Test I: Deenergized. 100G's pk amplitude, sawtooth wave 6ms duration, 3 cycles XYZ+xyz = 18 shocks		
Vibration	MIL-STD-202, Method 201: 0.03" amplitude, 10-55 Hz in 1 min. 2hrs each XYZ=6hrs		
Moisture Resistance	MIL-STD-202, Method 106, 10 cycles		
Salt Spray	MIL-STD-202, Method 101, Test Condition B (48hrs)		
Resistance to Soldering Heat	MIL-STD-202, Method 210, Test condition B (10 sec at 260°C)		

Dimensions



Part Numbering System



NOTE: "L" suffix applies to 452 series only

452 series may be ordered as either "RoHS and HF" ("L" suffix) or non-RoHS (no suffix) version.

454 series is available only as "RoHS and HF" version and does not require "L" suffix. Please do not include "L" suffix within 454 series ordering instructions.

Packaging

Packaging Option	Packaging Specification	Quantity	Quantity & Packaging Code
12mm Tape and Reel	EIA RS-481-1 (IEC 286, part 3)	5000	NR
12mm Tape and Reel	EIA RS-481-1 (IEC 286, part 3)	1000	MR

