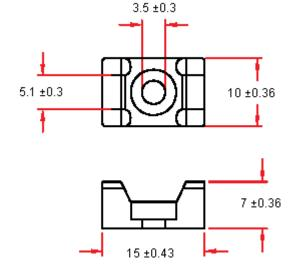


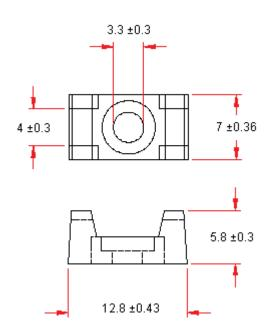
PART NO.

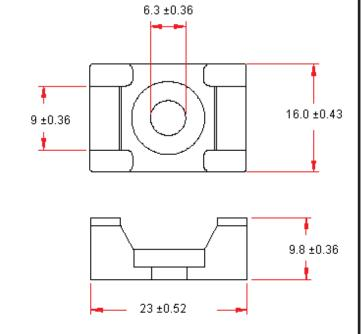
HC - Series

REVISIONS								
ECN#	REV	DESCRIPTION	DRAWN	DATE	CHECKD	DATE	APPRVD	DATE
-	А	RELEASED	Sreejesh	17/11/09	Jagan	17/11/09	Farnell	01/12/09

HC-1 HC-1S HC-2







This data sheet and its contents (the "Information") belong to the Premier Farnell Group (the "Group") or are licensed to it. No licence is granted for the use of it other than for information purposes in connection with the products to which it relates. No licence of any intellectual property rights is granted. The Information is subject to change without notice and replaces all data sheets previously supplied. The Information supplied is believed to be accurate but the Group assumes no responsibility for its accuracy or completeness, any error in or omission from it or for any use made of it. Users of this data sheet should check for themselves the Information and the suitability of the products for their purpose and not make any assumptions based on information included or omitted. Liability for loss or damage resulting from any reliance on the Information or use of it (including liability resulting from engligence or where the Group was aware of the possibility of such loss or damage arising) is excluded. This will not operate to limit or restrict the Group's liability for death or personal injury resulting from its negligence.

TOLERANCES:

UNLESS OTHERWISE SPECIFIED, DIMENSIONS ARE FOR REFERENCE PURPOSES ONLY.

DRAWN BY:	DATE:
Veena	17/11/09
CHECKED BY:	DATE:
Jagan	17/11/09
APPROVED BY:	DATE:
Farnell	01/12/09

DRA	DRAWING TITLE:						
	Tie Mount						
SIZE A	DWG NO.	P10002416	ELEC HC-	REV A			
SCALE: NTS		U.O.M.: mm		SHEET: 1 O	F 2		

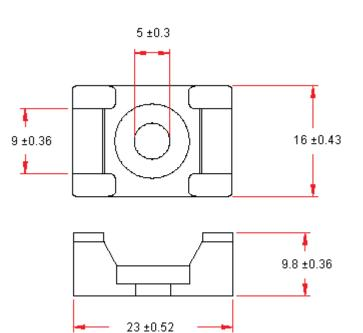


PART NO.

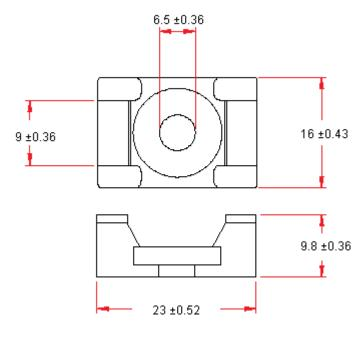
HC - Series

		REVISIONS						
ECN # REV DESCRIPTION [DRAWN	DATE	CHECKD	DATE	APPRVD	DATE	
-	А	RELEASED	Sreejesh	17/11/09	Jagan	17/11/09	Farnell	01/12/09

HC-2S



HC-2L



Part Number Table

Description	Part Number
Tie Mount, Natural, 5.1mm, PK100	HC-1
Tie Mount, Natural, 4.0mm, PK100	HC-1S
Tie Mount, Natural, 9mm, PK100	HC-2
	HC-2S
	HC-2L

http://www.farnell.com

http://www.newark.com

http://www.cpc.co.uk

This data sheet and its contents (the "Information") belong to the Premier Farnell Group (the "Group") or are licensed to it. No licence is granted for the use of it other than for information purposes in connection with the products to which it relates. No licence of any intellectual property rights is granted. The Information is subject to change without notice and replaces all data sheets previously supplied. The Information supplied is believed to be accurate but the Group assumes no responsibility for its accuracy or completeness, any error in or omission from it or for any use made of it. Users of this data sheet should check for themselves the Information and the suitability of the products for their purpose and not make any assumptions based on information included or omitted. Liability for loss or damage resulting from any reliance on the Information or use of it (including liability resulting from negligence or where the Group was aware of the possibility of such loss or damage arising) is excluded. This will not operate to limit or restrict the Group's liability for death or personal injury resulting from its negligence.

SPC PRO POWER is the registered trademark of the Group, © Premier Farnell pic 2009.

TOLERANCES:
UNLESS OTHERWISE

SPECIFIED, DIMENSIONS ARE FOR REFERENCE PURPOSES ONLY.

	DRAWN BY:	DATE:
	Sreejesh	17/11/09
	CHECKED BY:	DATE:
	Jagan	17/11/09
	APPROVED BY:	DATE:
	Farnell	01/12/09

Ī	DRAV	VING TITLE:					
Tie Mount							
$\frac{1}{2}$	size A	DWG NO.	P10002416	ELECTRONIC FILE HC-1_DWG			REV A
SCALE: NTS		E: NTS	U.O.M.: mm		SHEET: 2	OF	2