### Datasheet: K84-603.HG - Green Halo Illuminated Pushbutton



## Description:

Panel mount halo illuminated bezel pushbutton for 22.5mm mounting. One normally open contact, momentary action. Switch sealed to IP67 from the front and fitted with raised profile natural anodised flat aluminium lens. High brightness green 24VDC LED illumination. Connection with four 2.8 x 0.8mm plug-in terminals.

# Specifications:

### Switching system

Short-travel switching system with 2 independent contact points and tactile operation. Guarantees reliable switching even of very light loads. Fitted with one normally-open contact.

#### Material

Actuator housing Makrolon, lens anodised aluminium Switching element thermoplastic polyester (PET, PBT), as per UL 94 V0 and Polyacetale (POM), as per UL 94 HB Contact material silver alloy gold-plated

### **Mechanical characteristics**

Mounting hole Ø 22.5mm

Tightening torque Fixing nut max. 80Ncm

Terminals Plug-in terminals 2.8 x 0.8mm (solderable)

Actuating force 4.0N ±0.2N (measured at the lens)

Actuating travel ~0.5mm

Resistance to heat 350°C, 10 s (when using a soldering iron)

of soldering as per EN IEC 60068-2-20

Mechanical lifetime 1 million cycles of operations

#### **Electrical characteristics**

Illumination Single-chip LED, green 24V

Switching element 1 million cycles of operation 24VDC,

100mA at 240Ω

Voltage 50mVAC/DC...42VAC/DC

Current 10uA...100mA ,Maximum power 2W

Electrostatic breakdown As per IEC 61000-4-2, m0 in plastic front panel

Value: Plastic case ≥15kV Environmental conditions

Storage temperature –40°C...+85°C

Operating temperature -25°C...+70°C

Protection degree front side IP67 per EN IEC 60529

Certifications CE conformity declaration / RoHS

**EAO Switch components in complete switch** 

Illuminated pushbutton actuator translucent bezel IP67 sealed: 84-1091.7

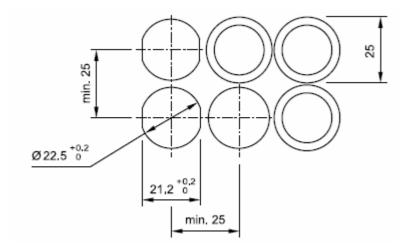
Natural aluminium lens with raised profile flat top: 84-7205.800A

Switching element 1NOwith green LED, 24VDC: 84-8511.5620

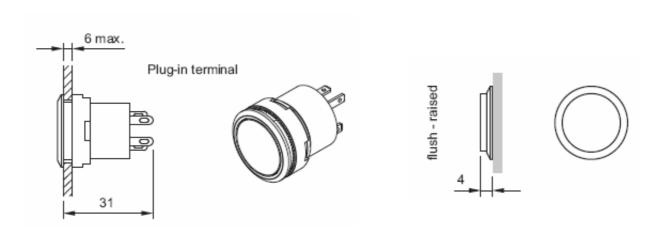
EAO reserves the right to alter specifications without further notice



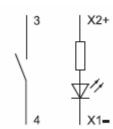
## **Mounting Details**



# **Mechanical Drawing**



## **Circuit Drawing**



### **Useful Links:**

Full Data on EAO Series 84 Switch Range

http://www.eao.com/global/en/Catalogues/PDF\_Data\_with\_drawings/EAO\_Recommended\_Series/EAO-Series-84-Full-Data.pdf

