## **Encapsulated PSU**

## **KAM10 Series**

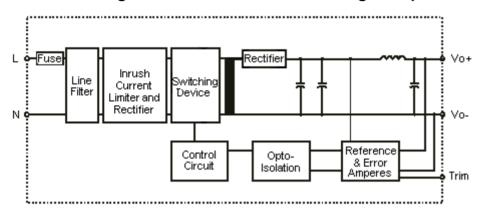




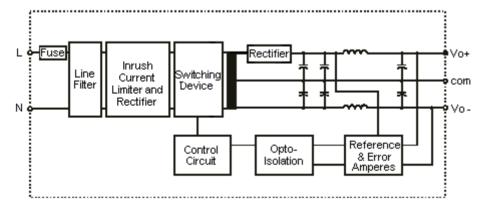
#### Features:

- AC/DC power module.
- Universal input 85 to 265V ac.
- High efficiency up to 78%.
- Short circuit protection.
- Internal input filter.
- 2 years warranty.

## Block diagram for KAM10 series with single output



#### Block diagram for KAM10 series with dual output





# **Encapsulated PSU**KAM10 Series



## **Specifications:**

All specifications typical at nominal line, full load, 25°C unless otherwise noticed.

Characteristics	Conditions	Minimum	Typical	Maximum	Unit
Switching frequency	Vi nominal, lo nominal	-	100	-	KHz
Isolation voltage	Input/output	3000	_	-	V ac
Isolation resistance	Input/output, at 500V dc	100	-	-	MΩ
Ambient temperature	Operating at Vi nominal, lo nominal	-20	_	+71	°C
Case temperature	Operating at Virioninal, to nominal	-	_	+80	-
Derating	Vi nominal, lo nominal +51 to +71°C	-	_	2	%/°C
Storage temperature	Non-operational	-40	_	+100	°C
MTBF	According to MIL-HDBK-217F, GF40	-	255,000	-	Hrs
Relative humidity	Vi nominal, lo nominal	-	-	95	% RH
Dimension	(L) 76.2 x (W) 50.8 x (H) 22.6	-	_	-	mm
Cooling	Free air convection	-	_	-	-
Case material	Plastic	-	-	-	-

## **Input Specifications**

Characteristics	Conditions		Minimum	Typical	Maximum	Unit
Rated input voltage	lo nominal		85	-	265	V ac
Input voltage range	lo nominal	AC in	- 65	-	200	v ac
	io nominai	DC in	120	-	370	V dc
Line frequency	Vi nominal, lo nominal		47	-	63	Hz
Inrush current	lo nominal	Vi : 115V ac	-	-	10	۸
		Vi : 230V ac	-	-	18	А

## **Output Specifications**

Characteristics		Minimum	Typical	Maximum	Unit	
Output voltage accuracy	Vi nor	Vi nominal, lo nominal			±2	
	Viil	single output models	0	-	-	
Minimum load	Vi nominal	dual output models (each output)		-	-	
Line regulation	lo nominal, Vi	minimum to Vi maximum	-	-	±1	%
Load regulation	Vi nominal	single output models	-	-	±2	
	lo minimum to lo nominal	dual output models	-	-		
Transient recovery time	Vi nominal, lo no	nominal, lo nominal = I ⇔ 0.5 lo nominal		1000	-	μS
Temperature coefficient	Vi nor	ninal, lo nominal	-	-	±0.02	%/°C
Dinale and naise	Vi nominal, lo nominal,	3.3V models	-	-	100-	\/
Ripple and noise	BW = 20MHz	5V to 24V models	Vout x 1% p-p maximum			mV
External trim ADJ Range I) (for single output only)	L- 50/ t- 4000/	3.3V models	-5	-	+5	0/
	lo = 5% to 100%	5V to 24V models	-10	-	+10	%
Efficiency	Vi nomina		Up to	o 78%		

http://www.farnell.com http://www.newark.com http://www.cpc.co.uk



## **Encapsulated PSU**

## **KAM10 Series**

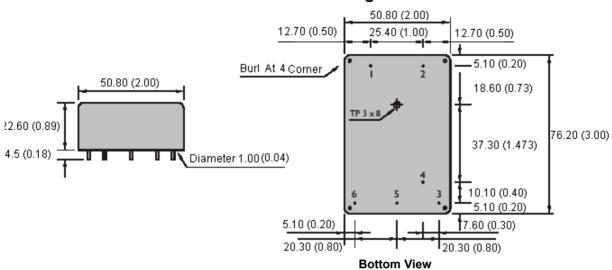


Dimensions: Millimetres

### **Control Protection**

Input fuse	T2A/250V ac internal			
Output short circuit	By current limited			

## **Mechanism and Pin Configuration**



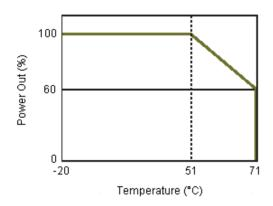
## **Physical Characteristics**

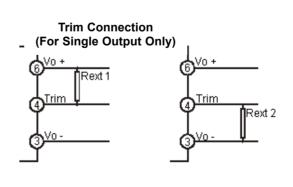
Case size	76.2 x 50.8 x 22.6mm (3 x 2 x 0.89 inches)
Case material	Plastic
Weight	160g

## **General Pin Assignment**

PIN Number	1	2	3	4	5	6
Single	AC IN	AC IN	Vo-	Trim	No Pin	Vo+
Dual	AO IIV		Vo- or +3.3V	No Pin	com	Vo+ or +5V

## **Derating**





http://www.farnell.com http://www.newark.com http://www.cpc.co.uk



# **Encapsulated PSU**KAM10 Series



### Typical resistor values for various output voltage adjustment settings

_	Re	xt 1	Rext 2		
Туре	Uo nominal -5% (KΩ)	Uo nominal -10% (KΩ)	Uo nominal +5% (KΩ)	Uo nominal +10% (KΩ)	
KAM 1005	39	15	9.1	2.2	
KAM 1012	51	20	10	2	
KAM 1024	130	56	12	2	

## **Specification Table**

Description	Туре	Input Voltage (V ac)	Output Wattage (Watts)	Output Voltage (V dc)	Output Current (mA)	EFF (Typical) (%)	EFF (Minimum) (%)	Part Number
PSU, Encapsulated	Single Output		10	+5	2000	72	70	KAM1005
	Single Output			+12	840	77	75	KAM1012
	Dual Output	85 to 265		+12	±420			KAM1012D
	Duai Output			+15	±335		74	KAM1015D
	Single Output			+24	420	78	76	KAM1024

Disclaimer This data sheet and its contents (the "Information") belong to the Premier Farnell Group (the "Group") or are licensed to it. No licence is granted for the use of it other than for information purposes in connection with the products to which it relates. No licence of any intellectual property rights is granted. The Information is subject to change without notice and replaces all data sheets previously supplied. The Information supplied is believed to be accurate but the Group assumes no responsibility for its accuracy or completeness, any error in or omission from it or for any use made of it. Users of this data sheet should check for themselves the Information and the suitability of the products for their purpose and not make any assumptions based on information included or omitted. Liability for loss or damage resulting from any reliance on the Information or use of it (including liability resulting from negligence or where the Group was aware of the possibility of such loss or damage arising) is excluded. This will not operate to limit or restrict the Group's liability for death or personal injury resulting from its negligence. SPC Multicomp is the registered trademark of the Group. © Premier Farnell plc 2009.



