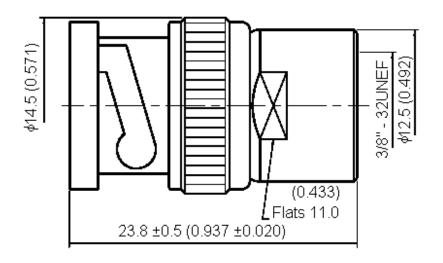
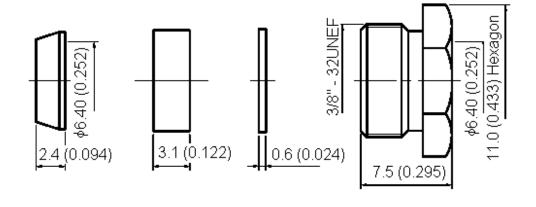


PART NO.

13-04-19 TSS RG59

		REVISIONS						
ECN#	N # REV DESCRIPTION		DRAWN	DATE	CHECKD	DATE	APPRVD	DATE
-	А	RELEASED		01/9/07	Suresh	01/9/07	G. C	18/9/07



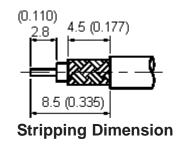


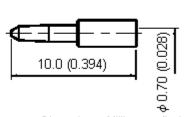
Specifications:

Bodies : Brass per JIS-C3604. Centre Contact : Brass per JIS-C3604.

Insulation : Teflon per ASTM D1457 and ASTM D1710.

Part to be clean and free of burrs.





Dimensions: Millimetres (Inches)

This data sheet and its contents (the "Information") belong to the Premier Farnell Group (the "Group") or are licensed to it. No licence is granted for the use of it other than for information purposes in connection with the products to which it relates. No licence of any intellectual property rights is granted. The Information is subject to change without notice and replaces all data sheets previously supplied. The Information supplied is believed to be accurate but the Group assumes no responsibility for its accuracy or completeness, any error in or omission from it or for any use made of it. Users of this data sheet should check for themselves the Information and the suitability of the products for their purpose and not make any assumptions based on information included or omitted. Liability for loss or damage resulting from any reliance on the Information or use of it (including liability resulting from negligence or where the Group was aware of the possibility of such loss or damage arising) is excluded. This will not operate to limit or restrict the Group's liability for death or personal injury resulting from its registered trademark of the Group. © Premier Farnell pic 2007.

	UNLESS OTHERWISE SPECIFIED, DIMENSIONS ARE FOR REFERENCE
	SPECIFIED,
	DIMENSIONS ARE
r	FOR REFERENCE
	PURPOSES ONLY.

TOLERANCES:

	DRAWN BY:	DATE:
	Kavitha	01/09/07
	CHECKED BY:	DATE:
	Suresh	01/09/07
	APPROVED BY:	DATE:
	G.Cook	18/09/07

Ξ:	DRAWING TITLE:								
7] 13-04-19 TSS RG59								
Ξ:	SIZE DWG NO.				ELEC	REV			
7	Α		ſ	M10000452	116	9577_DW	/G		Α
Ξ:									
7	SCALE: NTS			U.O.M.: mm (Inches)		SHEET:	1	OF	2



PART NO.

13-04-19 TSS RG59

	REVISIONS					·		·
ECN#			DRAWN	DATE	CHECKD	DATE	APPRVD	DATE
-			Kavitha	01/9/07	Suresh	01/9/07	G. C	18/9/07

Specification Table

Number	Description	Material	Finish	Part Number
1	Shell	D	Oil and 70 2 Maintine	
2	Body	Brass	Silver 70µ" Minimum	
3	Insulation	Teflon	None	
4	Gasket	Silicone	Red	
5	Washer	Brass	Nickel 100μ" Minimum	
6	Spring Washer	SK-5	Silver 70µ" Minimum	13-04-19 TSS RG59
7	Washer	Drace	Nickel 100μ" Minimum	
8	Braid Clamp	Brass	Silver 70µ" Minimum	
9	Gasket	Silicone	Red	
10	Washer			
11	Nut	Brass	Silver 70µ" Minimum	
12	Centre Contact			

http://www.farnell.com

http://www.newark.com

http://www.cpc.co.uk

This data sheet and its contents (the "Information") belong to the Premier Farnell Group (the "Group") or are licensed to it. No licence is granted for the use of it other than for information purposes in connection with the products to which it relates. No licence of any intellectual property rights is granted. The Information is subject to change without notice and replaces all data sheets previously supplied. The Information supplied is believed to be accurate but the Group assumes no responsibility for its accuracy or completeness, any error in or omission from it or for any use made of it. Users of this data sheet should check for themselves the Information and the suitability of the products for their purpose and not make any assumptions based on information included or oats sneet should check for themselves the information and the suitability of the prod-ucts for their purpose and not make any assumptions based on information included or omitted. Liability for loss or damage resulting from any reliance on the Information or use of it (including liability resulting from negligence or where the Group was aware of the possibility of such loss or damage arising) is excluded. This will not operate to limit or restrict the Group's liability for death or personal injury resulting from its negligence. SPC MULTICOMP is the registered trademark of the Group. © Premier Farnell pic 2007.

TOLERANCES:
UNLESS OTHERWISE SPECIFIED, DIMENSIONS ARE FOR REFERENCE PURPOSES ONLY.

	DRAWN BY:	DATE:			
	Kavitha	01/09/07			
	CHECKED BY:	DATE:			
	Suresh	01/09/07			
	APPROVED BY:	DATE:			
	G.Cook	18/09/07			

	DRAWI	NG TITLE:	13-04-19 T	-SS E	C50				
	13-04-17 133 1037								
	SIZE	DWG NO.	M10000452	ELEC		REV			
_	Α		W110000432	116	9577_DW	/G		Α	
SCALE: NTS			U.O.M.: mm (Inches)		SHEET:	2	OF	2	