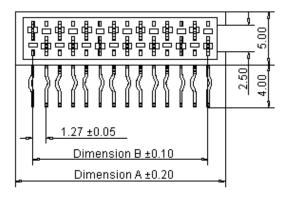
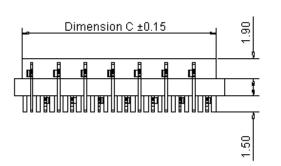
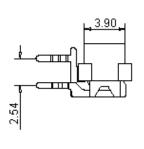


#### 4409AR-10-A

REVISIONS					·	·		·
ECN #	REV	DESCRIPTION	DRAWN	DATE	CHECKD	DATE	APPRVD	DATE
-	Α	RELEASED	Priya	26/4/08	Suresh	26/4/08	G. C	11/5/08

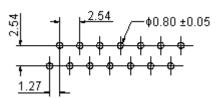






**Dimensions: Millimetres** 

### **Recommended PCB Layout**



Dimensions: Millimetres

This data sheet and its contents (the "Information") belong to the Premier Farnell Group (the "Group") or are licensed to it. No licence is granted for the use of it other than for information purposes in connection with the products to which it relates. No licence of any intellectual property rights is granted. The Information is subject to change without notice and replaces all data sheets previously supplied. The Information supplied is believed to be accurate but the Group assumes no responsibility for its accuracy or completeness, any error in or omission from it or for any use made of it. Users of this data sheet should check for themselves the Information and the suitability of the products for their purpose and not make any assumptions based on information included or omitted. Liability for loss or damage resulting from any reliance on the Information or use of it (including liability resulting from negligence or where the Group was aware of the possibility of such loss or damage arising) is excluded. This will not operate to limit or restrict the Group's liability for death or personal injury resulting from its negligence. SPC MULTICOMP is the registered trademark of the Group. © Premier Farnell pic 2008

T	(	)L	E	R	41	10	CE	S:

UNLESS OTHERWISE SPECIFIED, **DIMENSIONS ARE** FOR REFERENCE PURPOSES ONLY.

DRAWN BY:	DATE:
Priya	26/04/08
CHECKED BY:	DATE:
Suresh	26/04/08
APPROVED BY:	DATE:
G.Cook	11/05/08

# DRAWING TITLE: Side Entry Socket - With Lock 10 Way

DWG NO. **ELECTRONIC FILE REV** SIZE M10000914 Α Α 4409AP & AR\_13\_DWG

SCALE: NTS U.O.M.: mm SHEET: 1 OF 2

# **Specifications:**

Current rating : 1.0A ac/dc. Voltage rating : 30V ac/dc. Maximum contact resistance : 20m ohm. Minimum insulation resistance : 1000M ohm.

Withstanding voltage : 500V ac for one minute. : -40°C to +105°C.

Operating temperature range

**Material and Finish** 

Insulator : High tempature plastic.

Contact : Copper alloy. Plating : Selective plated.



I FANTINO.	ı	PAR <sup>1</sup>	ΓNO.
------------	---	------------------	------


4409AR-10-A

REVISIONS								
ECN #	REV	DESCRIPTION	DRAWN	DATE	CHECKD	DATE	APPRVD	DATE
-	Α	RELEASED	Priya	26/4/08	Suresh	26/4/08	G. C	11/5/08

# **Part Number Table**

Description	Part Number
Socket, Side Entry, Lock, 10 Way	4409AR-10-A

# **Part Number Explanation:**



http://www.farnell.com

http://www.newark.com

http://www.cpc.co.uk

**REV** 

SHEET: 2 OF 2

This data sheet and its contents (the "Information") belong to the Premier Farnell Group (the "Group") or are licensed to it. No licence is granted for the use of it other than for information purposes in connection with the products to which it relates. No licence of any intellectual property rights is granted. The Information is subject to change without notice and replaces all data sheets previously supplied. The Information supplied is believed to be accurate but the Group assumes no responsibility for its accuracy or completeness, any error in or omission from it or for any use made of it. Users of this data sheet should check for themselves the Information and the suitability of the products for their purpose and not make any assumptions based on information included or omitted. Liability for loss or damage resulting from any reliance on the Information included or omitted. Liability for loss or damage resulting from any reliance on the Information or use of it (including liability resulting from negligence or where the Group was aware of the possibility of such loss or damage arising) is excluded. This will not operate to limit or restrict the Group's liability for death or personal injury resulting from this negligence. SPC MULTICOMP is the registered trademark of the Group. © Premier Famell plc 2008.

UNLESS OTHERWISE
SPECIFIED,
DIMENSIONS ARE
FOR REFERENCE
PURPOSES ONLY.

DRAWN BY:	DATE:
Priya	26/04/08
CHECKED BY:	DATE:
Suresh	26/04/08
APPROVED BY:	DATE:
G.Cook	11/05/08

SCALE: NTS

DRAWI	NG TITLE:			
		Side Entry Socket - W	ith Lock 10 Way	
SIZE <b>A</b>	DWG NO.	M10000914	ELECTRONIC FILE 4409AP & AR_13_DWG	

U.O.M.: mm