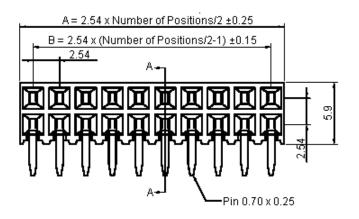
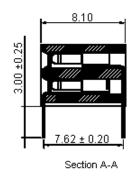


2214BR-22G

REVISIONS								
ECN #	REV	DESCRIPTION	DRAWN	DATE	CHECKD	DATE	APPRVD	DATE
-	Α	RELEASED	Veena	02/8/08	Suresh	02/8/08	G. C	17/8/08





Specifications:

 $\begin{array}{lll} \text{Current rating} & : 3.0 \text{A ac/dc.} \\ \text{Voltage rating} & : 250 \text{V ac/dc.} \\ \text{Maximum contact resistance} & : 20 \text{m}\Omega. \\ \text{Minimum insulation resistance} & : 1000 \text{M}\Omega. \\ \end{array}$

Withstanding voltage : 600V ac/minute.

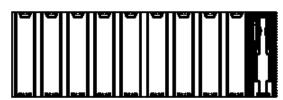
Operating temperature rating : -40°C to +105°C.

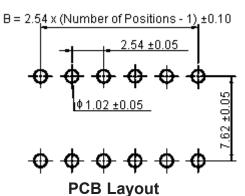
Material and Finish:

Insulator : High temperature plastic.

Insulator colour : Black.

Contact : Phosphor bronze. Finish : Gold plated.





Dimensions: Millimetres

This data sheet and its contents (the "Information") belong to the Premier Farnell Group (the "Group") or are licensed to it. No licence is granted for the use of it other than for information purposes in connection with the products to which it relates. No licence of any intellectual property rights is granted. The Information is subject to change without notice and replaces all data sheets previously supplied. The Information supplied is believed to be accurate but the Group assumes no responsibility for its accuracy or completeness, any error in or omission from it or for any use made of it. Users of this data sheet should check for themselves the Information and the suitability of the products for their purpose and not make any assumptions based on information included or omitted. Liability for loss or damage resulting from any reliance on the Information or use of it (including liability resulting from negligence or where the Group was aware of the possibility of such loss or damage arising) is excluded. This will not operate to limit or restrict the Group's liability for death or personal injury resulting from its regilgence. SPC MULTICOMP is the registered trademark of the Group. © Premier Farnell plc 2008.

TOLERANCES:

UNLESS OTHERWISE SPECIFIED, DIMENSIONS ARE FOR REFERENCE PURPOSES ONLY.

DRAWN BY:	DATE:
Veena	02/08/08
CHECKED BY:	DATE:
Suresh	02/08/08
APPROVED BY:	DATE:
G.Cook	17/08/08

DRAWING TITLE:

PCB Socket Horizontal Entry - 22 Way

REV

Α

SIZE	DWG NO.	N44 0004 4F0	ELECTRONIC FILE	
Α		M10001452	2214BR-XXG(PC0228)_7_DWG	

SCALE: NTS U.O.M.: mm SHEET: 1 OF 2



I FANTINO.	ı	PAR ¹	ΓNO.
------------	---	------------------	------

2214BR-22G

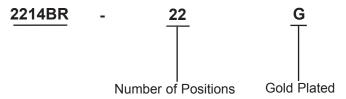
REVISIONS								
ECN #	REV	DESCRIPTION	DRAWN	DATE	CHECKD	DATE	APPRVD	DATE
-	Α	RELEASED	Veena	02/8/08	Suresh	02/8/08	G. C	17/8/08

Specification Table

Number of Positions	Α	В	Part Number
22	27.94	25.40	2214BR-22G

Dimensions: Millimetres

Part Number Explanation:



Plated: G = Gold Plated.

http://www.farnell.com

http://www.newark.com

http://www.cpc.co.uk

REV

This data sheet and its contents (the "Information") belong to the Premier Farnell Group (the "Group") or are licensed to it. No licence is granted for the use of it other than for information purposes in connection with the products to which it relates. No licence of any intellectual property rights is granted. The Information is subject to change without notice and replaces all data sheets previously supplied. The Information supplied is believed to be accurate but the Group assumes no responsibility for its accuracy or completeness, any error in or omission from it or for any use made of it. Users of this data sheet should check for themselves the Information and the suitability of the prodtotal sheet should check for uteriselves the imministration and me satiability of the products for their purpose and not make any assumptions based on information included or omitted. Liability for loss or damage resulting from any reliance on the Information or use of it (including liability resulting from negligence or where the Group was aware of the possibility of such loss or damage arising) is excluded. This will not operate to limit or restrict the Group's liability for death or personal injury resulting from its negligence. SPC MULTICOMP is the registered trademark of the Group. © Premier Farnell plc 2008.

	TOLERANCES:
r	UNLESS OTHERWISE SPECIFIED, DIMENSIONS ARE FOR REFERENCE PURPOSES ONLY.

DRAWN BY:	DATE:
Veena	02/08/08
CHECKED BY:	DATE:
Suresh	02/08/08
APPROVED BY:	DATE:
G.Cook	17/08/08

DRAW	NG TITLE:		
PCB Socket Horizont		tal Entry - 22 Way	
SIZE	DWG NO.	M10001452	ELECTRONIC FILE
		10110001432	2214BD_VVC(DC0228) 7 DWC

2214BR-XXG(PC0228)_7_DWG Α SCALE: NTS SHEET: 2 OF 2 U.O.M.: mm