Panasonic Choke Coils

Power Choke Coil

Japan Singapore

Series: PCC-M104L (MC)

Small mounting size for multi-phase DC-DC converter circuits







■ Features

- Small type (11.5×10.0×H4.0 mm)
- High power (21 A to 28 A)
- Low loss (Rpc :0.7 to 1.56 m Ω)
- Tighter DCR tolerance (±5 % to ±10 %)
- Suitable for high frequency circuit (up to 1 MHz)
- Low buzz noise due to its gap-less structure

■ Recommended Applications

- Servers, Routers, DC-DC converters for driving CPUs
- Notebook PC power supply modules

■ Standard Packing Quantity

• 500 pcs./Reel

■ Explanation of Part Numbers

1	2	3	4	5	6	7	8	9	10	11	12
Ε	T	Q	Р	4	L						
Product Code		е	Classification Size		Winding	Inductance		Core	Packaging	Suffix	

■ Standard Parts

			Inductance				
David N.	L0 at 0A	L	.1	L2 (Ref	erence)	Rated	DC resistance
Part No.	(µH)	(µH)	Measurement current (A)	(µH)	Measurement current (A)	current (A)	(at 20 °C) (mΩ) center
ETQP4LR19WFC	(0.20)	0.19±20 %	21	(0.17)	28	28	0.70±10 %
ETQP4LR36WFC	(0.37)	0.36±20 %	17	(0.34)	24	24	1.10± 5 %
ETQP4LR56WFC	(0.60)	0.56±20 %	15	(0.53)	21	21	1.56± 5 %
ETQP4LR45XFC	0.45+20/-25 %	_	_	(0.38)	25	24	1.10± 5 %

(Note1) Inductance is measured at 100 kHz

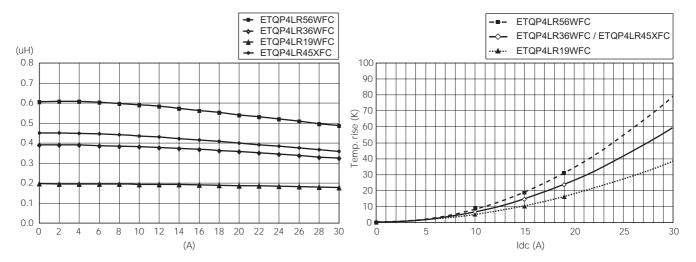
(Note2) Case heating current is the value of the current at which the temperature of the coil case rises 40 °C above its initial temperature with T(ambient) = 25 °C

Panasonic Choke Coils

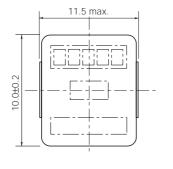
■ Performance Characteristics (Reference)

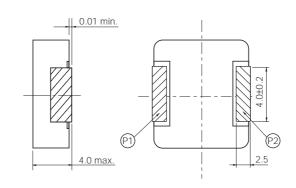
Inductance vs DC Current

Case Temperature vs DC Current



■ Dimensions in mm (not to scale)





■ Connection

■ Recommended Land Pattern in mm (not to scale)

