



Wirewound Rheostat/Potentiometer



FEATURES

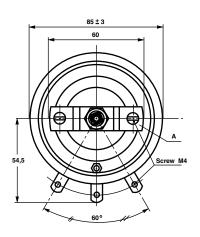
- 100 W at 25 °C
- 70 W at 25 °C
- CCTU 05-03B (PA5)
- Vitreous style

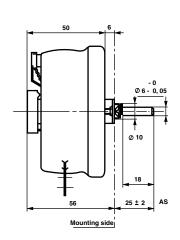


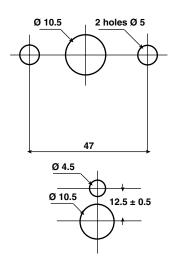
DIMENSIONS in millimeters

RT100-PA5

PANEL CUT OUT DETAILS







MECHANICAL SPECIFICATIONS

ENVIRONMENTAL SPECIFICATIONS

Temperature Range $-55 \,^{\circ}\text{C} + 320 \,^{\circ}\text{C}$ CCTU 454 CEI 55/200/56

ELECTRICAL SPECIFICATIONS					
Ohmic Range	1 Ω to 15 kΩ				
Tolerance Standard	± 10 %				
Power Rating	100 W at 25 °C				
Variation Law Standard	linear				
On request	sectorial winding				
Limiting Element Voltage	850 V				
Dielectric Strength	1500 V _{RMS}				
Insulation Resistance	10 ³ MΩ (500 Vcc)				

Vishay Sfernice

Wirewound Rheostat/Potentiometer



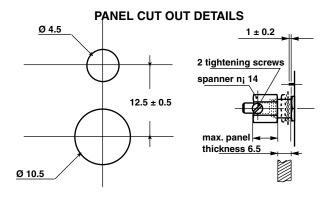
LOCKING DEVICE

Supplied as an option the spindle locking device can only be fitted to units with control mounting and locating peg.

The part A is removed (see drawing).

The available spindle length is according to the panel thickness.

Order reference: DBA6.

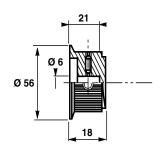


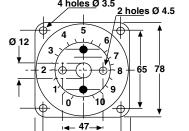
SPINDLES						
Ø mm	DISTANCE TO MOUNTING PLATE mm	SCREW DRIVER SLOT COE				
6	22	WITHOUT	AD			
		WITH	ADF			
	25	WITH	ASF			
		WITHOUT	AL			
6	50	WITHOUT	AS			

For any special requirement on request: spindle flats, etc. Please supply detailed drawing.

PARTICULAR CHARACTERISTICS MAX. CURRENT THROUGH WIPER MAX. SERVICE **NOMINAL** RESISTANCE VOLTAGE Ω 10 1 10 12..2 1.5 8.16 2.2 14.8 6.74 18.2 3.3 5.50 4.7 21.7 4.61 26.1 3.84 6.8 10 31.6 3.16 38.7 15 2.58 22 46.9 2.13 33 57.4 1.74 47 68.6 1.46 68 82.5 1.2 100 100 1 122 0.816 150 220 148 0.674 330 182 0.550 470 217 0.461 680 261 0.384 1K 316 0.316 1.5K 0.258 387 2.2K 469 0.213 3.3K 574 0.174 4.7K 686 0.146 6.8K 825 0.121 10K 850 0.085 15K 850 0.057

COMMAND KNOB 41JF (OPTION)





DIAL CG78 (OPTION)

MARKING

SFERNICE trademark, series, style, ohmic value (in Ω or $k\Omega$), tolerance (in %), maximum current in A, manufacturing date

Document Number: 50028 Revision: 24-Sep-08





Wirewound Rheostat/Potentiometer

Vishay Sfernice

ORDERING INFORMATION											
VITREOUS	RT	100		L			AL	6K8	10 %	B01	е
	SERIES	STYLE	SPINDLE LOCKING DEVICE	VARIATION LAW	SPECIAL DESIGN	WINDING	SPINDLE (Code)	OHMIC VALUE	TOLERANCE	PACK- AGING	LEAD (Pb)-FREE
			Optional		Method N° Optional	Optional	for special spindles please supply detailed drawing				
			ACC	;		JTON DISIN		41JF CG78		е	
ACCE	SORIES		MODEL		TYPE			STYLE	I	LEAD (Pt)-FREE

SAP PART NUMBERING GUIDELINES								
RT	100	AL	6801	К	В	XXX		
MODEL	STYLE	SPINDLE	OHMIC VALUE	TOLERANCE	PACKAGING	SPECIAL DESIGN		
ACCRF			BOUTON		415F			
MODEL			TYPE	STYLE	STYLE			



Vishay

Disclaimer

All product specifications and data are subject to change without notice.

Vishay Intertechnology, Inc., its affiliates, agents, and employees, and all persons acting on its or their behalf (collectively, "Vishay"), disclaim any and all liability for any errors, inaccuracies or incompleteness contained herein or in any other disclosure relating to any product.

Vishay disclaims any and all liability arising out of the use or application of any product described herein or of any information provided herein to the maximum extent permitted by law. The product specifications do not expand or otherwise modify Vishay's terms and conditions of purchase, including but not limited to the warranty expressed therein, which apply to these products.

No license, express or implied, by estoppel or otherwise, to any intellectual property rights is granted by this document or by any conduct of Vishay.

The products shown herein are not designed for use in medical, life-saving, or life-sustaining applications unless otherwise expressly indicated. Customers using or selling Vishay products not expressly indicated for use in such applications do so entirely at their own risk and agree to fully indemnify Vishay for any damages arising or resulting from such use or sale. Please contact authorized Vishay personnel to obtain written terms and conditions regarding products designed for such applications.

Product names and markings noted herein may be trademarks of their respective owners.

Revision: 18-Jul-08

Document Number: 91000 www.vishay.com