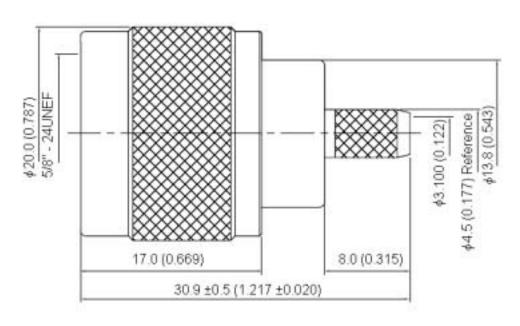
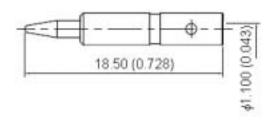


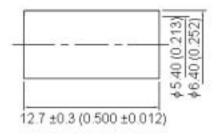
PART NO.

11-11-4 UTSS

		REVISIONS						
ECN#	REV	DESCRIPTION	DRAWN	DATE	CHECKD	DATE	APPRVD	DATE
-	А	RELEASED	Lakshmi	03/9/07	Suresh	03/9/07	G. C	18/9/07







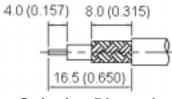
Specifications:

Bodies : Brass per JIS-C3604. Centre Contact : Brass Per JIS-C3604.

Insulation : PTFE per ASTM D1457 and ASTM D1710.

Crimp Ferrule : Brass Per JIS-C2700. Connector interface per MIL-STD-348A.

Part to be clean and free of burrs.



Stripping Dimension

Dimensions : Millimetres (Inches)

This data sheet and its contents (the "Information") belong to the Premier Farnell Group (the "Group") or are licensed to it. No licence is granted for the use of it other than for information purposes in connection with the products to which it relates. No licence of any intellectual property rights is granted. The Information is subject to change without notice and replaces all data sheets previously supplied. The Information supplied is believed to be accurate but the Group assumes no responsibility for its accuracy or completeness, any error in or omission from it or for any use made of it. Users of this data sheet should check for themselves the Information and the suitability of the products for their purpose and not make any assumptions based on information included or omitted. Liability for loss or damage resulting from any reliance on the Information or use of it (including liability resulting from regilgence or where the Group was aware of the possibility of such loss or damage arising) is excluded. This will not operate to limit or restrict the Group's liability for death or personal injury resulting from its negligence. SPC MULTICOMP is the registered trademark of the Group. © Premier Farnell pic 2007.

UNLESS OTHERWISE SPECIFIED, DIMENSIONS ARE FOR REFERENCE PURPOSES ONLY.

TOLERANCES:

DRAWN BY:	DATE:			
Lakshmi	03/09/07			
CHECKED BY:	DATE:			
Suresh	03/09/07			
APPROVED BY:	DATE:			
G.Cook	18/09/07			

DRAWI	NG TITLE:							
11-11-4 UTSS								
size A	DWG NO. M10000469				TRONIC FI			REV A
SCALE: NTS		IIOM: mm (Inches)		SHFFT:	1	OF	- 2	



PART NO.

11-11-4 UTSS

REVISIONS								
ECN#	REV	DESCRIPTION	DRAWN	DATE	CHECKD	DATE	APPRVD	DATE
-	A RELEASED		Lakshmi	03/9/07	Suresh	03/9/07	G. C	18/9/07

Specification Table

Number	Description	Material	Finish	Part Number		
1	Centre Contact					
2	Crimp Ferrule	Brass	Silver 70µ" Minimum			
3	Shell					
4	Gasket	Silicone	Red	- 11-11-4 UTSS		
5	Body	Brass	Silver 70µ" Minimum			
6	Insulation	PTFE	None			
7	Washer	Proce	- None			
8	Chassis	Brass	Silver 70µ" Minimum			

http://www.farnell.com

http://www.newark.com

http://www.cpc.co.uk

This data sheet and its contents (the "Information") belong to the Premier Farnell Group (the "Group") or are licensed to it. No licence is granted for the use of it other than for information purposes in connection with the products to which it relates. No licence of any intellectual property rights is granted. The Information is subject to change without notice and replaces all data sheets previously supplied. The Information supplied is believed to be accurate but the Group assumes no responsibility for its accuracy or completeness, any error in or omission from it or for any use made of it. Users of this data sheet should check for themselves the Information and the suitability of the products for their purpose and not make any assumptions based on information included or data sneet should check for themselves the information and the Sultability of the prod-ucts for their purpose and not make any assumptions based on information included or omitted. Liability for loss or damage resulting from any reliance on the Information or use of it (including liability resulting from negligence or where the Group was aware of the possibility of such loss or damage arising) is excluded. This will not operate to limit or restrict the Group's liability for death or personal injury resulting from its negligence. SPC MULTICOMP is the registered trademark of the Group. © Premier Famell pic 2007.

TOLERANCES:
UNLESS OTHERWISE SPECIFIED, DIMENSIONS ARE FOR REFERENCE PURPOSES ONLY.

DRAWN BY:	DATE:
Lakshmi	03/09/07
CHECKED BY:	DATE:
Suresh	03/09/07
APPROVED BY:	DATE:
G.Cook	18/09/07

_	DRAWI	NG TITLE:	11-11-4	UTS	S			
	size A	DWG NO.	V110000469	ELECTRONIC FILE 1169605_DWG				REV A
SCALE: NTS			U.O.M.: mm (Inches)		SHEET:	2	OF	2