

Part Number	Case Size (mm)	Scale Length	Description
AM25UA100	78 X 60	45mm	0-100uA DC
AM25MA1	78 x 60	45mm	0-1mA DC
AM25MV75	78 x 60	45mm	0-75mV DC
CAM25	81.5 x 63.5	N/A	Black cover AM25
BAM25	81.2 x 36.2	N/A	Black bezel AM25
SAM25/0	N/A	N/A	Scale AM25 Blank
SAM25/10	N/A	N/A	Scale AM25 0-10
SAM25/30	N/A	N/A	Scale AM25 0-30
SAM25/100	N/A	N/A	Scale AM25 0-100
AM35UA100	95.5 x 75	65mm	0-100uA DC
AM35MA1	95.5 x 75	65mm	0-1mA DC
AM35MV75	95.5 x 75	65mm	0-75mV DC
CAM35	99.5 x 78.5	N/A	Black cover AM35
BAM35	99.2 x 49.2	N/A	Black bezel AM35
SAM35/0	N/A	N/A	Scale AM35 Blank
SAM35/10	N/A	N/A	Scale AM35 0-10
SAM35/30	N/A	N/A	Scale AM35 0-30
SAM35/100	N/A	N/A	Scale AM35 0-100
AM45UA100	132 x 102	95mm	0-100uA DC
AM45MA1	132 x 102	95mm	0-1mA DC
AM45MV75	132 x 102	95mm	0-75mV DC
CAM45	135.5 x 105.5	N/A	Black cover AM45
BAM45	135.2 x 68.2	N/A	Black Bezel AM45
SAM45/0	N/A	N/A	Scale AM45 Blank
SAM45/10	N/A	N/A	Scale AM45 0-10
SAM45/30	N/A	N/A	Scale AM45 0-30
SAM45/100	N/A	N/A	Scale AM45 0-100

■ Online Enquiry Form

Contact our meters division





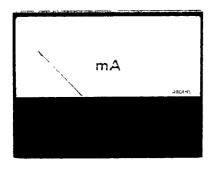
#### 'FLAT' Meters

Ultra modern ranges which enter a new era in panel meter design. 'Flat' cased meters - without the rear projecting barrel, which is needed in traditional designs. This revolutionary barrel-less concept features a simpler surface mounting method - by just using the insulated input terminals - that avoids the complex barrel cut-outs and mounting stud holes previously required. In addition, the 'flat' case allows greater freedom for component locations within equipment and permits a more compact/slimmer styling for new instrument designs.

These advantages are offered without compromising performance by designing around a new ultra-thin 'sandwich' type meter movement This moving coil unit features a taut-band suspension that provides outstanding ruggedness (will withstand 200G shock), excellent linearity (1.5%) with good damping and low overshoot.

Available in the choice of attractive case styles detailed below.

# ACCLAIM Range NEW

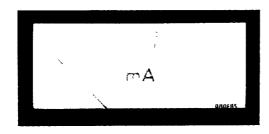




Distinctive 'flat' meters having a slim appearance barrel-less case design. Features include removeable scale plates, optional bezels for back-of-panel mounting and the 'sandwich' type taut-band moving coil movement - having the advantages described above. Lower section of cover and frame are matt black. Normally surface mounted by the two insulated input terminals, but can also replace conventional barrel meters by using the four screw fixings provided.

Model	Flange	Scale Length	Class
AM25	78 x 60	45	1.5
AM35	96 x 75	65	1.5
ΔM45	132 x 103	95	1.5

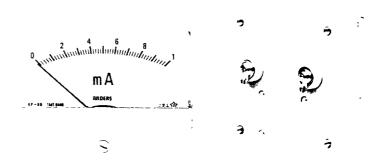
For detailed dimensions see Page 22.



With Bezel. Black moulded bezels for compact back-of-panel mounting with minimum space requirement inside equipment.

Model	Bezei Flange	Salle Length	Class
AM25B	85 x 40	ر 4 4 م	15
AM35B	103 x 50	. 65	15
AM45B	140 x 66	~ 95	15

### TABLEAU Range NEW




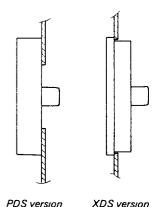
Attractive slim style 'flat' meters using the 'sandwich' type taut-band moving coil movement and having the features described above. Transparent acrylic cover provides wide-angle shadow-free viewing of the flattened arc scale. Lower section of the cover and base moulding are light grey. Normally surface mounted by the two insulated input terminals, but can also replace conventional barrel meters by using the four screw fixings provided.

Model	Flange	Scale Length	Class
KF48A	49 x 49	34	2
KF66A	68 x 59	46	2
KF86A	88 x 74	63	2

For detailed dimensions see Page 22.

## PRODIN Range NEW





PDS version

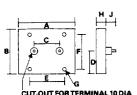
Two types of 'flat' meters having the same flange size as the European standard DINO range (DIN43700) and using the 'sandwich' type taut-band moving coil movement described above. The PDS version is designed to be surface mounted but has a greater bezel projection (20mm) to closely match other process control devices such as timers and temperature controllers. The XDS version has a slim bezel (6.5mm) and shallow body that fits the standard square cut-out, to suit applications in portable or bench instrument designs where DINO meters would be too deep. Both versions feature removeable scale plates for user convenience.

Model	Flange	Barrel	Scale Length	Class
PDS96	96 x 96	_	90	15
XDS96	96 x 96	91 x 91	90	15
Dimensional	detailed dime	ensions see	Page 22.	

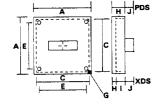
# Minansional Information

#### **SHORT SCALE METERS**

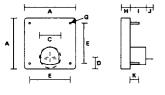
ACCLAIM (Dimensions for Bezel on request)



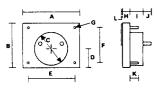
	MODEL	Α	В	С	D	E	F	G-Fixing	Н	1	J	K	Ł
, "H.J.	AM25	78	60	50	*	48	48	4 x M3	14 5	_	18	_	_
A	AM35	96	75	50	*	57	57	4 x M3	14 5	_	18		
° c ° T	AM45	132	103	50	*	101	90	4 x M3	14 5		18	_	_
	TABLE	ΑU											
/	KF48A	49	49	18	39 2	40	40	4 x M2 3	13 8	_	12	_	_
L/9 F 1 LL	KF66A	68	59	24 5	39 3	48	48	4 x M3	14 0	-	12	_	_
	KF86A	88	74	38	41 8	57	57	4 x M3	14 2	_	12	_	_
CUT-OUT FOR TERMINAL 10 DIA													



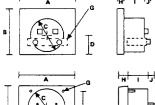
PRODI	N											
PDS96	96x96	_		*	84x84	_	2 x M3	20	_	18	_	_
XDS96	96x96	-	91x91	*	84x84	-	2 Brackets	6 5	13 5	18	-	-



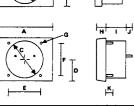
ECON	OMY											
38	43x43	-	38dia	*	32x32	_	4 studs 2 3dia	10	20	6	13	_
52X	61x61	_	25dia	17	48x48	-	4 studs 3dia	10 5	19	10	10	_



KESTR	EL											
KM48	48	42	38dıa	*	32	32	4 studs 3 dia	9	22	65	12	15
KM66	66	60	55dia	*	48	48	4 studs 3 dia	115	24	15	15	2
KM86	86	78	69dia	*	57	57	4 studs 3 dia	13 5	24	15	15	2
KM106	106	83	61dia	35 5	88.5	65 7	4 studs 3 dia	13.5	24	15	15	25
KM118	118	106	69dia	46 5	101 5	90 5	4 studs 3 dia	13.5	24	15	15	3
KM152	152	110	69dia	39	133	95 3	4 studs 3 5 dia	13.5	24	15	15	35
KM178	178	128	69dia	42	149	89	4 studs 3 5 dia	14	24	15	15	4

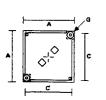


PORT	LAND					<i>,</i> ~						
Z1	70	60	55dia	30	_	_	U-Bracket	12	33	15	_	
<b>Z2</b>	90	75	55dia	30	_	_	U-Bracket	12	33	15	_	
Z3	125	100	55dia	30	_	_	U-Bracket	12	33	15	_	



REGAL												
R45	69	53	45dia	25	48	36.5	4 studs 3dia	13	24	15	10	
R55T	87	63	55dia	*	48	48	4 studs 3dia	14	30	15	10	
R65T	110	77	65dia	*	57	57	4 studs 3dia	14	30	15	10	

# **SHORT/LONG SCALE METERS**

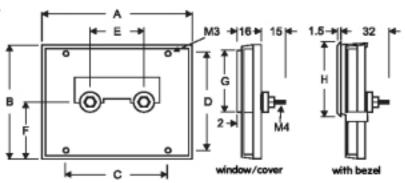




4			
3			
]			

DINO												
DS48	48x48	_	44×44	_	_	_	2 Brackets	55	37	15		_
DS72	72x72	-	66.5x66 5			_	2 Brackets	5 5	36	15	_	_
DS96	96x96	_	91x91			_	2 Brackets	55	40	15	_	_
DS144	144×144	-	137×137		_		2 Brackets	5 5	54	15	_	_
DL48	48x48		44x44	_	_		2 Brackets	5 5	49	15	_	_
DL72	72x72		66 5x66.5		-	_	2 Brackets	5.5	MI 76	15	_	_
									MC 49			
DL96	96x96	_	91x91	_	_	_	2 Brackets	5 5	MI 80	15	_	_
									MC 53			
DL144	144x144	_	137x137	-		_	2 Brackets	55	MI 78	15	_	_
									MC 54			
DL192	192x192	_	187x187	_	_	_	2 Brackets	8	73	_	_	_
TRENT	STAFFO	)RD										
1E/1ES	59x59	_	51dia	_	_		Clamp	10	46	14		_
2E/2ES	82x82	_	64dia		_	_	Clamp	10	46	14	_	_
SE/SES	95x95	_	64dia	_	_	_	Clamp	13	43	14	_	_
3E	115x115	_	101dia	- =	_	_	Clamp	12	MI 69	31	_	_
									MC 86			
4E	137x137	_	122dra	Æ	_	_	Clamp	12	86	31	_	
6E	178x178	_	163dia	-	-	_	Clamp	12	86	31	_	

**Dimensions** 



To surface mount, drill 2 x 8mm holes for terminals (and fixing) with centres at dimension E, F and 4 x 3.5mm holes with centres at dimensions C, D (optional).

	Window		Cover				Cut outs					
	Α	В	Α	В	U	D	Е	F	G	н	Win	Bez
									71.5	81.2	81.5	79.5
AM25	78	60	81.5	63.5	48	48	50	36	27.5	36.2	36.5	33.45
-											-	
A B # 2 E	05.5	7-	00.5	70.5			احما		89.5	99.2	99.5	97.4
AM35	95.5	75	99.5	78.5	57	57	50	41	X	10.0	.X	X .
	$\overline{}$	$\overline{}$				-	$\vdash$	$\vdash$	39.5	49.2	49.5	46.4
AM45	132	102	135.5	105.5	100	90	50	56	126	135.2	135.5	133.4
									×	×	X	×
									59	68.2	68.5	65.2