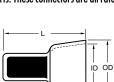






Molex Nylon Closed-End Connectors feature 2-piece construction. A translucent nylon-molded insulation is adhered to the metal connector insert. The connector's insert is annealed, Tin-plated, seamless, pure electrolytic, tough pitch Copper. Individual design and performance requirements dictate the use of Copper inserts. These connectors are all rated for a maximum of 600V.



MATERIAL: COPPER

Nylon-Insulated, Closed-End Connectors									
Wire Range AWG (mm²)	Loose Piece Order No.	Mylar Tape Order No.	Outside Diameter OD	Overall Length L	Barrel Length B	Inside Diameter ID	Circular Mil Area		
14-22 (2.00-0.35)	19160-0012	19160-0070	7.80 (.310)	19.81 (.780)	10.92 (.430)	6.60 (.260)	600-5180		
12-22 (3.30-0.35)	19160-0009	19160-0071	8.90 (.350)	21.84 (.860)	9.40 (.370)	7.10 (.280)	600-8230		
10-16 (5.00-1.30)	19160-0002	19160-0083	11.20 (.440)	22.86 (.900)	11.68 (.460)	9.60 (.380)	2200-13,100		
8 (8.50)	19160-0024	19160-0028	14.20 (.560)	27.70 (1.090)	10.90 (.430)	12.70 (.500)	13,100-20,800		

CONNECTOR INSERTS

Molex Connector Inserts are the same annealed, Tin-plated, seamless pieces used in the nylon-insulated, closed-end connectors above. These inserts are used in applications where insulation is not essential.

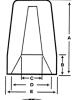


1	
OD	
ER	

Connector Inserts Wire Range Outside Overall Inside Circular Order No. AWG (mm²) Diameter OD Length L Diameter ID Mil Area 19160-0025 14-22 (2.00-0.35) 3.61 (.142) 7.92 (.314) 2.29 (.090) 600-5180 12-22 (3.30-0.35) 19160-0022 4.22 (.166) 8.05 (.317) 2.64 (.104) 600-8230 19160-0014 5.56 (.219) 7.47 (.294) 2200-13,100 10-16 (5.00-1.30) 3.84 (.151) 8 (8.50) 19160-0029 7.67 (.302) 11.05 (.435) 5.59 (.220) 13,100-20,800

TWIST LOCK WIRE CONNECTORS

A cone shaped, plated Steel spring conforms to the inside contour of the insulating shell, which supports the spring as the conductor is driven up into the cone. Requiring no pretwisting, the wires are automatically twisted together for a secure connection and maximum contact. Fixed spring wire connectors may be used to make branch circuit or fixture wire connections on numerous combinations of solid and/or stranded wire.

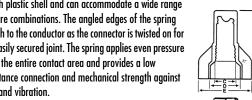


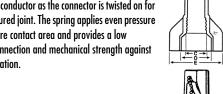



	Twist Lock Wire Connectors									
Order No.	Copper Wire Only				Dimension					
	Wire Range AWG	Minimum	Maximum	Α	В	C	D	E		
19160-0039	16-22 (1.30-0.35)	1 #22 w 1 #20	2 #16	37/64	11/64	1/8	1/4	21/64		
19160-0040	16-22 (1.30-0.35)	3 #22	3 #16	45/64	11/64	3/16	5/16	25/64		
19160-0041	14-22 (2.00-0.35)	3 #20	4 #16 w/ 1#20	27/32	21/64	13/64	11/32	7/16		
19160-0042	10-18 (5.00-0.80)	1 #14 w/ 1 #18	4 #14	15/16	17/64	15/64	7/16	35/64		
19160-0043	10-18 (5.00-0.80)	2 #14	2 #10 w/ 2 #12	1-1/16	17/64	21/64	17/32	21/32		

WING LOCK WIRE CONNECTORS

A square wire, coiled spring expands freely within the tough plastic shell and can accommodate a wide range of wire combinations. The angled edges of the spring attach to the conductor as the connector is twisted on for an easily secured joint. The spring applies even pressure over the entire contact area and provides a low resistance connection and mechanical strength against pull and vibration.



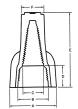








Wing Lock Wire Connectors									
Order No.	Copper Wire Only			Dimension					
	Wire Range AWG	Min.	Max.	A	В	C	D	E	F
19160-0044	10-22 (5.00-0.35)	2 #18	3 #12	1-1/32	5/16	7/32	1/4	23/32	N/A
19160-0045	10-18 (5.00-0.80)	2 #14	5 #12	1-1/4	5/16	9/32	7/16	29/32	N/A
19160-0046	6-22 (13.50-0.35)	3 #22	4 #12 w/ 2 #18	47/64	9/16	5/16	21/64	1-5/32	5/16
19160-0047	6-14 (13.50-2.00)	1 #10 w/1 #12	1 #6 w/2 # 8STR	1-1/2	7/16	3/8	3/4	1-1/4	N/A



Order #19160-0046 only.