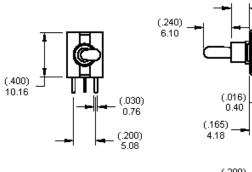


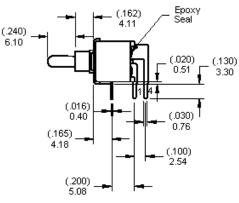
PART NO.

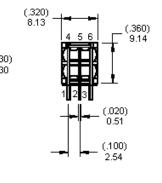
2AD3T2A2M6RE

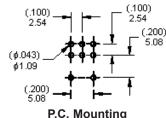
		REVISIONS						
ECN #	REV	DESCRIPTION	DRAWN	DATE	CHECKD	DATE	APPRVD	DATE
-	Α	RELEASED	Ramya	31/5/05	Shashi	31/5/05	NK	14/6/05

Subminiature, Washable









Dimensions: Millimetres (Inches)

Features:

- Process sealed withstands machine soldering and pressure wash processes.
- Epoxy sealed terminations.

Specifications:

Electrical Life : 50,000 make-and-break cycles at full load.

Contact Resistance : $20m\Omega$ maximum initial at 2 - 4V dc

100mA for both silver and gold plated contacts.

Insulation Resistance : $1000M\Omega$ minimum.

Dielectric Strength : 1000V RMS at sea level.

Operating Temperature : -30°C to +85°C.

Materials:

Case and Bushing : Glass filled nylon 6/6, retardant, heat stabilized.

Actuator : Brass, Chrome plated. Internal O-ring seal,

standard for all actuators.

Switch Support : Brass, Tin plated.

Terminal/Contact : Silver or gold plated.

Rating:

R : 0.4 Volt-Amps (VA) maximum at

20V maximum (AC or DC).

Q : 1 Amps at 250V ac

3 Amps at 120V ac or 28V dc.

This data sheet and its contents (the "Information") belong to the Premier Farnell Group (the "Group") or are licensed to it. No licence is granted for the use of it other than for information purposes in connection with the products to which it relates. No licence of any intellectual property rights is granted. The Information is subject to change without notice and replaces all data sheets previously supplied. The Information supplied is believed to be accurate but the Group assumes no responsibility for its accuracy or completeness, any error in or omission from it or for any use made of it. Users of this data sheet should check for themselves the Information and the suitability of the products for their purpose and not make any assumptions based on information included or omitted. Liability for loss or damage resulting from any reliance on the Information or use of it (including liability resulting from regigence or where the Group was aware of the possibility of such loss or damage arising) is excluded. This will not operate to limit or restrict the Group's liability for death or personal injury resulting from its negligence. MULTICOMP is the registered trademark of the Group. © Permier Farrell plc 2004.

TOLERANCES:

UNLESS OTHERWISE SPECIFIED, DIMENSIONS ARE FOR REFERENCE PURPOSES ONLY.

DRAWN BY:	DATE:
Ramya	31/05/05
CHECKED BY:	DATE:
Shashi	31/05/05
APPROVED BY:	DATE:
NK	14/06/05

l	DRAWING	TITLE:
7		

2AD3T2A2M6RE - PCB Horizontal Mounting
DWG NO. | ELECTRONIC FILE | REV

SIZE DWG NO. M1000000179

ELECTRONIC FILE 40008_DWG

SCALE: NTS U.O.M.: mm (Inches)

SHEET: 1 OF 3



PART NO.

2AD3T2A2M6RE

	REVISIONS							
ECN #	REV	DESCRIPTION	DRAWN	DATE	CHECKD	DATE	APPRVD	DATE
-	Α	RELEASED	Ramya	31/5/05	Shashi	31/5/05	NK	14/6/05

Switch Function

	Position 1	Position 2	Position 3
	Ü		
Terminals Common	2-3, 5-6		2-1, 5-4
SCHEMATIC	2 Comm. 2	OPEN	2 Comm. 3
SCHEMATIC	5 Comm. 4 6		5 Comm. 6

Part Number Table

Туре	Switch Operation	Part Number
Type - 1 - Horizontal Mounting	DPDT on-off-on	2AD3T2A2M6RE

This data sheet and its contents (the "Information") belong to the Premier Farnell Group (the "Group") or are licensed to it. No licence is granted for the use of it other than for information purposes in connection with the products to which it relates. No licence of any intellectual property rights is granted. The Information is subject to change without notice and replaces all data sheets previously supplied. The Information supplied is believed to be accurate but the Group assumes no responsibility for its accuracy or completeness, any error in or omission from it or for any use made of it. Users of this data sheet should check for themselves the Information and the suitability of the products for their purpose and not make any assumptions based on information included or omitted. Liability for loss or damage resulting from any reliance on the Information included or omitted. Liability for loss or damage resulting from any reliance on the Information or use of it (including liability resulting from negligence or where the Group was aware of the possibility of such loss or damage arising) is excluded. This will not operate to limit or restrict the Group's liability for death or personal injury resulting from fits negligence. MULTICOMP is the registered trademark of the Group. © Premier Farnell plc 2004.

102211/11/020:
UNLESS OTHERWISE SPECIFIED, DIMENSIONS ARE FOR REFERENCE PURPOSES ONLY.

DRAWN BY:	DATE:
Ramya	31/05/05
CHECKED BY:	DATE:
Shashi	31/05/05
APPROVED BY:	DATE:
NK	14/06/05

DRAWING TITLE:									
2AD3T2A2M6RE - PCB Horizontal Mounti									
SIZE	DWG NO.			ELEC	TRONIC FII	E		REV	
A M1000000179				400	08_DWG				
SCALE: NTS			II O M · mm (Inches)		SHEET:	2	~	- 2	
SCALE: NTS			U.O.M.: mm (Inches)		SHEET:	2	OF	- 3	



PART NO.

2AD3T2A2M6RE

	REVISIONS							
ECN #	REV	DESCRIPTION	DRAWN	DATE	CHECKD	DATE	APPRVD	DATE
-	Α	RELEASED	Ramya	31/5/05	Shashi	31/5/05	NK	14/6/05

Notes:

International Sales Offices:

AUSTRALIA - Farnell InOne

Tel No: ++ 61 2 9645 8888

Fax No: ++ 61 2 9644 7898

AUSTRIA - Farnell InOne

Tel No: ++ 43 662 2180 680 Fax No: ++ 43 662 2180 670

BELGIUM - Farnell InOne

Tel No: ++ 32 3 475 2810 Fax No: ++ 32 3 227 3648

BRAZIL – Farnell-Newark InOne

Tel No: ++ 55 11 4066 9400 Fax No: ++ 55 11 4066 9410

CHINA – Farnell-Newark InOne

Tel No: ++86 10 6238 5152 Fax No: ++86 10 6238 5022

DENMARK - Farnell InOneTel No: ++ 45 44 53 66 44
Fax No: ++ 45 44 53 66 06

ESTONIA - Farnell InOne
Tel No: ++ 358 9 560 7780
Fax No: ++ 358 9 345 5411

FINLAND - Farnell InOne
Tel No: ++ 358 9 560 7780
Fax No: ++ 358 9 345 5411

FRANCE - Farnell InOne
Tel No: ++ 33 474 68 99 99

Fax No: ++ 33 474 68 99 99

Fax No: ++ 49 89 613 59 01 Fax No: ++ 65 6788 0300

SINGAPORE -

Farnell-Newark InOne

SPAIN - Farnell InOne

Tel No: ++ 34 93 475 8805

Fax No: ++ 34 93 474 5107

SWEDEN - Farnell InOne

Tel No: ++ 46 8 730 50 00

Fax No: ++ 46 8 83 52 62

SWITZERLAND - Farnell InOne

Tel No: ++ 41 1 204 64 64 Fax No: ++ 41 1 204 64 54

Tel No: ++ 44 8701 200 200

Fax No: ++ 44 8701 200 201

UK - BuckHickman InOne

UK - Farnell InOne

++ 44 8450 510 150

++ 44 8450 510 130

++ 44 8701 202 530

++ 44 8701 202 531

UK-CPC

Tel No: ++ 65 6788 0200

Farnell-Newark InOne
Tel No: ++ 852 2268 9888

Fax No: ++ 852 2268 9899

IRELAND - Farnell InOne

Tel No: ++ 353 1 830 9277 Fax No: ++ 353 1 830 9016

GERMANY - Farnell InOne

HONG KONG -

Tel No: ++ 49 89 61 39 39 39

ITALY - Farnell InOne

Tel No: ++ 39 02 93 995 200 Fax No: ++ 39 02 93 995 300

MALAYSIA -

Farnell-Newark InOne
Tel No: ++ 60 3 7873 8000

Fax No: ++ 60 3 7873 7000

NETHERLANDS - Farnell InOneTel No: ++ 31 30 241 7373
Fax No: ++ 31 30 241 7333

NEW ZEALAND - Farnell InOneTel No: ++ 64 9 357 0646
Fax No: ++ 64 9 357 0656

NORWAY - Farnell InOne
Tel No: ++ 45 44 53 66 66
Fax No: ++ 45 44 53 66 02

PORTUGAL - Farnell InOne
Tel No: ++ 34 93 475 8804
Fax No: ++ 34 93 474 5288

http://www.farnellinone.com

http://www.buckhickmaninone.com

http://www.cpc.co.uk

EXPORT - Famell InOne

Tel No: ++ 44 8701 200 208

Fax No: ++ 44 8701 200 209

For enquiries from all other markets

This data sheet and its contents (the "Information") belong to the Premier Farnell Group (the "Group") or are licensed to it. No licence is granted for the use of it other than for information purposes in connection with the products to which it relates. No licence of any intellectual property rights is granted. The Information is subject to change without notice and replaces all data sheets previously supplied. The Information supplied is believed to be accurate but the Group assumes no responsibility for its accuracy or completeness, any error in or ormission from it or for any use made of it. Users of this data sheet should check for themselves the Information and the suitability of the products for their purpose and not make any assumptions based on information included or omitted. Liability for loss or damage resulting from any reliance on the Information or use of it (including liability resulting from negligence or where the Group was aware of the possibility of such loss or damage rising) is excluded. This will not operate to limit or restrict the Group's liability for death or personal injury resulting from its negligence. MULTICOMP is the registered trademark of the Group. © Permier Farnell plo 2004.

UNLESS OTHERWISE SPECIFIED, DIMENSIONS ARE FOR REFERENCE PURPOSES ONLY.

TOLERANCES:

 DRAWN BY:
 DATE:

 Ramya
 31/05/05

 CHECKED BY:
 DATE:

 Shashi
 31/05/05

 APPROVED BY:
 DATE:

 NK
 14/06/05

DRAWING TITLE:

2AD3T2A2M6RE - PCB Horizontal Mounting

SIZE DWG NO. M1000000179

ELECTRONIC FILE 40008_DWG

SHEET: 3 OF 3

REV

SCALE: NTS U.O.M.: mm (Inches)