POWERED ISOLATING CONVERTOR

SEM1100

10 YEAR WARRANTY

HIGH ACCURACY 0.05 %

POWERS BOTH LOOPS

DRIVES CURRENT INTO 1K Ω

3 PORT GALVANIC ISOLATION

DIN RAIL OR SURFACE MOUNT

SELECTABLE INPUT AND OUTPUT

USER CONFIGURABLE



INTRODUCTION

The SEM1100 is a powered isolating converter that accepts most common high level process signals (current and voltage), isolates them electrically and physically, and converts them to any other process signal. It is also possible to have voltage and current outputs simultaneously from a single input.

The isolator is available in AC and DC powered versions, both generating loop excitation for input and output loops at the same time.

Zero and span adjustment potentiometers are conveniently situated on the front panel together with a power ON LED. Configuration (factory set if specified) can easily be changed by means of internal switches and the use of suitable equipment.

SPECIFICATIONS @ 20 °C

INPLIT Current (4 to 20) mA, (0 to 20) mA Active or Passive

(40 mA maximum)

(0 to 100) mV, (0 to 1) mV, (0 to 5) mV, Voltage

(0 to 10) V or (20 to 100)mV, (0.2 to 1) V, (1 to 5) V, (2 to 10) V (20 V maximum)

Selection Internal switches Impedance Voltage > 1 $M\Omega$ Current < 50 Ω

Reverse connection/over voltage Protection

Loop Supply 25 V @ 25 mA Nominal (available for input

transmitter 27 V maximum)

OUTPUT

Selection

Current*1 (4 to 20) mA, (0 to 20) mA Active or Passive Voltage*2 (0 to 1) V, (0 to 5) V, (0 to 10) V^{*2} , (0.2 to 1) V,

(1 to 5) V, (2 to 10) V^{*3} Internal switches

Load Current $(0 \text{ to } 1) \text{ K}\Omega$ maximum current 5 mA Voltage

Linearity 0.05 % FRO Stability 0.02 %/°C

Adjustment*4 Zero span potentiometer plus internal switches

*NOTES:

1. Current and voltage outputs are not isolated from each other

2. Available simultaneously with (0 to 20) mA output

3. Available simultaneously with (4 to 20) mA output

4. Adjustment affects both Voltage and Current output

S1 (90 to 253) VAC (50 to 60) Hz or Supply (20 to 35) VDC

Power Consumption 4 Watt maximum Indication Power on LED

Response Time < 100 ms for 70 % of final reading Protection Internal Fuse 500 mA (T) 500 VDC (flash tested @ 1 kV) Input/Output Breakdown Isolation

Supply

Flash tested @ 3 kV

MECHANICAL

DIN rail EN50022-35 Mounting or surface mount

Ambient (0 to 50) °C;

(10 to 95) % RH non condensing

Connections Captive terminal screws

Cable size 1 mm² maximum

Flammability UL94: V-0; VDE 0304 STEP 11b

Dimensions (82 x 22.5 x 99) mm

Zero and Span Potentiometers Adjustments

Plus internal switches

APPROVALS

EMC BS EN61326



POWERED ISOLATING CONVERTOR

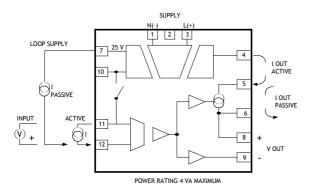
CONFIG. RANGES AVAILABLE SET WITH INTERNAL SWITCHES

| INPUT | | |
|----------------------|--|--|
| (4 to 20) mA Passive | | |
| (4 to 20) mA Active | | |
| (0 to 20) mA Passive | | |
| (0 to 20) mA Active | | |
| (0 to 100) mV | | |
| (20 to 100) mV | | |
| (0 to 1) V | | |
| 200 mV to 1 V | | |
| (0 to 5) V | | |
| (1 to 5) V | | |
| (0 to 10) V | | |
| (2 to 10) V | | |

| OUTPUT | | |
|---------------|--------------|--|
| VOLTAGE | CURRENT | |
| (0 to 1) V | (0 to 20) mA | |
| 200 mV to 1 V | (4 to 20) mA | |
| (0 to 5) V | (0 to 20) mA | |
| (1 to 5) V | (4 to 20) mA | |
| (0 to 10) V | (0 to 20) mA | |
| (2 to 10) V | (4 to 20) mA | |
| | | |

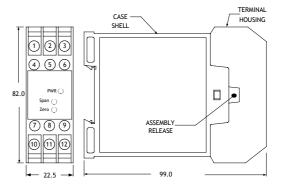
Default Range: (4 to 20) mA Input (4 to 20) mA and (1 to 5) V output

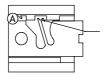
BLOCK DIAGRAM



MECHANICAL DETAILS

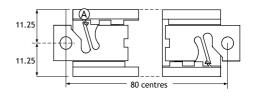
(All dimensions in mm)





Non DIN rail attachment latch. Locate slide out mounting feet. insert screwdriver and twist anti-clockwise to allow latch to pass mounting and rest at position (A), repeat for other foot.

This view shows feet in surface mount position



(0 to 20) mA

or (4 to 20) mA

Supply (90 to 253) VAC

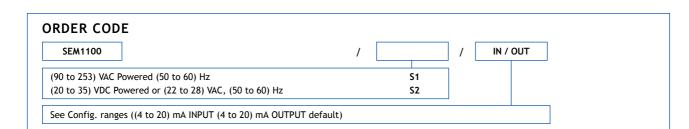
Voltage O/P

TYPICAL APPLICATION

In this application the SEM1100 provides power for both input and output loops. isolation is provided allowing the TC to be grounded.

TEMPERATURE TRANSMITTER

(4 to 20) mA



12 11

SEM1100

Status Instruments Ltd Green Lane Business Park Green Lane, Tewkesbury Gloucestershire, UK GL20 8DE

Tel: +44 (0)1684 296818 Fax: +44 (0)1684 293746 Email: sales@status.co.uk Website: www.status.co.uk 52-215-2197-01 Issue 02

