


ROHS 443 Series Fuse





Agency Approvals

AGENCY	AGENCY FILE NUMBER	AMPERE RANGE	
c AN ° us	E10480	0.500A - 5.00A	

Electrical Characteristics for Series

% of Ampere Rating	Opening Time
100%	4 hours, Minimum
250%	120 seconds, Maximum

Description

The 250V Nano² Fuse is a small square surface mount fuse that is designed to enable compliance with the RoHS directive. This product is fully compatible with lead-free solder alloy and higher temperature profiles associated with lead-free assembly.

Features

- 250 VAC voltage rating
- Time-Lag
- Available 0.50A –
 5.00A
- RoHS Compliant
- Fully compatible with lead-free solder alloys and higher temperature profiles associated with leadfree assembly

Applications

- AC/DC power adaptor
- Telecom equipment system power
- Portable system builtin AC/DC converter
- High voltage DC/DC converter
- Lighting System
- LED Lighting

Electrical Specifications by Item

Ampere Rating	Amp Code	Max Voltage	Interrupting	Nominal Cold Resistance	Nominal Melting	Nominal Voltage Drop	Agency Approvals
(A)	/ imp code	Rating (V)	Rating	(Ohms)	I ² t (A ² sec)	(mV)	c 71 2°us
0.50	.500	250	50A @250VAC	0.600	1.61	448	X
0.75	.750	250		0.275	1.00	285	X
1	001.	250		0.180	10.17	234	X
1.50	01.5	250		0.100	14.72	196	Х
2	002.	250		0.052	18.06	154	X
2.50	02.5	250		0.035	18.13	139	X
3	003.	250		0.028	51.44	113	X
3.50	03.5	250		0.019	53.14	98	X
4	004.	250		0.016	70.56	81	X
5	005.	250		0.0115	127.79	80	X

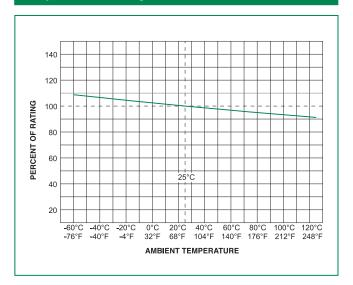
Notes:

- 1. Cold resistance measured at less than 10% of rated current at 23°C.
- 2. Agency Approval Table Key: X=Approved or Certified, P=Pending and Blank=Not Approved
- 3. Have special electrical characteristic needs? Contact Littelfuse to learn more about application specific options.

Surface Mount Fuses NANO^{2®} > 250V > Time Lag > 443 Series



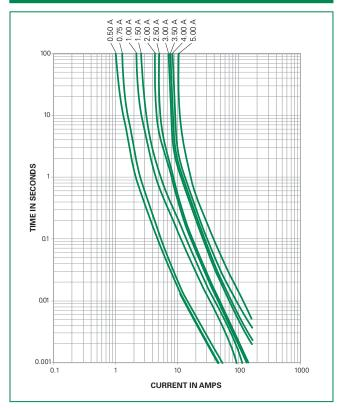
Temperature Rerating Curve



Note:

1. Derating depicted in this curve is in addition to the standard derating of 25% for

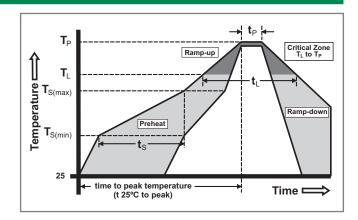
Average Time Current Curves



Soldering Parameters

Reflow Condition		Pb – Free assembly	
	-Temperature Min (T _{s(min)})	150°C	
Pre Heat	-Temperature Max (T _{s(max)})	200°C	
	-Time (Min to Max) (t _s)	60 - 120 secs	
Average ramp up rate (Liquidus Temp (T _L) to peak		5°C/second max.	
T _{S(max)} to T _L - Ramp-up Rate		5°C/second max.	
- C	-Temperature (T _L) (Liquidus)	217°C	
Reflow	-Temperature (t _L)	60 - 90 seconds	
Peak Temperature (T _P)		250 ^{+0/-5} °C	
Time within 5°C of actual peak Temperature (t _p)		20 - 40 seconds	
Ramp-down Rate		5°C/second max.	
Time 25°C to peakTemperature (T _P)		8 minutes max.	
Do not exceed		260°C	

	260°C Peak
Wave Soldering Parameters	Temperature,
	3 seconds max.



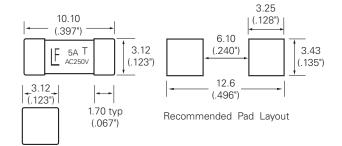


Product Characteristics

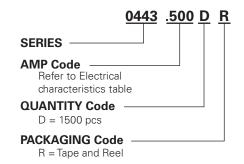
Materials	Body: Ceramic Cap: Silver Plated Brass	
Product Marking	Body: Brand Logo, Current Rating Rated Voltage, T - C Characteristic "T"	
Insulation Resistance (after Opening)	MIL-STD-202, Method 302, Test Condition A (10,000 ohms, Minimum)	
Solderability	MIL-STD-202, Method 208	
Resistance to Soldering Heat	MIL-STD-202, Method 210, Test Condition B (10 sec at 260°C)	
Moisture Sensitivity Level	Level 1 J-STD-020C	
	Min. copper layer thickness = 100um Min. copper trace width = 10mm	
PCB Recommendation for Thermal Management	Alternate methods of thermal management may be used. In such cases, under normal operations, the maximum temperature of the fuse body should not exceed 80°C in a 25°C ambient environment.	

Operating Temperature	-55°C to 125°C with proper derating	
Thermal Shock	MIL-STD-202F, Method 107G, Test Condition B (5 cycles -65°C to +125°C)	
Vibration	MIL-STD-202F, Method 201A (10-55 Hz)	
Moisture Resistance	MIL-STD-202, Method 106, High Humidity (90-98%RH), Heat (65°C)	
Salt Spray	MIL-STD-202F, Method 101, Test Condition B	
Mechanical Shock	MIL-STD-202, Method 213, Test Condition I (100 G's peak for 6 milliseconds)	

Dimensions



Part Numbering System



Example:

1.5 amp product is 0443 **01.5** D R (0.5 amp product shown above).

Packaging

Packaging Option	Packaging Specification	Quantity	Quantity & Packaging Code
24mm Tape and Reel	EIA-RS 481-2 (IEC 286, part 3)	1500	DR

