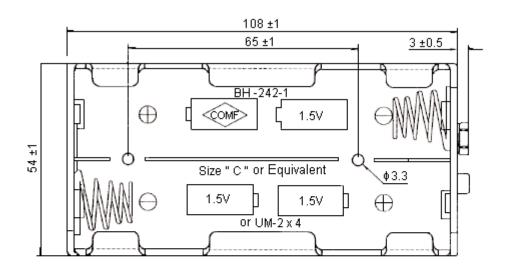
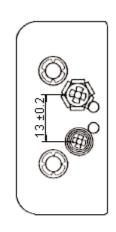


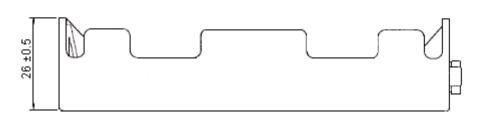
PART NO.

**BH242B** 

REVISIONS				·				
ECN #	REV	DESCRIPTION	DRAWN	DATE	CHECKD	DATE	APPRVD	DATE
-	Α	RELEASED	Veena	09/05/09	Suresh	09/05/09	Farnell	23/05/09







Dimensions: Millimetres

This data sheet and its contents (the "Information") belong to the Premier Farnell Group (the "Group") or are licensed to it. No licence is granted for the use of it other than for information purposes in connection with the products to which it relates. No licence of any intellectual property rights is granted. The Information is subject to change without notice and replaces all data sheets previously supplied. The Information supplied is believed to be accurate but the Group assumes no responsibility for its accuracy or completeness, any error in or omission from it or for any use made of it. Users of this data sheet should check for themselves the Information and the suitability of the products for their purpose and not make any assumptions based on information included or omitted. Liability for loss or damage resulting from any reliance on the Information or use of it (including liability resulting from negligence or where the Group was aware of the possibility of such loss or damage arising) is excluded. This will not operate to limit or restrict the Group's liability for death or personal injury resulting from its negligence. SPC MULTICOMP is the registered trademark of the Group. © Premier Farnell pic 2009.

TOLERANCES:

UNLESS OTHERWISE SPECIFIED, DIMENSIONS ARE FOR REFERENCE PURPOSES ONLY.

DRAWN BY:	DATE:
Veena	09/05/09
CHECKED BY:	DATE:
Suresh	09/05/09
APPROVED BY:	DATE:
Farnell	23/05/09

DRAWING TITLE:

SCALE: NTS

Battery Holder - 4XC, SNAP Terminals

SIZE DWG NO. ELECTRONIC FILE

U.O.M.: mm

SIZE DWG NO. M10002208

1183120-TDS\_DWG A
SHEET: 1 OF 2

**REV** 



## PART NO.

**BH242B** 

	REVISIONS							
ECN #	REV	DESCRIPTION	DRAWN	DATE	CHECKD	DATE	APPRVD	DATE
-	Α	RELEASED	Veena	09/05/09	Suresh	09/05/09	Farnell	23/05/09

## **Specifications:**

With 6 prong snap terminal.

Material: PP resin, black colour.

Spring: 0.8mm 65C spring wire.

## **Part Number Table**

Description	Part Number
Holder, Battery, 4XC, SNAP Terminals	BH242B

http://www.farnell.com

http://www.newark.com

http://www.cpc.co.uk

**REV** 

Α

SHEET: 2 OF 2

This data sheet and its contents (the "Information") belong to the Premier Farnell Group (the "Group") or are licensed to it. No licence is granted for the use of it other than for information purposes in connection with the products to which it relates. No licence of any intellectual property rights is granted. The Information is subject to change without notice and replaces all data sheets previously supplied. The Information supplied is believed to be accurate but the Group assumes no responsibility for its accuracy or completeness, any error in or omission from it or for any use made of it. Users of this data sheet should check for themselves the Information and the suitability of the products for their purpose and not make any assumptions based on information included or omitted. Liability for loss or damage resulting from any reliance on the Information or use of it (including liability resulting from negligence or where the Group was aware of the possibility of such loss or damage arising) is excluded. This will not operate to limit or restrict the Group's liability for death or personal injury resulting from its negligence.

SPC MULTICOMP is the registered trademank of the Group. © Premier Farnell pic 2009.

TOLERANCES:

UNLESS OTHERWISE
SPECIFIED,
DIMENSIONS ARE
FOR REFERENCE
PURPOSES ONLY.

DRAWN BY:	DATE:			
Veena	09/05/09			
CHECKED BY:	DATE:			
Suresh	09/05/09			
APPROVED BY:	DATE:			
Farnell	23/05/09			

SCALE: NTS

DRAWING TITLE:					
			Battery Holder - 4XC,	SNAP Terminals	
	SIZE <b>A</b>	DWG NO.	M10002208	ELECTRONIC FILE 1183120-TDS_DWG	

U.O.M.: mm