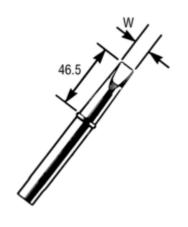
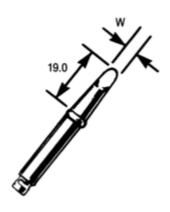
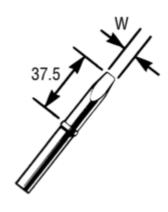


CT Series Tips for W Series Irons

Sloped round tip Screwdriver tip Screwdriver tip







| CT5 series | |
|---------------|---|
| for W60 Irons | : |

| Style Code AA BB CC | W 1.6 2.4 3.2 |
|------------------------------|------------------------|
| DD | 3.2 5 |
| EE | 6.4 |
| | |

| CT6 series |
|----------------|
| for W100 Irons |

| Style Code | W |
|------------|-----|
| C | 3.2 |
| D | 5.0 |
| E | 7.0 |
| F | 9.5 |

CT2 series for W200 Irons

| Style Code | W |
|------------|------|
| E | 7.0 |
| F | 10.0 |

| Temp. | Tip |
|-------|---------|
| Code | Temp. |
| 6 | 310 |
| | (600°F) |
| 7 | 370°C |
| | (700°F) |
| 8 | 425 |
| | (800°F) |

| Temp. | Пр |
|-------|---------|
| Code | Temp. |
| 7 | 370 |
| | (700°F) |
| 8 | 425 |
| | (800°F) |
| | |

| Temp. | Tip |
|-------|---------|
| Code | Temp. |
| 7 | 370 |
| | (700°F) |
| 8 | 425 |
| | (800°F) |

CT5CC7 fitted as standard

CT6E7 fitted as standard

CT2F7 fitted as standard

NB: CT5EE6 not available