Embedded Power for Business-Critical Continuity

DPT50-M Series 50 Watts

Total Power: 3 Input Voltage: 1 9 # of Outputs: T

30 - 50 Watts 127 - 300 VDC 90 - 264 VAC Triple





Rev. 04.23.07 DPT50-M Series 1 of 2

Special Features

• Medical safety approvals

- CE Mark EMC & LVD
- Universal AC input
- Fully regulated outputOverpower and short
- circuit protection • Constant voltage
- High efficiency
- High MTBF
- IEC320 AC receptacle, 3 pin (type C14)
- Built in EMI filter (CISPR 22 Class B)
- LED power good indicator
- Input power <74 watts
- Complies with EN61000-3-2

Safety

 UL
 UL60601-1

 CSA
 CSA-C22.2 NO. 601.1-M90

 VDE
 07501/EN60601-1 (IEC601)

 CE
 EMC & LVD

Electrical Specifications

input	
Input range	90-264 VAC (wide range) 127-300 VDC
Frequency	47-440 Hz
Inrush current	<60 A peak @ 230 VAC, cold start @ 25°C
Efficiency	80% @ typical full load, @115VAC
EMI RFI	FCC Part 15, Subpart B Class B & EN55022 (CISPR22) Class B
Safety ground	275uA @ 50/60 Hz, 264 VAC input
leakage current	
Output	
Maximum power	50 W (DPT51-M, 30W)
Maximum power Hold-up time	50 W (DPT51-M, 30W) 10 ms typical at full load @ 115VAC
•	
Hold-up time Overpower protection	10 ms typical at full load @ 115VAC Output short circuit protection auto recover.
Hold-up time Overpower protection	10 ms typical at full load @ 115VAC Output short circuit protection auto recover. Overpower protected @ 110 - 160% above maximum rating

Environmental Specifications

Operating temperature	: 0°C to +40°C ambient. Derate each output as 2.5% per degree from 40° to 60°C20°C start up.
Storage temperature:	-40°C to +85°C
Electromagnetic	
susceptibility:	Designed to meet EN61000-4; -2, -3, -4, -5, -6, -8, -11 Level 3
Humidity:	Operating; non-condensing 10% to 95% RH
Vibration:	IEC68-2-6 to the levels of IEC721-3-2
MTBF demonstrated:	>550,000 hours at full load and 25°C ambient conditions





Rev. 04.23.07 DPT50-M Series 2 of 2

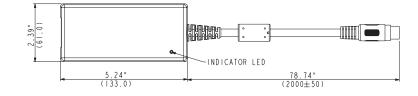
Ordering Information								
Model Number	Output Voltage	Minimum Load	Maximum Load	Peak Load ¹	Regulation ²	Ripple P/P (PARD) ³		
DPT51-M	+3.3V	0.8A	9A	9A	±4%	50 mV		
	+5V	0.1A	3A	4A	±6%	50mV		
	+12V	0A	0.5A	1A	±5%	120mV		
DPT52-M	+5V	0.5A	8A	9A	±2%	50 mV		
	+12V	0.1A	3A	4A	±5%	120mV		
	-12V	0A	0.5A	1.0A	±5%	120mV		
DPT53-M	+5V	0.5A	8A	9A	±2%	50 mV		
	+15V	0.1A	2.4A	3.2A	±5%	150mV		
	-15V	0A	0.5A	0.7A	±5%	150mV		
DPT54-M	+5V	0.5A	8A	9A	±2%	50 mV		
	+24V	0.1A	1.5A	2A	±7%	240mV		
	+12V	0A	0.5A	0.7A	±5%	120mV		

1. Peak current lasting <15 seconds with a maximum 10% duty cycle.

2. At 25°C including initial tolerance, line voltage, load currents and output voltages adjusted to factory settings.

3. Peak-to-peak with 20 MHz bandwidth and 10 μF (tantalum capacitor) in parallel with a 0.1 μF capacitor at rated line voltage and load ranges.

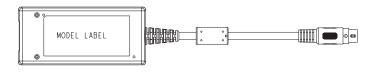
Mechanical Drawing



HAHAHAHAH



-AC INIET



NOTES:

- 1. Specifications subject to change without notice.
- 2. All dimensions in inches (mm), tolerance is \pm 0.02" \pm (0.5mm)
- 3. Warranty: 1 year
- 4. Weight: 1.44 lb./ 0.65 kg
- 5. AC input power cord sold separately.
- Specifications are for convection rating at factory settings at 115VAC input, 25°C unless otherwise stated

V2 4V3 V2 Shield COM

DC OUTPUT CABLE

PINOUT ARRANGEMENT

Astec

5810 Van Allen Way Carlsbad, CA 92008 USA Telephone: +1 760 930 4600 Facsimile: +1 760 930 0698

Waterfront Business Park Merry Hill, Dudley West Midlands, DY5 1LX United Kingdom Telephone: +44 (0) 1384 842 211 Facsimile: +44 (0) 1384 843 355

13-15, Shing Wan Road Tai Wai, Shatin, N. T. Hong Kong Telephone: +852 2699 2868 Facsimile: +852 2699 1770

For global contact, visit:


www.astecpower.com technicalsupport@astec.com

While every precaution has been taken to ensure accuracy and completeness in this literature, Emerson Network Power assumes no responsibility, and disclaims all liability for damages resulting from use of this

information or for any errors or omissions.

Emerson Network Power. The global leader in enabling

business-critical continuity.



EmersonNetworkPower.com

Emerson Network Power and the Emerson Network Power logo are trademarks and service marks of Emerson Electric Co. ©2007 Emerson Electric Co.