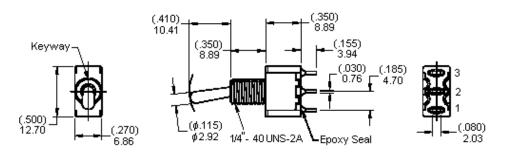


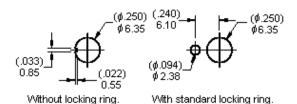
PART NO.

1MS3T1B1M1 Series

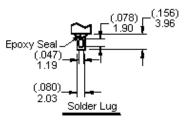
	REVISIONS								
E	CN#	REV	DESCRIPTION	DRAWN	DATE	CHECKD	DATE	APPRVD	DATE
	-	Α	RELEASED	Veena	31/5/05	Shashi	31/5/05	NK	14/6/05

Miniature





Panel Mounting



Dimensions: Millimetres (Inches)

Feature:

Epoxy sealed terminations.

Specifications:

Electrical Life : 40,000 make-and-break cycles at full load.

Contact Resistance : $10m\Omega$ maximum initial at 2 - 4V dc

100mA for both silver and gold plated contacts.

Insulation Resistance : $1000M\Omega$ minimum.

Dielectric Strength : 1000V RMS at sea level.

Operating Temperature : -30°C to +85°C.

Materials:

Case : Dially phthalate (DAP).
Actuator : Brass, Chrome plated.
Bushing : Brass, Nickel plated.

Housing : Stainless Steel.

Terminal/Contact : Silver or gold plated.

Rating:

R : 0.4 Volt-Amps (VA) maximum at

20V maximum (AC or DC).

Q : 2 Amps at 250V ac.

5 Amps at 120V ac or 28V dc.

This data sheet and its contents (the "Information") belong to the Premier Farnell Group (the "Group") or are licensed to it. No licence is granted for the use of it other than for information purposes in connection with the products to which it relates. No licence of any intellectual property rights is granted. The Information is subject to change without notice and replaces all data sheets previously supplied. The Information supplied is believed to be accurate but the Group assumes no responsibility for its accuracy or completeness, any error in or omission from it or for any use made of it. Users of this data sheet should check for themselves the Information and the suitability of the products for their purpose and not make any assumptions based on information included or omitted. Liability for loss or damage resulting from any reliance on the Information or use of it (including liability resulting from regilgence or where the Group was aware of the possibility of such loss or damage arising) is excluded. This will not operate to limit or restrict the Group's liability for cleath or personal injury resulting from its negligence. MULTICOMP is the registered trademark of the Group. © Premier Farnell plc 2004.

TOLERANCES:

UNLESS OTHERWISE SPECIFIED, DIMENSIONS ARE FOR REFERENCE PURPOSES ONLY.

DRAWN BY:	DATE:
Veena	31/05/05
CHECKED BY:	DATE:
Shashi	31/05/05
APPROVED BY:	DATE:
NK	14/06/05

DRAWING TITLE:

1MS3T1B SPDT Series - Panel Mounting Toggle

SIZE DWG NO. ELECTRONIC FILE REV

A M1000000177 39997_DWG

SCALE: NTS U.O.M.: mm (Inches)

SHEET: 1 OF 3



PART NO.

1MS3T1B1M1 Series

REVISIONS								
ECN #	REV	DESCRIPTION	DRAWN	DATE	CHECKD	DATE	APPRVD	DATE
-	Α	RELEASED	Veena	31/5/05	Shashi	31/5/05	NK	14/6/05

Switch Function

	Position 1	Position 2	Position 3
	1	#	4
Terminal Common	2-3		2-1
SCHEMATIC	2 Comm. 3	OPEN	2 Comm. 3

Part Number Table

Description	Туре	Switch Contacts	Bush Thread	Lever Length	Part Number
Togglo	SPDT on-on	Silver	1/4" x 40 NS	10.4	1MS3T1B1M1QE
Toggle	3501011-011	Gold	1/4 2 40 103	10.4	1MS3T1B1M1RE

Dimensions : Millimetres

This data sheet and its contents (the "Information") belong to the Premier Farnell Group (the "Group") or are licensed to it. No licence is granted for the use of it other than for information purposes in connection with the products to which it relates. No licence of any intellectual property rights is granted. The Information is subject to change without notice and replaces all data sheets previously supplied. The Information supplied is believed to be accurate but the Group assumes no responsibility for its accuracy or completeness, any error in or omission from it or for any use made of it. Users of this data sheet should check for themselves the Information and the suitability of the products for their purpose and not make any assumptions based on information included or omitted. Liability for loss or damage resulting from any reliance on the Information or use of it (including liability resulting from engligence or where the Group was aware of the possibility of such loss or damage arising) is excluded. This will not operate to limit or restrict the Group's liability for death or personal injury resulting from its negligence.

UNLESS OTHERWISE SPECIFIED, DIMENSIONS ARE FOR REFERENCE
SPECIFIED,
DIMENSIONS ARE
FOR REFERENCE
PURPOSES ONLY.

TOLERANCES:

DRAWN BY:	DATE:
Veena	31/05/05
CHECKED BY:	DATE:
Shashi	31/05/05
APPROVED BY:	DATE:
NK	14/06/05

	DRAWING TITLE:								
1MS3T1B SPDT Series - Panel Mounting Togg							ggle		
	SIZE	DWG NO.		ELEC	TRONIC FIL	E		REV	
	Α	A M1000000177			97_DWG				
	SCALE: NTS		U.O.M.: mm (Inches)		SHEET:	2	OI	- 3	



PART NO.

1MS3T1B1M1 Series

REVISIONS								
ECN #	REV	DESCRIPTION	DRAWN	DATE	CHECKD	DATE	APPRVD	DATE
-	Α	RELEASED	Veena	31/5/05	Shashi	31/5/05	NK	14/6/05

Notes:

International Sales Offices:

AUSTRALIA - Farnell InOne

Tel No: ++ 61 2 9645 8888

Fax No: ++ 61 2 9644 7898

HONG KONG -AUSTRIA - Farnell InOne Farnell-Newark InOne

Tel No: ++ 43 662 2180 680 Fax No: ++ 43 662 2180 670

BELGIUM - Farnell InOne

Tel No: ++ 32 3 475 2810 Fax No: ++ 32 3 227 3648

BRAZIL - Farnell-Newark InOne

Tel No: ++ 55 11 4066 9400

Fax No: ++ 55 11 4066 9410

CHINA - Farnell-Newark InOne Tel No: ++86 10 6238 5152

Fax No: ++86 10 6238 5022

DENMARK - Farnell InOne

Tel No: ++ 45 44 53 66 44 Fax No: ++ 45 44 53 66 06

ESTONIA - Farnell InOne

Tel No: ++ 358 9 560 7780 Fax No: ++ 358 9 345 5411

FINLAND - Farnell InOne

Tel No: ++ 358 9 560 7780 Fax No: ++ 358 9 345 5411

FRANCE - Farnell InOne

Tel No: ++ 33 474 68 99 99 Fax No: ++ 33 474 68 99 90 Tel No: ++ 49 89 61 39 39 39 Fax No: ++ 49 89 613 59 01

GERMANY - Farnell InOne

Tel No: ++ 852 2268 9888 Fax No: ++ 852 2268 9899

IRELAND - Farnell InOne

Tel No: ++ 353 1 830 9277 Fax No: ++ 353 1 830 9016

ITALY - Farnell InOne

Tel No: ++ 39 02 93 995 200 Fax No: ++ 39 02 93 995 300

MALAYSIA -

Farnell-Newark InOne

Tel No: ++ 60 3 7873 8000 Fax No: ++ 60 3 7873 7000

NETHERLANDS - Farnell InOne

Tel No: ++ 31 30 241 7373

Fax No: ++ 31 30 241 7333

NEW ZEALAND - Farnell InOne

Tel No: ++ 64 9 357 0646 Fax No: ++ 64 9 357 0656

NORWAY - Farnell InOne Tel No: ++ 45 44 53 66 66

Fax No: ++ 45 44 53 66 02

PORTUGAL - Farnell InOne

Tel No: ++ 34 93 475 8804 Fax No: ++ 34 93 474 5288

EXPORT - Farnell InOne

Tel No: ++ 44 8701 200 208 Fax No: ++ 44 8701 200 209

U.O.M.: mm (Inches)

For enquiries from all other markets

http://www.farnellinone.com

http://www.buckhickmaninone.com

SINGAPORE -

Farnell-Newark InOne

Tel No: ++ 65 6788 0200

Fax No: ++ 65 6788 0300

Tel No: ++ 34 93 475 8805

Fax No: ++ 34 93 474 5107

SWEDEN - Farnell InOne

Tel No: ++ 46 8 730 50 00

Fax No: ++ 46 8 83 52 62

SWITZERLAND - Farnell InOne

Tel No: ++ 41 1 204 64 64 Fax No: ++ 41 1 204 64 54

Tel No: ++ 44 8701 200 200

Fax No: ++ 44 8701 200 201

UK - BuckHickman InOne

UK - Farnell InOne

++ 44 8450 510 150

++ 44 8450 510 130

++ 44 8701 202 530

++ 44 8701 202 531

UK-CPC

SPAIN - Farnell InOne

http://www.cpc.co.uk

This data sheet and its contents (the "Information") belong to the Premier Farnell Group (the "Group") or are licensed to it. No licence is granted for the use of it other than for information purposes in connection with the products to which it relates. No licence of any intellectual property rights is granted. The Information is subject to change with out notice and replaces all data sheets previously supplied. The Information supplied is believed to be accurate but the Group assumes no responsibility for its accuracy or completeness, any error in or omission from it or for any use made of it. Users of this data sheet should check for themselves the Information and the suitability of the products for their purpose and not make any assumptions based on information included or omitted. Liability for loss or damage resulting from any reliance on the Information or use of it (including liability resulting from negligence or where the Group was aware of the possibility of such loss or damage arising) is excluded. This will not operate to limit or restrict the Group's liability for death or personal injury resulting from its negligence.

MULTICOMP is the registered trademark of the Group. © Premier Farnell plc 2004.

UNLESS OTHERWISE SPECIFIED, **DIMENSIONS ARE** FOR REFERENCE PURPOSES ONLY.

TOLERANCES:

DRAWN BY:	DATE:
Veena	31/05/05
CHECKED BY:	DATE:
Shashi	31/05/05
APPROVED BY:	DATE:
NK	14/06/05

DRAWING TITLE:

SCALE: NTS

1MS3T1B SPDT Series - Panel Mounting Toggle **REV**

SIZE DWG NO. M1000000177 **ELECTRONIC FILE** 39997 DWG

> SHEET: 3 OF 3