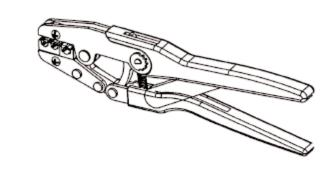
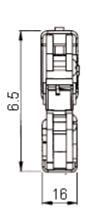


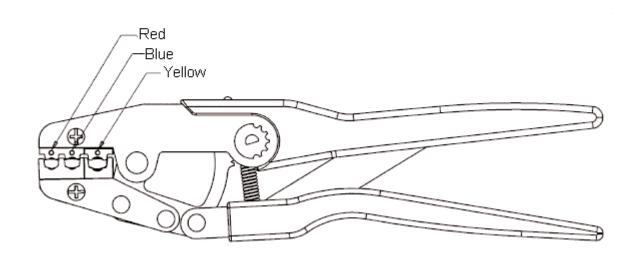
PART NO.

KST2000B

REVISIONS				·	·			·
ECN#	REV	DESCRIPTION	DRAWN	DATE	CHECKD	DATE	APPRVD	DATE
-	А	RELEASED	Kavitha	10/9/07	Suresh	10/9/07	G. C	25/9/07







Dimensions: Millimetres

Part Number

Decription Part Number
Tool, Crimp KST2000B

This data sheet and its contents (the "Information") belong to the Premier Farnell Group (the "Group") or are licensed to it. No licence is granted for the use of it other than for information purposes in connection with the products to which it relates. No licence of any intellectual property rights is granted. The Information is subject to change without notice and replaces all data sheets previously supplied. The Information supplied is believed to be accurate but the Group assumes no responsibility for its accuracy or completeness, any error in or omission from it or for any use made of it. Users of this data sheet should check for themselves the Information and the suitability of the products for their purpose and not make any assumptions based on information included or omitted. Liability for loss or damage resulting from any reliance on the Information or use of it (including liability resulting from engligence or where the Group was aware of the possibility of such loss or damage arising) is excluded. This will not operate to limit or restrict the Group's liability for death or personal injuny resulting from its negligence.

UNLESS OTHERWISE SPECIFIED, DIMENSIONS ARE

FOR REFERENCE

PURPOSES ONLY.

TOLERANCES:

 DRAWN BY:
 DATE:

 Kavitha
 10/09/07

 CHECKED BY:
 DATE:

 Suresh
 10/09/07

 APPROVED BY:
 DATE:

 G.Cook
 25/09/07

http://www.farnell.com

http://www.newark.com

http://www.cpc.co.uk

E:	DRAV	VING TITLE:						
)7			KST2000B - Crimp Tool					
E:	SIZE DWG NO.		44.0000 / 00	ELEC	REV			
)7	Α	Γ	M10000609		KST2000B_DWG			
E:			U.O.M.: mm		SHEET: 1 OF 1			
)7	SCAL	E: NTS						