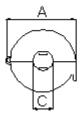


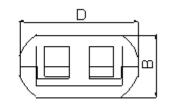
PART NO.

LF-50B

REVISIONS								
ECN #	REV	DESCRIPTION	DRAWN	DATE	CHECKD	DATE	APPRVD	DATE
-	Α	RELEASED	S. R	8/5/06	K. S	8/5/06	N. K	22/5/06

Hinged Clamp Cores





Dimensions

	Α	В	С	D
Maximum	12.7 ±0.5	11.8 ±0.5	5.0 ±0.5	25.5 ±0.5
Typical	12.74	11.84	4.97	25.30

Dimensions: Millimetres

Features:

- A range of easy to fit data line filters providing a simple solution to the problems of radiated noise emissions generated by electronic equipment.
- The filter simply clips around the cable to be shielded and locks closed with no need to disconnect the cable or remove connectors.
- No grounding is required unlike cable shields.

Specifications:

Frequency range : 10MHz to 300MHz.

Insulation resistance : $10M\Omega$ (minimum) between case and cores.

Case material : Black nylon 66.

Impedance

	Z	Z
Minimum	55(Ω)	110(Ω)
Test Frequency	25 (MHZ)	100 (MHZ)
Typical	68.3(Ω)	140.2(Ω)

This data sheet and its contents (the "Information") belong to the Premier Farnell Group (the "Group") or are licensed to it. No licence is granted for the use of it other than for information purposes in connection with the products to which it relates. No licence of any intellectual property rights is granted. The Information is subject to change without notice and replaces all data sheets previously supplied. The Information supplied is believed to be accurate but the Group assumes no responsibility for its accuracy or completeness, any error in or omission from it or for any use made of it. Users of this data sheet should check for themselves the Information and the suitability of the products for their purpose and not make any assumptions based on information included or omitted. Liability for loss or damage resulting from any reliance on the Information or use of it (including liability resulting from negligence or where the Group was aware of the possibility of such loss or damage arising) is excluded. This will not operate to limit or restrict the Group's liability for cleath or personal injury resulting from its regilgence. MULTICOMP is the registered trademark of the Group. © Premier Farnell plo 2004.

TOLERANCES:

UNLESS OTHERWISE SPECIFIED, DIMENSIONS ARE FOR REFERENCE PURPOSES ONLY.

DRAWN BY:	DATE:
S. Ram	08/05/06
CHECKED BY:	DATE:
K. Suresh	08/05/06
APPROVED BY:	DATE:
N. Kiwomya	22/05/06

LF Series - Hinged Clamp Cores

SIZE DWG NO. ELECTRONIC FILE

M10000205

ELECTRONIC FILE REV 204024_5_DWG A

SCALE: NTS U.O.M.: mm

Α

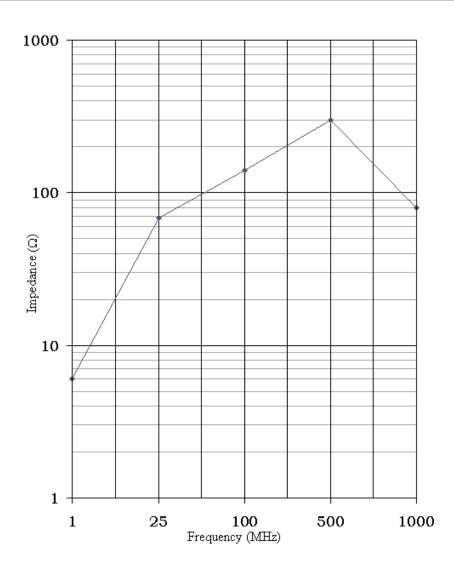
SHEET: 1 OF 3



PART NO.

LF-50B

REVISIONS								
ECN #	REV	DESCRIPTION	DRAWN	DATE	CHECKD	DATE	APPRVD	DATE
-	Α	RELEASED	S. R	8/5/06	K. S	8/5/06	N. K	22/5/06



Part Number Table

Core Shape	Part Number
Oval	LF50B

This data sheet and its contents (the "Information") belong to the Premier Farnell Group (the "Group") or are licensed to it. No licence is granted for the use of it other than for information purposes in connection with the products to which it relates. No licence of any intellectual property rights is granted. The Information is subject to change without notice and replaces all data sheets previously supplied. The Information supplied is believed to be accurate but the Group assumes no responsibility for its accuracy or completeness, any error in or omission from it or for any use made of it. Users of this data sheet should check for themselves the Information and the suitability of the products for their purpose and not make any assumptions based on information included or omitted. Liability for loss or damage resulting from any reliance on the Information or use of it (including liability resulting from negligence or where the Group was aware of the possibility of such loss or damage arising) is excluded. This will not operate to limit or restrict the Group's liability for death or personal injury resulting from its negligence. MULTICOMP is the registered trademark of the Group.® Premier Farnell pic 2004.

TOLERANCES:

UNLESS OTHERWISE SPECIFIED, DIMENSIONS ARE FOR REFERENCE PURPOSES ONLY.

DRAWN BY:	DATE:
S. Ram	08/05/06
CHECKED BY:	DATE:
K. Suresh	08/05/06
APPROVED BY:	DATE:
N. Kiwomya	22/05/06

	DRAWING TITLE: LF Series - Hinged Clamp Cores						
	SIZE A	DWG NO.	M10000205	5 ELECTRONIC FILE 204024_5_DWG			
\exists	SCALE: NTS		U.O.M.: mm		SHEET:	2 OF	- 3



PART NO.

LF-50B

REVISIONS								
ECN #	REV	DESCRIPTION	DRAWN	DATE	CHECKD	DATE	APPRVD	DATE
-	Α	RELEASED	S. R	8/5/06	K. S	8/5/06	N. K	22/5/06

Notes:

International Sales Offices:

AUSTRALIA - Farnell InOne

Tel No: ++ 61 2 9645 8888

Fax No: ++ 61 2 9644 7898

AUSTRIA - Farnell InOne

Tel No: ++ 43 662 2180 680

Fax No: ++ 43 662 2180 670

BELGIUM - Farnell InOne

Tel No: ++ 32 3 475 2810 Fax No: ++ 32 3 227 3648

BRAZIL - Farnell-Newark InOne

Tel No: ++ 55 11 4066 9400 Fax No: ++ 55 11 4066 9410

CHINA - Farnell-Newark InOne Tel No: ++86 10 6238 5152

Fax No: ++86 10 6238 5022

DENMARK - Farnell InOne Tel No: ++ 45 44 53 66 44

Fax No: ++ 45 44 53 66 06

ESTONIA - Farnell InOne

Tel No: ++ 358 9 560 7780 Fax No: ++ 358 9 345 5411

FINLAND - Farnell InOne Tel No: ++ 358 9 560 7780

Fax No: ++ 358 9 345 5411

FRANCE - Farnell InOne Tel No: ++ 33 474 68 99 99

Fax No: ++ 33 474 68 99 90

GERMANY - Farnell InOne

Tel No: ++ 49 89 61 39 39 39 Fax No: ++ 49 89 613 59 01

SINGAPORE -

Farnell-Newark InOne

Tel No: ++ 65 6788 0200

Fax No: ++ 65 6788 0300

Tel No: ++ 34 93 475 8805

Fax No: ++ 34 93 474 5107

SWEDEN - Farnell InOne

Tel No: ++ 46 8 730 50 00

Fax No: ++ 46 8 83 52 62

SWITZERLAND - Farnell InOne

Tel No: ++ 41 1 204 64 64 Fax No: ++ 41 1 204 64 54

Tel No: ++ 44 8701 200 200

Fax No: ++ 44 8701 200 201

UK - BuckHickman InOne

UK - Farnell InOne

++ 44 8450 510 150

++ 44 8450 510 130

++ 44 8701 202 530

++ 44 8701 202 531

UK-CPC

SPAIN - Farnell InOne

HONG KONG -Farnell-Newark InOne

Tel No: ++ 852 2268 9888 Fax No: ++ 852 2268 9899

IRELAND - Farnell InOne

Tel No: ++ 353 1 830 9277 Fax No: ++ 353 1 830 9016

ITALY - Farnell InOne

Tel No: ++ 39 02 93 995 200 Fax No: ++ 39 02 93 995 300

MALAYSIA -

Farnell-Newark InOne Tel No: ++ 60 3 7873 8000 Fax No: ++ 60 3 7873 7000

NETHERLANDS - Farnell InOne Tel No: ++ 31 30 241 7373

Fax No: ++ 31 30 241 7333

NEW ZEALAND - Farnell InOne

Tel No: ++ 64 9 357 0646 Fax No: ++ 64 9 357 0656

NORWAY - Farnell InOne

Tel No: ++ 45 44 53 66 66 Fax No: ++ 45 44 53 66 02

PORTUGAL - Farnell InOne

Tel No: ++ 34 93 475 8804 Fax No: ++ 34 93 474 5288

EXPORT - Farnell InOne

Tel No: ++ 44 8701 200 208 Fax No: ++ 44 8701 200 209

For enquiries from all other markets

http://www.farnellinone.com

http://www.buckhickmaninone.com

http://www.cpc.co.uk

This data sheet and its contents (the "Information") belong to the Premier Farnell Group (the "Group") or are licensed to it. No licence is granted for the use of it other than for information purposes in connection with the products to which it relates. No licence of any intellectual property rights is granted. The Information is subject to change with out notice and replaces all data sheets previously supplied. The Information supplied is believed to be accurate but the Group assumes no responsibility for its accuracy or completeness, any error in or omission from it or for any use made of it. Users of this data sheet should check for themselves the Information and the suitability of the products for their purpose and not make any assumptions based on information included or omitted. Liability for loss or damage resulting from any reliance on the Information or use of it (including liability resulting from negligence or where the Group was aware of the possibility of such loss or damage arising) is excluded. This will not operate to limit or restrict the Group's liability for death or personal injury resulting from its negligence.

MULTICOMP is the registered trademark of the Group. © Premier Farnell plc 2004.

TOLERANCES:

UNLESS OTHERWISE SPECIFIED, **DIMENSIONS ARE** FOR REFERENCE PURPOSES ONLY.

DRAWN BY:	DATE:
S. Ram	08/05/06
CHECKED BY:	DATE:
K. Suresh	08/05/06
APPROVED BY:	DATE:
N. Kiwomya	22/05/06

DRAWING TITLE:

SCALE: NTS

LF Series - Hinged Clamp Cores

SIZE DWG NO.

M10000205

U.O.M.: mm

ELECTRONIC FILE 204024 5 DWG

SHEET: 3 OF 3

REV

Α