

Type: DILM32-XTEE11(RAC240)

Article No.: **101442**

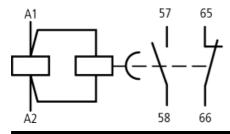
Sales text Timer module,0.1-100s,on-delayed



Cannot be combined with front mounting auxiliary contact modules, inclusive suppressors

Ordering information	
Description	200240 V AC
For use with	DILM7 – DILM32 DILMP20 DILA

Contact sequence



Notes concerning the product group

Time range can be selected

0.05 s...1 s

0.5 s...10 s

5 s...100 s

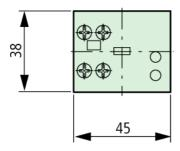
General		
Standards		DIN EN 61812, IEC/EN

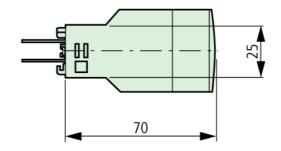
			60947, VDE 0660, UL, CSA
Lifespan, mechanical			JUN
AC operated	Operations	× 10 ⁶	3
•	Operations	× 10 ⁶	3
DC operated	Operations	× 10	
Climatic proofing			Damp heat, constant, to IEC 60068–2–78 Damp heat, cyclical, in compliance with IEC 60068–2–30
Ambient temperature			
Storage		°C	40+80
Open		°C	-2560
Enclosed		°C	-2540
Mounting position			As required, not suspended
Mechanical shock resistance (IEC/EN 60068-2-27)			
Half-sinusoidal shock, 10 ms			
N/O contact		g	6
N/C contact		g	6
Protection type			IP 20
Protection against direct contact when actuated from front (IEC 536)			Finger and back-of-hand proof
Weight		kg	0,08
Terminal capacities			
Solid		mm ²	1 × (0.75 – 2.5) 2 × (0.75 – 1.5)
Flexible with ferrule		mm ²	1 × (0.75 – 1.5) 2 × (0.75 – 1.5)
Solid or stranded		AWG	18 – 14
Terminal screw			M3.5
Pozidriv screwdriver		Size	2
Standard screwdriver		mm	0.8 × 5.5 1 × 6
Max. tightening torque		Nm	1,2
Contacts			
Rated impulse withstand voltage	U_{imp}	V AC	6000
Overvoltage category/pollution degree			III/3
Rated insulation voltage	<i>U</i> i	V AC	600
	Ui	V AC	000
Rated operational voltage	U _e	V	400 AC

AC-15			
220/240 V	<i>l</i> e	Α	3
Safe isolation to VDE 0106 Part 101 and Part 101/A1			
between coil and auxiliary contacts		V AC	250
between the auxiliary contacts		V AC	250
Conventional thermal current	<i>I</i> _{th}	Α	5
Short-circuit rating without welding			
Short-circuit protection maximum fuse			
500 V		A gG/gL	6
Magnet systems			
Voltage tolerance			
Pick-up voltage			
AC operated			
	Pick-up	× Uc	0,85 – 1,1
DC operated			
	Pick-up	× Uc	0,7 – 1,2
Power consumption			
60 °C	Sealing	VA	2
AC operated	Sealing	W	1,8
Duty factor		% DF	100
Maximum operating frequency			
Max. operating frequency		Ops/h	3600
Can be combined with auxiliary contact		Ops./h	360
Conventional thermal current $I_{th} = I_e$ AC-1			
On-delayed		ms	< 50
Off-delayed		ms	< 200
AC operated 50 Hz	Deviation	%	< 5
Recovery time (after 100% time delay)		ms	70
contact changeover time			
DILM32-XTEE11/DILM32-XTED11	$t_{\sf u}$	ms	10
DILM32-XTEY20	$t_{\sf u}$	ms	50
Notes			
Notes			For rated operational current: Making and breaking conditions to DC-13, L/R constant as stated

Max. fuses for short-circuit protection: Transparent overlay "Fuses" for time/current characteristics (please enquire)
For pick-up voltage, DC operated:Pure DC, AC bridge rectifier or smoothed double-wave rectification.

Dimensions





Moeller GmbH, Hein-Moeller-Str. 7-11, D-53115 Bonn E-Mail: catalog@moeller.net, Internet: www.moeller.net, http://catalog.moeller.net Copyright 2006 by Moeller GmbH. HPL-C2007G V2.1