

Cree® 5-mm Round LED Model # LC503FWH1-15P-A0 Data Sheet

15-degree, 5-mm round LED lamp in white color with water-transparent lens and stopper

Applications

- Flashlight
- LCD Backlight
- Illuminations

Absolute Maximum Ratings $(T_{\Delta} = 25^{\circ}C)$

Items	Symbol	Absolute Maximum Rating	Unit
Forward Current	I _F	25	mA
Peak Forward Current Note	I _{FP}	100	mA
Reverse Voltage	V_R	5	V
Power Dissipation	$P_{_{D}}$	100	mW
Operation Temperature	T_{opr}	-40 ~ +95	°C
Storage Temperature	T_{stg}	-40 ~ +100	°C
Lead Soldering Temperature	T_{sol}	Max. 260°C fo (3 mm from the bas	or 3 sec. max. e of the epoxy bulb)

Note: Pulse width ≤ 0.1 msec, duty $\leq 1/10$.

Typical Electrical & Optical Characteristics ($T_A = 25$ °C)

Characteristics	Symbol	Condition	Unit	Minimum	Typical	Maximum
Forward Voltage	$V_{\scriptscriptstyle F}$	$I_F = 20 \text{ mA}$	V		3.2	4.0
Reverse Current	I_R	$V_R = 5 V$	μΑ			100
Luminous Intensity	I_{v}	$I_F = 20 \text{ mA}$	mcd	16800	24000	
Chromaticity	x	$I_F = 20 \text{ mA}$			0.2877	
Coordinates	У	$I_F = 20 \text{ mA}$			0.2831	
50% Power Angle	2θ1⁄2H-H	$I_F = 20 \text{ mA}$	deg		15	

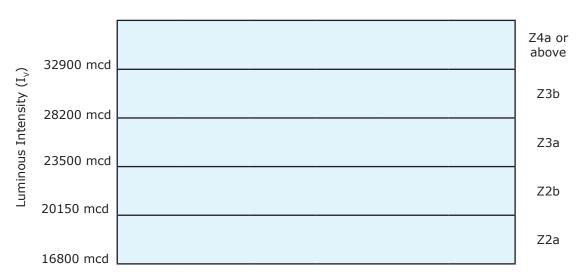


Standard Bins for LC503FWH1-15P-A0 ($I_F = 20 \text{ mA}$)

Lamps are sorted to luminous intensity (I_v) and chromaticity coordinates (x,y) bins shown.

Orders for LC503FWH1-15P-A0 may be filled with any or all bins contained as below.

All luminous intensity (I_{v}) and chromaticity coordinates (x,y) values shown and specified are at I_{F} = 20 mA.



Chromaticity Coordinates (x,y)

Rank			A11				A12				A13			
Chromaticity	х	0.2450	0.2545	0.2633	0.2545	0.2633	0.2720	0.2640	0.2545	0.2545	0.2640	0.2720	0.2633	
Coordinates	У	0.2290	0.2480	0.2410	0.2245	0.2410	0.2340	0.2200	0.2245	0.2480	0.2670	0.2575	0.2410	
Rank		A14			A21			A22						
Chromaticity	х	0.2633	0.2720	0.2800	0.2720	0.2640	0.2735	0.2808	0.2720	0.2720	0.2808	0.2880	0.2800	
Coordinates	У	0.2410	0.2575	0.2480	0.2340	0.2670	0.2860	0.2740	0.2575	0.2575	0.2740	0.2620	0.2480	
Rank		A23			A24			B11						
Chromaticity	х	0.2735	0.2830	0.2895	0.2808	0.2808	0.2895	0.2960	0.2880	0.2830	0.2950	0.2998	0.2895	
Coordinates	У	0.2860	0.3050	0.2905	0.2740	0.2740	0.2905	0.2760	0.2620	0.3050	0.3210	0.3028	0.2905	



Rank		B12			B13				B14				
Chromaticity	х	0.2895	0.2998	0.3045	0.2960	0.2950	0.3070	0.3100	0.300	0.3000	0.3100	0.3130	0.3050
Coordinates	У	0.2905	0.3028	0.2865	0.2760	0.3210	0.3370	0.3150	0.3030	0.3030	0.3150	0.2970	0.2870

Rank		B21			B22				B23				
Chromaticity	х	0.3070	0.3190	0.3200	0.3100	0.3100	0.3200	0.3220	0.3130	0.3190	0.3300	0.3300	0.3200
Coordinates	У	0.3370	0.3490	0.3270	0.3150	0.3150	0.3270	0.3080	0.2970	0.3490	0.3600	0.3390	0.3270

Rank	B24						
Chromaticity	х	0.3200	0.3300	0.3300	0.3220		
Coordinates	У	0.3270	0.3390	0.3180	0.3080		

Forward Voltage (VF)

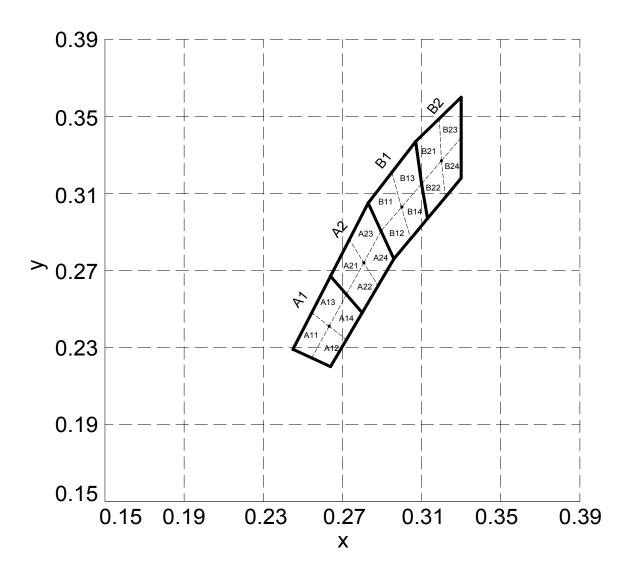
Rank	V7	V8	V9	V10	V11	V12
Voltage	2.8-3.0V	3.0-3.2V	3.2-3.4V	3.4-3.6V	3.6-3.8V	3.8-4.0V

Important Notes:

- 1. All ranks will be included per delivery; rank ratio will be based on the dice distribution.
- 2. Pb content <1000 ppm.
- 3. Tolerance of measurement of luminous intensity is $\pm 15\%$.
- 4. Tolerance of measurement of the color coordinates is ± 0.01 .
- 5. Tolerance of measurement of $V_{\scriptscriptstyle F}$ is ± 0.05 V.
- 6. Packaging methods are available for selection; please refer to the "Cree LED Lamp Packaging Standard" document.
- 7. Please refer to the "Cree LED Lamp Reliability Test Standards" document for reliability test conditions.
- 8. Please refer to the "Cree LED Lamp Soldering & Handling" document for information about how to use this LED product safely.



CIE Chromaticity Diagram





Graphs

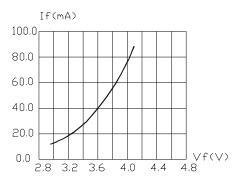


FIG.1 FORWARD CURRENT VS. FORWARD VOLTAGE

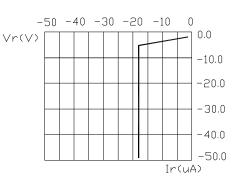


FIG.2 REVERSE CURRENT VS. REVERSE VOLTAGE

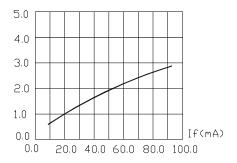


FIG.3 RELATIVE LUMINOUS INTENSITY VS. FORWARD CURRENT

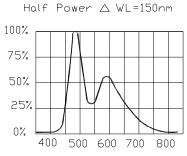


FIG.4 RELATIVE LUMINOUS INTENSITY VS. WAVELENGH.

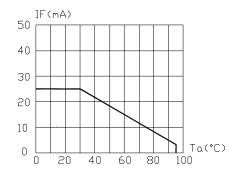
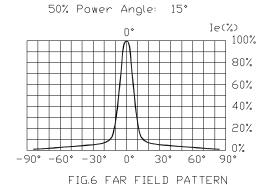


FIG.5 MAXIMUM FORWARD CURRENT VS. AMBIENT TEMPERATURE(Tjmax=105°C)



Cree, Inc. 4600 Silicon Drive Durham, NC 27703 USA Tel: +1.919.313.5300 www.cree.com/ledlamps

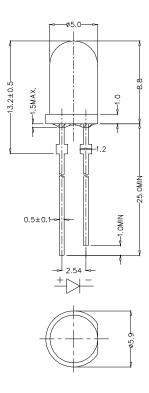


Mechanical Dimensions

All dimensions are in mm. Tolerance is ± 0.25 mm unless otherwise noted.

An epoxy meniscus may extend about 1.5 mm down the leads.

Burr around bottom of epoxy may be 0.5 mm max.



Notes

RoHS Compliance

The levels of environmentally sensitive, persistent biologically toxic (PBT), persistent organic pollutants (POP), or otherwise restricted materials in this product are below the maximum concentration values (also referred to as the threshold limits) permitted for such substances, or are used in an exempted application, in accordance with EU Directive 2002/95/EC on the restriction of the use of certain hazardous substances in electrical and electronic equipment (RoHS), as amended through April 21, 2006.

Vision Advisory Claim

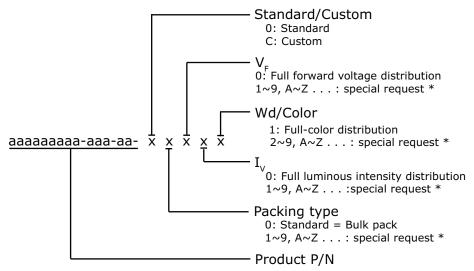
Users should be cautioned not to stare at the light of this LED product. The bright light can damage the eye.



Kit Number System

Cree LED lamps are tested and sorted into performance bins. A bin is specified by ranges of color, forward voltage, and brightness. Sorted LEDs are packaged for shipping in various convenient options. Please refer to the "Cree LED Lamp Packaging Standard" document for more information about shipping and packaging options.

Cree LEDs are sold by order codes in combinations of bins called kits. Order codes are configured in the following manner:



^{*} Contact your Cree sales representative for ordering information.

Standard Available Kits*

Kit Number	Description
LC503FWH1-15P-A0-00001	5mm LED Lamp,FULL RANK. Bulk Pack

^{*} Please contact your Cree representative about the availability of non-standard kits.