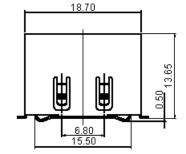
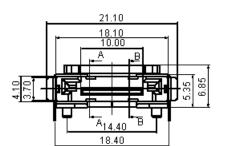


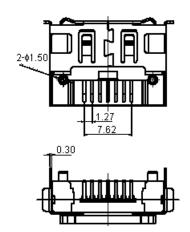
PART NO.

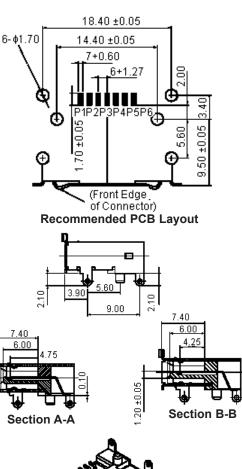
6SAU07MP-320B-2

	REVISIONS							
ECN #	REV	DESCRIPTION	DRAWN	DATE	CHECKD	DATE	APPRVD	DATE
-	Α	RELEASED	Veena	14/4/08	Suresh	14/4/08	G. C	28/4/08









## Specifications:

Material: Housing

Contact

## Shell

Mechanical: Maximum Insertion force Minimum Withdrawal Force

Durability

**Electrical Specification:** 

Maximum Operation voltage Current rating

Maximum Contact resistance

Minimum Insulation resistance Dielectric with standing Voltage **Environmental:** Operation temperature : High temperature thermoplastic.

- : Brass, gold plating over nickelon contacat area. tin plating on solder area.
- : Brass, nickel plated.
- : 4,5Kgf.
- : 1Kgf.
- : 2500 cycles.
- : 100V ac.
- : 1.5A per contact.
- : 45m ohm after physical and environmental testing.
- : 1000m ohm.
- : 500V ac.
- : 25°C to + 85°C.

Dimensions : Millimetres

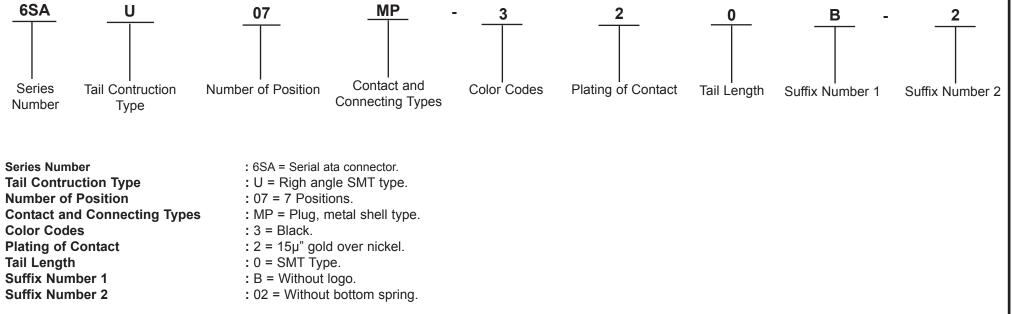
This data sheet and its contents (the "Information") belong to the Premier Farnell Group (the "Group") or are licensed to it. No licence is granted for the use of it other than for	TOLERANCES:	DRAWN BY:	DATE:	DRAWI	NG TITLE:					
information purposes in connection with the products to which it relates. No licence of any intellectual property rights is granted. The Information is subject to change with-	UNLESS OTHERWISE SPECIFIED, DIMENSIONS ARE FOR REFERENCE PURPOSES ONLY.	Veena	14/04/08	E-SATA PLUG - R/A SMT						
out notice and replaces all data sheets previously supplied. The Information supplied is believed to be accurate but the Group assumes no responsibility for its accuracy or completeness, any error in or omission from it or for any use made of it. Users of this		CHECKED BY:	DATE:	SIZE	DWG NO.		ELECTE	RONIC FILE	REV	
data sheet should check for themselves the Information and the suitability of the prod- ucts for their purpose and not make any assumptions based on information included or		Suresh	14/04/08	Δ		M10000862	1428281 DWG		A	
omitted. Liability for loss or damage resulting from any reliance on the Information or use of it (including liability resulting from negligence or where the Group was aware of the possibility of such loss or damage arising) is excluded. This will not operate to limit		APPROVED BY:	DATE:	]			SHEET: 1		L	
or restrict the Group's liability for death or personal injury resulting from its negligence. SPC MULTICOMP is the registered trademark of the Group. © Premier Farnell pic 2008.		G.Cook	28/04/08	SCAL	E: NTS	U.O.M.: mm			F 2	

	PART NO.		REVISIONS								
🐼 multicomp	6SAU07MP-320B-2	ECN #	REV	DESCRIPTION	DRAWN	DATE	CHECKD	DATE	APPRVD	DATE	
		-	Α	RELEASED	Veena	14/4/08	Suresh	14/4/08	G. C	28/4/08	

## Part Number Table

Description	Part Number	
E-SATA PLUG R/A SMT	6SAU07MP-320B-2	

## Part Number Explanation:



http://www.farnell.com

http://www.newark.com

http://www.cpc.co.uk

Ine Group') of are licensed to it. No licence is granted for the use of it other than for formation purposes in connection with the products to which it relates. No licence if any intellectual property rights is granted. The Information is subject to change with-	OLERANCES:	DRAWN BY: Veena	DATE: 14/04/08	DRAWING TITLE:	R/A SMT	MT		
out notice and replaces all data sheets previously supplied. The Information supplied is believed to be accurate but the Group assumes no responsibility for its accuracy or completeness, any error in or omission from it or for any use made of it. Users of this data sheet should check for themselves the Information and the suitability of the prod- ucts for their ourcose and not make any assumptions based on information included or	SPECIFIED, DIMENSIONS ARE	CHECKED BY: Suresh	DATE: 14/04/08	SIZE DWG NO.	V10000862	ELECTRONIC FILE	REV A	
and the second and the second and the second and the second s	OR REFERENCE	APPROVED BY: G.Cook	DATE: 28/04/08	SCALE: NTS	U.O.M.: mm		)F 2	